Self-Learning Material (SLM)





University of Patanjali

M.Sc. in Yoga Science

Open and Distance Learning Program

Prepared By:

Dr. Kirti Maurya Dr. Garima

Maharshi Dayanand Gram/ Delhi- Haridwar National Highway, Bahadrabad Haridwar: 249405 Contact No: 9950882892 Mail: patanjali-odl@uop.edu.in

Semester - III

M.Sc. (YOGA SCIENCE)

COURSE DETAILS-1 SUBJECT NAME- BHAGAVAD GITA, YOG VASHISHT AND SAMKHYA KARIKA SUBJECT CODE-MSY-CT-301

BLOCK 1 FOUNDATIONS OF YOGIC AND INDIAN CONCEPTS OF HEALTH

Learning Objectives

Here are the learning objectives for this block

- To understand health, disease, and stress from both Yogic and traditional Indian perspectives.
- To explore the role of Yoga in preventive health care and stress management.
- To study the philosophical foundations like Triguna, Pancha Mahabhutas, Koshas, Pranas, and Chakras.
- To gain knowledge of purification practices such as Shatkriyas and their relevance to health.
- To learn the ethical and moral foundations of Yoga through Yamas and Niyamas.
- To analyze dietary principles from Hatha Yoga and the Bhagavad Gita for maintaining holistic health.
- To understand the psychosomatic connection through concepts like Adhi-Vyadhi and Kleshas.

Learning Outcomes

Here are the learning outcomes for this block

- Describe health and disease from both Yogic and Indian traditional systems.
- Identify how stress contributes to disease and how Yoga can prevent it.
- Explain core concepts such as Triguna, Koshas, Pranas, and Chakras.
- Demonstrate knowledge of Shatkriyas and their application in health routines.
- Apply Yamas and Niyamas for improving mental and social well-being.
- Formulate a Yogic diet plan based on principles from classical texts.
- Interpret the link between mental afflictions and physical disease using Yogic philosophy

UNIT 1

1. WHO and Indian Systems of Health (Ayurveda, Naturopathy, Siddha)

The World Health Organization (WHO) defines health as a complete state of physical, mental, and social well-being, and not just the absence of disease. This definition highlights a holistic view, similar to traditional Indian systems, which also emphasize balance in all aspects of life. Ayurveda, Naturopathy, and Siddha are ancient Indian health systems based on natural laws and the body's self-healing power. Ayurveda focuses on balancing bodily humors (doshas), Naturopathy uses elements like air, water, and sunlight for healing, and Siddha, rooted in Tamil tradition, combines herbs, minerals, and yogic practices for wellness. These systems are useful for preventive and long-term health, emphasizing diet, lifestyle, and natural remedies. However, their limitations include slower results in emergency conditions and a strong dependency on individualized treatments, which may not suit everyone in a standardized healthcare setting.

2. Yogic View of Health

Yoga describes health as a state of harmony between the body, breath, mind, and spirit. According to Yoga, health is not just physical fitness but a **balanced**, **peaceful state of existence** where the individual lives in alignment with nature and inner consciousness. A healthy person in Yoga is one whose **energy flows freely**, whose mind is calm, and who is emotionally stable. Physical postures, breath control, ethical living, and meditation all contribute to this balanced state.

3. Adhi (Stress) and Vyadhi (Disease)

In yogic philosophy, Adhi refers to mental disturbances or stress, which, if left unresolved, eventually manifest as Vyadhi, or physical illness. This concept shows that many diseases begin in the mind due to negative emotions like fear, anger, or anxiety. When the mind remains agitated for long periods, it disturbs the energy flow (prana), leading to imbalances in the body. These imbalances, over time, develop into diseases. Yoga aims to address **Adhi at the root**, using techniques like meditation, pranayama, and ethical living to bring the mind into balanced state and prevent disease.

4. Yoga Vasishta's Perspective on Health

The **Yoga Vasishta**, a classical yogic scripture, views the **mind as the root cause of suffering and liberation**. According to this text, the world we experience is a projection of the mind, and health or illness is a reflection of mental states. When the mind is clear and free from attachments, the body stays healthy. But when the mind is full of desires, fears, or

negativity, it creates internal conflict, leading to disease. Thus, the Yoga Vasishta emphasizes self-awareness, detachment, and inner peace as the path to real health.

5. Role of Yoga in Preventive Care (Heyam Dukham Anagatam)

The phrase "Heyam Dukham Anagatam" from Patanjali's Yoga Sutras means "future suffering should be avoided." This is a core principle in Yoga that supports preventive care—the idea that we should not wait for illness to appear before taking action. Through regular yoga practice—like proper posture (asana), breath control (pranayama), ethical conduct (yamas and niyamas), and meditation—the body and mind become strong, resilient, and clear. This reduces the chances of falling sick and helps maintain long-term well-being.

6. Causes of Ill-Health: Kleshas and Vyadhi

According to Yogic philosophy, **ill-health arises from deep-rooted causes**, primarily **Kleshas** and **Vyadhi**.

Kleshas are emotional and mental impurities like:

- Avidya (ignorance)
- Asmita (ego)
- Raga (attachment)
- Dvesha (aversion)
- Abhinivesha (fear of death)

These create inner turmoil, which blocks the natural flow of energy and results in both mental and physical disorders. **Vyadhi**, or disease, occurs when the body's equilibrium is disturbed due to these mental imbalances, poor lifestyle, or environmental factors. Yoga help to remove these root causes by promoting clarity, balance, and conscious living.

- ➤ How does the WHO definition of health compare with Yogic and Indian traditional systems?
- ➤ What is the significance of the Adhi–Vyadhi concept in Yoga?
- ➤ What are the limitations of Ayurveda, Naturopathy, and Siddha?
- Explain the meaning of "Heyam Dukham Anagatam."

1. Triguna – The Three Fundamental Qualities of Nature

The concept of **Triguna** is central to Yogic and Sankhya philosophy. It refers to the three inherent qualities that exist in all of nature and influence our thoughts, behavior, and overall health:

- **Sattva** represents purity, balance, harmony, and clarity. A sattvic person is calm, wise, and compassionate.
- Rajas signifies energy, activity, passion, and restlessness. It can lead to ambition but also to agitation and stress if unbalanced.
- **Tamas** stands for inertia, darkness, ignorance, and laziness. Excess tamas can lead to confusion, depression, or stagnation.

These three qualities are always present in varying proportions. Yoga practices such as meditation, ethical living, proper diet, and breathwork are designed to reduce tamas and rajas while cultivating sattva, which leads to mental peace and spiritual growth.

2. Pancha Mahabhutas – The Five Great Elements

The **Pancha Mahabhutas** are the five elements believed to compose all matter, including the human body. They are:

- Earth (Prithvi): stability, strength, and structure (bones, muscles)
- Water (Apas): fluidity and connection (blood, lymph, mucus)
- **Fire** (**Tejas**): transformation and energy (digestion, metabolism)
- Air (Vayu): movement and flow (respiration, circulation)
- Ether (Akasha): space and subtlety (mind, sound vibration)

A balanced relationship among these elements maintains physical and mental health. Imbalance in any one element can lead to disorders. Yoga, through asanas, pranayama, and dietary awareness, seeks to bring these elements into harmonious alignment.

3. Koshas – The Five Layers of Human Existence

The **Kosha system** offers a layered view of human life, describing five concentric levels of our being, from the gross physical to the subtle spiritual:

- 1. Annamaya Kosha: the physical body, sustained by food.
- **2. Pranamaya Kosha:** the energy body, which controls life force through breath and vital functions.

- **3. Manomaya Kosha:** the mental-emotional body, home of thoughts, emotions, and the sensory mind.
- **4. Vijnanamaya Kosha:** the intellectual body, responsible for discrimination, wisdom, and deeper understanding.
- **5. Anandamaya Kosha:** the bliss body, the innermost layer, where one experiences pure joy and spiritual connection.

Yoga practices are aimed at purifying and balancing all these layers to reach the innermost self, leading to true well-being and enlightenment.

6. Pranas, Nadis, and Chakras – The Subtle Energy System

In Yogic anatomy, **Prana** is the life-force energy that animates all functions of the body and mind. It flows through a vast network of subtle channels called **Nadis**—there are said to be 72,000 of them. The three most important nadis are:

- Ida Nadi: cool, calming, feminine energy; governs the left side
- **Pingala Nadi:** warm, stimulating, masculine energy; governs the right side
- Sushumna Nadi: the central channel through which spiritual energy (Kundalini) ascends

Chakras are spinning energy centers aligned along the spine, each governing specific physical, emotional, and spiritual functions. The seven major chakras include:

- 1. **Muladhara** (**Root**) stability, survival
- 2. **Svadhisthana** (Sacral) emotions, creativity
- 3. **Manipura (Solar Plexus)** power, will
- 4. **Anahata** (**Heart**) love, compassion
- 5. **Vishuddhi** (**Throat**) communication, truth
- 6. **Ajna** (**Third Eye**) intuition, insight
- 7. **Sahasrara** (**Crown**) spiritual connection

Balanced prana and chakra activity are essential for vitality and holistic health. Yoga techniques like pranayama, bandhas, mudras, and meditation are used to awaken and harmonize these energies.

8. Shuddhi Practices – Yogic Purification Techniques

Shuddhi means "purification" and it is considered as essential in Yoga to prepare the body and mind for higher spiritual practices. These purificatory practices are divided into different categories:

a. Karma Shuddhi – Yamas and Niyamas (Ethical Foundations)

These are moral and ethical disciplines that purify thoughts and actions:

- Yamas (Restraints): non-violence, truthfulness, non-stealing, moderation, non-possessiveness
- Niyamas (Observances): cleanliness, contentment, discipline, self-study, and surrender to the divine

Practicing these helps reduce mental disturbances and supports emotional resilience.

b. Ghata Shuddhi – Shatkarmas (Body Cleansing Techniques)

These six cleansing techniques remove toxins and blockages from the body:

 Neti (nasal cleansing), Dhauti (digestive tract cleansing), Basti (colon), Nauli (abdominal massage), Trataka (gazing), and Kapalabhati (frontal brain cleansing)

These are especially emphasized in **Hatha Yoga** to ensure a strong and purified body.

c. Snayu Shuddhi – Asanas (Postures)

Asanas cleanse and strengthen the **muscles, joints, and nervous system**, improving flexibility, posture, and circulation. They also prepare the body for sitting in meditation and for deeper energy practices.

d. Prana Shuddhi – Pranayama (Breath Regulation)

Pranayama purifies and expands the flow of prana. Techniques like **Nadi Shodhana**, **Bhastrika**, **and Ujjayi** help to calm the mind, balance energy, and clear the nadis. Breath mastery leads to emotional control and vitality.

e. Indriya-Mano, Buddhi-Chitta Shuddhi – Dharana, Dhyana, Samadhi

These advanced mental practices purify the senses (Indriyas), mind (Manas), intellect (Buddhi), and consciousness (Chitta):

- **Dharana** (concentration): focusing the mind on a single point.
- **Dhyana** (meditation): sustained, uninterrupted awareness.
- Samadhi (absorption): merging with the object of meditation or the universal consciousness.

- Describe the three Gunas and their impact on health and behavior.
- ➤ How do the five elements (Pancha Mahabhutas) relate to human health?
- ➤ What are the five Koshas, and how do they affect well-being?
- ➤ What is Prana, and how does it flow through Nadis and Chakras

Yogic Practices for Holistic Health and Well-Being

1. Diet According to Hatha Yoga and the Bhagavad Gita

Both **Hatha Yoga** texts and the **Bhagavad Gita** emphasize the importance of a balanced, clean, and nourishing diet for physical and spiritual growth.

- Hatha Yoga Pradipika recommends a diet that is light, sattvic (pure), and easily
 digestible. It discourages overly spicy, sour, stale, or processed food, as these disturb
 the mind and energy system.
- The **Bhagavad Gita** (**Chapter 17**) categorizes food into three types:
 - o **Sattvic:** pure, fresh, and nourishing—promotes clarity and vitality.
 - o **Rajasic:** overly spicy, bitter, or stimulating—leads to restlessness.
 - Tamasic: stale, impure, or leftover—creates dullness and confusion.

A **Sattvic diet** is recommended for maintaining a calm mind, healthy body, and spiritual progress. It supports yogic practices like meditation and helps control the senses.

2. Shatkriyas – Yogic Cleansing Techniques

Shatkriyas or **Shatkarmas** are six powerful **cleansing practices** described in Hatha Yoga for detoxifying and preparing the body for higher spiritual disciplines. They are:

- 1. **Dhauti** cleansing the stomach and digestive tract
- 2. **Basti** yogic enema (colon cleansing)
- 3. **Neti** nasal cleansing (with water or thread)
- 4. Nauli abdominal massage and churning
- 5. **Trataka** gazing steadily at a point or flame to purify the eyes and mind
- 6. **Kapalabhati** forceful exhalation to cleanse the lungs and energize the brain

These practices **remove toxins, improve digestion, and enhance energy flow**, making the body fit for deeper yogic work.

3. Tatva Shuddhi – Elemental Purification

Tatva Shuddhi is a **Tantric and Yogic process** of purifying the five great elements (Pancha Mahabhutas) within the body—Earth, Water, Fire, Air, and Ether.

Through **visualization**, **breath control**, **and mantra**, this practice helps the practitioner:

• Realign with the natural energies of the universe

- Cleanse the subtle body
- Deepen concentration and inner awareness

This practice enhances the effect of pranayama, meditation, and other yogic disciplines by **removing elemental imbalances** and awakening deeper levels of consciousness.

4. Asana and Pranayama for Holistic Health

a. Asana – Postures

Asanas are not just physical exercises—they are tools to harmonize the body and the mind.

A steady and comfortable posture is the foundation of yogic discipline. Regular practice:

- Improves posture, flexibility, and strength
- Enhances blood flow and internal organ function
- Prepares the body for meditation by calming the nervous system

b. Pranayama – Breath Control

Pranayama involves **systematic control of breath**, which directly affects the mind and life energy (prana). Techniques like **Nadi Shodhana**, **Bhramari**, **Kapalabhati**, and **Anuloma Viloma**:

- Purify energy channels (nadis)
- Reduce anxiety and stress
- Increase mental focus and vitality

Together, Asana and Pranayama support physical, mental, emotional, and energetic balance, forming the foundation of holistic health in Yoga.

5. Mental Health and Hygiene Through Yoga

Mental health in yoga is not just the absence of disorders but the **presence of clarity, peace,** and self-awareness. Yoga encourages mental hygiene through:

- Regular meditation and breath awareness
- Self-reflection (svadhyaya)
- Detachment from harmful emotions
- Cultivation of compassion and equanimity

Yoga improves emotional resilience, concentration, and coping abilities, making it an effective tool for managing stress, anxiety, and depression.

6. Social Adaptation Through Yamas and Niyamas

The Yamas (social ethics) and Niyamas (personal disciplines) promote harmony within the individual and in society. They guide behavior, reduce conflict, and foster positive relationships:

Yamas (External disciplines):

- Ahimsa (non-violence)
- **Satya** (truthfulness)
- **Asteya** (non-stealing)
- **Brahmacharya** (moderation)
- Aparigraha (non-possessiveness)

Niyamas (Internal observances):

- Shaucha (cleanliness)
- Santosha (contentment)
- **Tapas** (self-discipline)
- **Svadhyaya** (self-study)
- **Ishwarapranidhana** (surrender to the divine)

Practicing these helps cultivate self-discipline, emotional maturity, and social awareness, creating a more balanced, ethical, and peaceful life.

- ➤ What type of diet is recommended in Hatha Yoga and the Bhagavad Gita? Why?
- List the six Shatkriyas and explain their purpose in yogic practice.
- ➤ What is Tatva Shuddhi, and how does it contribute to subtle body purification?
- ➤ How do Asanas and Pranayama contribute to holistic health?

BLOCK-2 EVIDENCE-BASED AND PHILOSOPHICAL FOUNDATIONS OF YOGA

Learning Objectives

Here are the learning objectives for this block

- To introduce learners to the classical philosophical systems that form the foundation of Yoga.
- To explore the connection between Sankhya philosophy and the practical aspects of Patanjali's Yoga.
- To understand the eightfold path (Ashtanga Yoga) and its application for personal transformation.
- To explain the concept of Moksha (liberation) as envisioned in Yogic philosophy.
- To highlight the psychological relevance of Yamas and Niyamas in daily life.
- To examine scientific research that validates the physical, mental, and emotional benefits of Yoga.
- To bridge traditional yogic wisdom with contemporary evidence-based practices for holistic well-being.

Learning Outcomes

Here are the learning Outcomes for this block

- Learners will be able to describe the six Indian philosophical systems and the place of Yoga among them.
- Students will understand the theoretical basis of Yoga from Sankhya and how it influences practice.
- They will gain insight into the eight limbs of Yoga and their transformative potential.
- Learners will comprehend the Yogic idea of liberation and how it differs from other Indian traditions.
- Students will recognize the importance of ethical living (Yamas and Niyamas) for mental and social balance.
- They will be able to relate modern scientific findings to traditional Yogic practices.

Evidence of Yoga Benefits Across Body Systems

- 1. Yoga's Influence on Different Body Systems (Scientific and Traditional Views)
- **Nervous System:** Yoga enhances parasympathetic (relaxation) response, improves concentration, reduces anxiety, and balances emotions.
- Respiratory System: Pranayama increases lung capacity, strengthens respiratory muscles, and improves oxygen efficiency.
- Cardiovascular System: Yoga reduces blood pressure, improves heart rate variability, and supports overall heart health.
- **Digestive System:** Asanas and kriyas stimulate digestion, regulate metabolism, and relieve gastrointestinal issues.
- **Endocrine System:** Regular practice balances hormone secretion, reduces stress hormones like cortisol, and improves reproductive health.
- **Musculoskeletal System:** Asanas improve flexibility, posture, joint mobility, and reduce chronic pain or stiffness.
- **Immune System:** Meditation and breath control help regulate immune responses, reduce inflammation, and promote resilience.

These benefits are now well-documented in modern studies, clinical trials, and therapeutic programs.

2. Positive Health Through Asana

Asanas (physical postures) form the base of physical wellness in Yoga. They:

- Strengthen and tone muscles
- Improve joint mobility
- Enhance posture and spinal alignment
- Support lymphatic circulation and internal organ function
- Calm the nervous system and reduce fatigue

Asanas are not just exercises but **mind-body tools** that create **balance**, **stability**, **and energy flow**, which are essential for long-term health.

3. Positive Health Through Kriyas

Kriyas are cleansing techniques designed to **detoxify the body and mind**. Techniques like **Kapalabhati, Trataka, Neti**, and **Nauli** remove physical and energetic blockages, promoting:

• Better digestion and elimination

- Clear sinuses and improved breathing
- Mental clarity and reduced brain fog
- Enhanced pranic (life-force) flow

By purifying the body systems, kriyas create an **internal environment conducive to healing** and higher yogic practices.

4. Positive Health Through Mudras

Mudras are subtle hand or body gestures that influence the flow of energy (prana) within the body. They are used in meditation and pranayama to:

- Stimulate specific organs or glands
- Enhance concentration and focus
- Redirect energy within the body
- Support emotional and mental balance

Mudras work through the **neuromuscular and energetic pathways**, offering a non-invasive way to improve subtle body health.

5. Positive Health Through Bandhas

Bandhas are energy locks or muscular contractions that help control the movement of **prana** within the body's internal channels. The three main bandhas are:

- Mula Bandha (root lock)
- Uddiyana Bandha (abdominal lock)
- Jalandhara Bandha (throat lock)

Benefits of Bandhas

- Improve core strength and organ tone
- Massage internal glands
- Assist in energy redirection during pranayama
- Help awaken latent energy (Kundalini)

Bandhas are essential for advanced pranayama and deep meditative absorption, enhancing inner vitality.

6. Positive Health Through Pranayama

Pranayama, or the regulation of breath, is both a physical and energetic practice. Scientific evidence shows it:

- Increases oxygenation and lung function
- Balances the autonomic nervous system
- Reduces anxiety, stress, and depression

• Enhances energy, focus, and clarity

Different techniques (like **Anulom Vilom, Bhramari, Ujjayi**) have specific health effects, from calming the mind to improving sleep and blood pressure regulation.

7. Positive Health Through Meditation

Meditation is a key practice for mental, emotional, and spiritual well-being. Proven benefits include:

- Reduction in stress, anxiety, and emotional reactivity
- Improved memory, cognitive function, and attention
- Lower blood pressure and improved heart health
- Greater emotional resilience and self-awareness

Regular meditation **rewires the brain for calmness**, enhances mindfulness, and leads to a deeper connection with the self.

- ➤ How does yoga positively affect the nervous and cardiovascular systems?
- ➤ What are the benefits of Asanas beyond physical fitness?
- Explain the role of Kriyas in body detoxification.
- How do Mudras influence internal energy flow?

Introduction of Sankhya Philosophy & Karika, Meaning, history, Karika overview, annotations

1. Meaning and Essence of Sankhya Philosophy

The word **Sankhya** originates from the Sanskrit root "Sankhya", meaning **number or enumeration**. It refers to a **systematic enumeration and analysis of the principles** (**Tattvas**) that make up the universe and human existence.

Sankhya is a **dualistic philosophy** that distinguishes between two eternal realities:

- **Purusha** Pure consciousness or the eternal Self (non-changing, observer)
- **Prakriti** Nature or matter (dynamic, changing, the source of all creation)

The aim of Sankhya is to help individuals **realize their true identity as Purusha**, free from the entanglements of material existence. It provides a rational and metaphysical framework that **underpins Yogic philosophy**.

2. Historical Background of Sankhya Philosophy

Sankhya is one of the **oldest schools of Indian philosophy**, with roots in the **Vedas and Upanishads**. It was later systematized by the sage **Kapila**, who is traditionally regarded as its founder.

While ancient references to Sankhya appear in texts like the **Bhagavad Gita** and **Mahabharata**, the philosophy was fully elaborated in the text called the **Sankhya Karika**, attributed to **Ishvara Krishna** (circa 4th–5th century CE). This text became the authoritative source for classical Sankhya doctrine.

Sankhya has deeply influenced **Yoga**, **Ayurveda**, and **Vedanta**, forming a bridge between metaphysical thought and practical spiritual paths.

3. Overview of Sankhya Karika

The **Sankhya Karika** is a concise philosophical text written in **verses** (**karikas**) that explain the key concepts of Sankhya. It presents:

- A detailed breakdown of **25 Tattvas** (elements of existence)
- The interaction between Purusha and Prakriti
- The **evolution of the universe** from subtle to gross elements
- The **three Gunas** (Sattva, Rajas, Tamas) as the driving forces of nature
- The **cause of suffering** as ignorance of one's true nature

• The **path to liberation** through discriminative knowledge (*Viveka*)

This text lays the **philosophical foundation** upon which Patanjali's Yoga system builds its methods for achieving inner freedom.

4. Annotations and Interpretations

The **Sankhya Karika** has inspired numerous **commentaries** over centuries, both in Sanskrit and other languages. These annotations help explain the deep metaphysical and psychological insights in a more practical and relatable way.

Key themes often discussed in annotations include:

- The nature of consciousness and how it differs from the mind
- The concept of **bondage and liberation**
- How Prakriti functions automatically, without intelligence, for the benefit of Purusha
- The importance of self-inquiry and discernment

These interpretations have helped connect **ancient wisdom with modern psychology**, making Sankhya more relevant to contemporary seekers and scholars.

- ➤ What are the core principles that define Sankhya philosophy?
- ➤ Who is credited with composing the Sankhya Karika, and why is it significant?
- Explain the relationship between Purusha and Prakriti in Sankhya.
- ➤ How does the Sankhya Karika influence the practice and philosophy of Yoga?

Sankhya Karika Principles, Types of Dukha & remedies, Vyakta, Avyakta, Jna; 25 elements & their variations.

1. Core Principles of Sankhya Karika

The Sankhya Karika outlines a systematic and logical model of creation based on two eternal realities—Purusha (consciousness) and Prakriti (nature). The philosophy aims to help individuals attain liberation (Kaivalya) by understanding how material evolution (Vikriti) arises and traps the soul in suffering. Through discrimination (*Viveka*), one can separate the Self (Purusha) from the ever-changing nature (Prakriti), leading to freedom.

Key Points:

- Dualistic: Two independent principles (Purusha & Prakriti)
- Goal: Freedom through self-awareness and discernment
- Emphasis on analysis and enumeration (25 tattvas)

2. Types of Dukha (Suffering) & Remedies

According to Sankhya, human life is marked by three kinds of suffering (Trividha Dukha):

- Adhyatmika Dukha Suffering from the body and mind (illness, emotions)
- Adhibhautika Dukha Suffering from external beings (animals, people)
- Adhidaivika Dukha Suffering caused by natural or cosmic forces (weather, fate)

The remedy lies in gaining correct knowledge (Jnana) and practicing discrimination (Viveka) to realize that the Self is distinct from suffering, which belongs to the material world.

Key Points:

- Three types of suffering: internal, external, environmental
- Ignorance of one's true nature causes suffering
- Knowledge (Jnana) is the path to freedom

3. **Vyakta, Avyakta, and Jna** (Manifest, Unmanifest, and Knower)

Sankhya describes the universe in terms of three basic realities:

- **Vyakta** (**Manifest**): All that is perceptible and has evolved—body, mind, senses, and objects.
- **Avyakta** (**Unmanifest**): Prakriti in its subtle, undisturbed state—causal and potential source of creation.
- **Jna** (**Knower**): The **Purusha**—pure consciousness, observer, non-doer, and witness of all experiences.

The interaction of Avyakta (cause) with Purusha (observer) leads to the Vyakta (effect)—the manifested world.

Key Points:

- Vyakta: visible universe
- Avyakta: root material cause (Prakriti)
- Jna: consciousness (Purusha)

4. The 25 Tattvas (Principles of Existence) and Their Variations

Sankhya philosophy explains all of existence through **25 Tattvas** (**elements**) that evolve from **Prakriti**, under the influence of **Purusha**. These are:

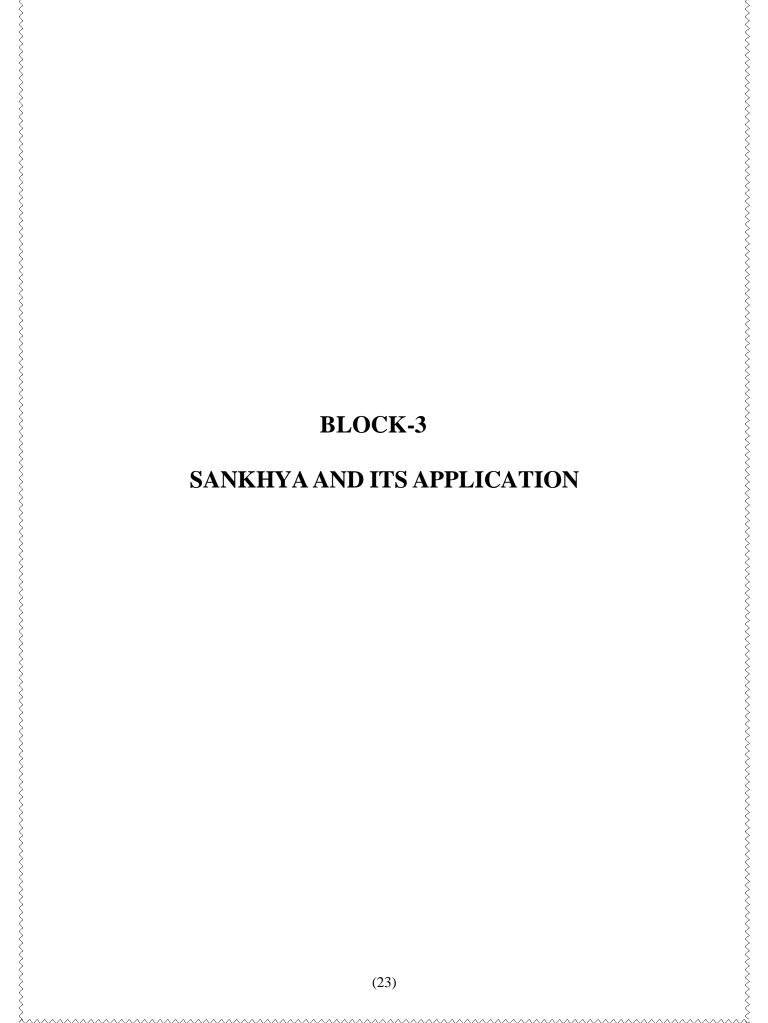
- 1. **Purusha** Consciousness
- 2. **Prakriti** Primordial nature
- 3. Mahat (Intellect), Ahamkara (Ego), Manas (Mind), 5 Jñanendriyas (Senses of knowledge), 5 Karmendriyas (Organs of action), 5 Tanmatras (Subtle elements sound, touch, form, taste, smell), 5 Mahabhutas (Gross elements ether, air, fire, water, earth)
- 4. Buddhi (Intellect)
- 5. Ahamkara (Ego)
- 6. Manas (Mind)

This hierarchy shows how the **non-material** (**Purusha**) interacts with the **material** (**Prakriti**) to produce mind, senses, and physical matter. Each stage represents a **more** tangible or individualized form of creation.

Key Points:

- 25 tattvas = map of inner and outer existence
- First two are eternal (Purusha and Prakriti)
- Rest evolve into body, senses, mind, and elements

- ➤ What are the core metaphysical concepts in Sankhya Karika?
- ➤ Describe the three types of Dukha and how Sankhya proposes their remedy.
- Differentiate between Vyakta, Avyakta, and Jna.
- List the 25 tattvas and explain their role in the creation process.



Learning Objectives

Here are the learning objectives for this block

- To explore the key doctrine of Satkaryavada and understand its role in explaining creation.
- To examine the means of valid knowledge (Pramanas) recognized in Sankhya for spiritual understanding.
- To classify different types of Purusha and analyze their relationship with Prakriti.
- To understand the significance of Gunas and their impact on mental, emotional, and physical states.
- To study the 13 instruments (Trayodashkaran) and their role in perception and action.
- To understand the evolution of the body and mind through the concepts of Sarga, Bhutsarga, and Pratyayasarga.
- To explore the idea of bondage(Bandhan) and different forms of liberation (Mukti) in Sankhya philosophy.

Learning Outcomes

Here are the learning outcomes for this block

- Learners will be able to explain the logic of causation through the lens of Satkaryavada.
- Students will understand and apply the three valid Pramanas used in Sankhya to gain authentic knowledge.
- Learners will be able to describe the dualistic nature of Purusha and Prakriti and how their interaction leads to creation.
- Students will grasp the nature and function of Gunas and how they influence personality and behavior.
- Learners will identify the components of Trayodashkaran and describe their individual roles in cognition.
- They will be able to differentiate between Sthula (gross), Sukshma (subtle), and Linga (causal) bodies.

Satkaryavada, Pramana, Purusha types, Prakriti-Purusha relation, Gunas

1. Satkaryavada (Theory of Cause and Effect)

Satkaryavada is the Sankhya doctrine that suggests the effect already exists in its cause in anmanifested form. It opposes the idea of something coming into existence from nothing (asatkaryavad). According to this principle, creation is not new but a transformation of existing potential- like a sprout is already contained within the seed. This theory supports the view that Prakriti contains all the elements of the universe in a dormant state, and with the presence of Purusha, they become manifest. Thus, change is simply an expression of something already present.

2. Pramana (Sources of Valid Knowledge)

Sankhya accepts three primary means of obtaining true knowledge, known as Pramanas. These are: Pratyaksha (direct perception), Anumana (inference), and Shabda (authoritative **testimony**). These tools enable a seeker to understand the distinction between the eternal self (Purusha) and the temporary nature of matter (Prakriti). Sankhya places great importance on logical and experiential learning as the path to liberation through discrimination (Viveka).

3. Types of Purusha (Conscious Entities)

In Sankhya, Purusha refers to pure, unchanging consciousness—the true Self. Though Purusha is of one kind in essence, it is considered to be plural in number, meaning each individual being has a distinct consciousness. These multiple Purushas are inactive observers, untouched by physical or mental actions. This multiplicity explains individual experiences, diversity of karma, and personal liberation. Despite the variety, all Purushas are fundamentally the same in nature free, eternal, and blissful.

4. Prakriti-Purusha Relation

The relationship between Prakriti (primordial matter) and Purusha (consciousness) is central to Sankhya. Prakriti is dynamic and active, while Purusha is static and passive. Creation begins when Purusha merely comes into proximity with Prakriti, causing an imbalance among the Gunas (qualities of nature), leading to manifestation. However, Purusha remains a non-participating witness. The bondage of the soul is due to ignorance of this distinction. True liberation happens when Purusha realizes it was never the doer, only the observer.

5. Gunas (Qualities of Nature)

The three Gunas—Sattva (balance), Rajas (activity), and Tamas (inertia)—are the fundamental components of Prakriti. They exist in every aspect of creation and determine

the behavior, thoughts, and temperament of living beings. All material phenomena are outcomes of their interplay. Sattva is linked with clarity and harmony, Rajas with passion and motion, and Tamas with darkness and ignorance. The spiritual path in Sankhya encourages cultivating Sattva, as it leads to higher awareness and detachment, essential for liberation.

- ➤ What is Satkaryavada, and how does it explain the process of creation according to Sankhya philosophy?
- ➤ List and briefly explain the three Pramanas accepted in Sankhya as valid means of knowledge.
- ➤ How does Sankhya define Purusha, and what is meant by the plurality of Purushas?
- ➤ What are the three Gunas, and how do they influence human behavior and the natural world?

Trayodashkaran, Buddhi, Ahankar, Mana, Indriyas & their functions, Eight Dharmas of Buddhi

Trayodashkaran (Thirteen Instruments of Cognition and Action)

In Sankhya philosophy, **Trayodashkaran** refers to the **13 instruments** that serve as the faculties for perception, cognition, and action. These include:

- 1. Buddhi (Intellect)
- 2. Ahamkara (Ego)
- 3. Manas (Mind)
- 4. Five Jñanendriyas (Sense organs) Eyes, ears, nose, tongue, and skin.
- 5. **Five Karmendriyas (Motor organs)** Hands, feet, speech, and reproductive and excretoryorgans.

These faculties collaborate to process external and internal stimuli, enabling the individual to interact with and respond to the world

Buddhi (Intellect)

Buddhi is the **discriminative faculty** that enables an individual to make decisions, discern truth from falsehood, and take actions based on reasoning. It is directly linked to **Sattva**, the Guna of clarity and purity. As the highest function of the mind, Buddhi is responsible for **knowledge, wisdom, and intellect**. It directs the mind and senses toward higher goals and helps in the discernment of reality.

Ahamkara (Ego)

Ahamkara is the **sense of individuality or "I"**. It is the aspect of consciousness that creates the feeling of separateness, ownership, and identity. Through Ahamkara, an individual develops a personal sense of self and interacts with the world through personal desires, attachments, and ego-based actions. The ego functions as a filter for **perceptions and experiences**, creating a dualistic view of reality, which leads to attachment and suffering.

Mana (Mind)

Manas is the mind or mental faculty that receives information from the senses and transmits it to Buddhi for analysis. It acts as the central processing unit of all sensory experiences. Manas is responsible for emotions, thoughts, and memory. It gathers information, sorts it out, and presents it to Buddhi for processing. The mind, thus, plays a key role in mental clarity or confusion, depending on the influence of the Gunas.

Indriyas (Senses and Organs of Action)

The **Indrivas** are the **organs of perception** (Jñanendrivas) and **organs of action** (Karmendrivas), which allow an individual to interact with the external world. There are **five Jñanendrivas**:

- 1. Eyes (for vision)
- 2. Ears (for hearing)
- 3. Nose (for smell)
- 4. Tongue (for taste)
- 5. Skin (for touch)

These are paired with the **five Karmendriyas**, which are responsible for action:

- 1. Hands (for movement)
- 2. Feet (for mobility)
- 3. Speech (for communication)
- 4. Anus (for excretion)
- 5. Genitals (for reproduction)

These faculties work together to perceive the external world and facilitate physical actions.

Eight Dharmas of Buddhi

Buddhi has eight **Dharmas**, or qualities, that influence how an individual perceives and reacts to the world. These are:

- 1. Dharma (Righteousness)
- 2. Adharma (Unrighteousness)
- 3. Jnana (Knowledge)
- 4. Ajnana (Ignorance)
- 5. Vairagya (Detachment)
- 6. Raga (Attachment)
- 7. Sukha (Pleasure)
- 8. **Dukha (Suffering)**

These qualities reflect the various states of Buddhi that can guide an individual towards **spiritual growth** or **spiritual bondage**. When the mind is aligned with **Sattva**, it leads to righteousness and wisdom, whereas **Rajas** and **Tamas** lead to attachment, ignorance, and suffering.

Self-Assessment Questions:

➤ What is Trayodashkaran, and how do these instruments aid in perception and action?

- > Describe the role of Buddhi and its relationship to the other faculties like Manas and Ahamkara.
- ➤ How does Ahamkara create a sense of individuality and attachment?
- > Explain the Eight Dharmas of Buddhi and their impact on mental and spiritual development.

Sarga, Shareer & Mukti, Bhutsarga & Pratyayasarga, Linga, Sukshma, Sthula Shareer, Bandhana & types of Mukti

1. Sarga (Cosmic Evolution or Creation)

In Sankhya philosophy, **Sarga** refers to the systematic evolution of the universe. It begins when the balance of the three Gunas in **Prakriti is** disturbed by the presence of **Purusha** (**consciousness**). This triggers the manifestation of the 25 elements (**Tattvas**), starting from Mahat (intellect) to the gross physical elements. Creation in Sankhya is **not random but orderly**, and every level of being is a transformation of the previous one. This evolution explains how the cosmos and individual existence emerge from subtle, unmanifested matter.

2. Shareer (Body) and Mukti (Liberation)

Shareer refers to the body—the vehicle through which the soul (Purusha) experiences life. Sankhya identifies different levels of the body, each reflecting different aspects of existence. The ultimate goal is Mukti, or liberation, where the Purusha realizes it is separate from Prakriti, untouched by pain, action, or the cycles of life and death. Liberation is achieved through discrimination and knowledge, leading to detachment from the physical body and material world.

3. Bhutsarga and Pratyayasarga (Types of Creation)

Sankhya divides creation into two categories:

- **Bhutsarga**: The creation of the **gross physical elements**—earth, water, fire, air, and ether. These form the material world and the body.
- **Pratyayasarga**: The evolution of the **mental and subtle aspects**, including emotions, thoughts, ego, and subtle impressions. Both forms work together to create the total experience of reality—one tangible, the other internal and psychological.
- **4.** Linga, Sukshma & Sthula Shareer (Subtle, Causal & Gross Bodies)

Sankhya defines three layers of the body:

- **Sthula Shareer (Gross Body**): The physical, visible body made of the five elements. It is perishable and changes over time.
- Sukshma Shareer (Subtle Body): Comprises mind, intellect, ego, and the sensory/motor organs. It carries karmic impressions and continues beyond one lifetime.

• Linga Shareer (Causal Body): Also known as the "symbolic body," it is the core subtle imprint that connects lifetimes. It holds the essence of individual identity and karma, and persists until liberation.

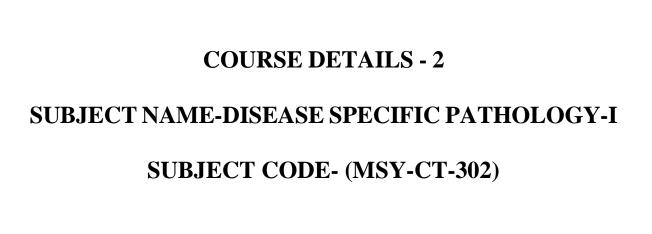
These bodies interact to provide a full experience of life, from the physical to the deeply spiritual.

5. Bandhan (Bondage) and Types of Mukti (Liberation)

Bandhan, or bondage, occurs when the Purusha **identifies with the body, mind, and senses**, forgetting its true nature as a detached observer. This leads to suffering, attachment, and repeated births. Sankhya offers **two types of Mukti**:

- **Jivanmukti**: Liberation **while still alive**, where one remains in the body but is unaffected by it.

- ➤ What does Sarga mean in Sankhya, and how does it explain the process of creation?
- ➤ Differentiate between Bhutsarga and Pratyayasarga in the context of evolution.
- Describe the three bodies: Sthula, Sukshma, and Linga Shareer.
- ➤ What is Bandhan in Sankhya philosophy, and how are Jivanmukti and Videhamukti defined?



BLOCK- 1 OVERVIEW OF PATHOLOGY

Learning objectives:

Here are the learning objectives for this block:

- To explain the physiological process and stages involved in wound healing.
- To understand the role of inflammation in tissue repair and its regulation.
- To identify how infections impair wound healing and influence clinical outcomes.
- To describe the cellular and molecular mechanisms of infiltration during wound healing.
- To distinguish between regeneration and repair in tissue healing.
- To appreciate the clinical relevance of wound healing in pathological and surgical contexts.
- To evaluate the factors that promote or hinder effective wound healing.
- To explore clinical interventions aimed at enhancing healing and preventing chronic wounds or infections.

Learning Outcomes:

Here are the learning outcomes for this block:

- Describe the four phases of wound healing and their biological significance.
- Analyze the role of immune cells and chemical mediators in the inflammatory response.
- Identify common pathogens that cause wound infections and explain their impact on healing.
- Discuss the process of cellular infiltration and its contribution to tissue repair.
- Differentiate between tissue regeneration and scar formation with examples.
- Apply knowledge of wound healing mechanisms in clinical scenarios such as postsurgical recovery or chronic wounds.
- Evaluate intrinsic and extrinsic factors affecting the rate and quality of wound healing.
- Suggest appropriate therapeutic strategies for managing complicated or infected wounds.

UNIT 1

The Significance of Pathology Research; Terminology Definitions

Introduction to Pathology

Pathology is the branch of medical science that deals with the study of diseases. It involves the investigation of the causes, mechanisms, structural alterations, and functional consequences of various diseases in the human body. The word "pathology" is derived from the Greek words *pathos* (meaning suffering or disease) and *logos* (meaning study or discourse). Thus, pathology literally means the study of disease.

In clinical medicine, pathology plays a pivotal role in understanding how diseases develop, how they affect different organs and tissues, and how they can be diagnosed, treated, and prevented. As a dynamic and evolving field, pathology integrates knowledge from anatomy, physiology, biochemistry, genetics, immunology, and molecular biology, making it foundational for medical research and healthcare delivery.

Significance of Pathology Research

Pathology research contributes significantly to medical science and public health. Its importance spans several areas:

1. Understanding the Origin and Progression of Disease

One of the primary aims of pathology research is to determine the aetiology (cause) and pathogenesis (developmental process) of diseases. Whether the disease is infectious, autoimmune, genetic, degenerative, neoplastic (cancer-related), or metabolic, pathology provides a systematic approach to understand its initiation and evolution. This foundational understanding helps researchers identify critical points where intervention may be most effective.

2. Improving Diagnostic Tools and Techniques

Pathology research has led to the development of advanced diagnostic modalities. Traditional techniques such as gross and microscopic examination have been supplemented with sophisticated technologies including:

- Immunohistochemistry (IHC) used to identify specific cellular markers.
- Cytogenetics to detect chromosomal abnormalities.
- Molecular diagnostics including PCR, DNA sequencing, and gene expression profiling.

These innovations enhance diagnostic precision, enabling early detection and better classification of diseases, especially cancers, infectious diseases, and inherited disorders.

3. Facilitating the Development of Targeted Therapies

With the rise of personalized and precision medicine, pathology has become essential in identifying biomarkers and genetic mutations that guide therapy. For example, in breast cancer, the presence of HER2 receptors can determine whether a patient is eligible for targeted therapy like trastuzumab. Pathology research continues to uncover molecular targets that can be exploited for drug development, improving treatment outcomes and reducing side effects.

4. Monitoring Disease Progression and Treatment Response

Pathological assessments are vital in monitoring how diseases evolve over time and how well a patient respond to treatment. Follow-up biopsies, blood tests, and imaging studies guided by pathological knowledge help clinicians make timely decisions, such as modifying drug dosages or switching therapies. Monitoring specific pathological markers (e.g., PSA in prostate cancer or HbA1c in diabetes) also aids in disease management.

5. Contributing to Preventive Medicine and Public Health

Pathology research contributes to the understanding of disease risk factors, both genetic and environmental. Studies on carcinogens, pathogens, nutritional deficiencies, and occupational exposures have informed public health policies and preventive strategies. For instance, research linking HPV to cervical cancer has led to the development of vaccines and effective screening programs.

6. Enhancing Medical Education and Clinical Training

Pathology serves as a cornerstone in medical education. It helps students understand the correlation between structural abnormalities (seen under the microscope) and clinical symptoms observed in patients. Case studies in pathology are frequently used in clinical training to teach diagnostic reasoning and clinical correlation.

7. Driving Innovation through Interdisciplinary Collaboration

Pathology research is inherently interdisciplinary. It collaborates with fields such as genetics, bioinformatics, pharmacology, and biomedical engineering. This collaboration has led to innovations like digital pathology, telepathology, and artificial intelligence-based image analysis, which are revolutionizing disease detection and healthcare accessibility.

Terminology Definitions in Pathology

To fully appreciate the scope of pathology research, understanding the key terminology is essential:

- **Etiology**: The study of the origin or cause of disease. Etiological agents can include pathogens (bacteria, viruses), environmental toxins, genetic mutations, nutritional imbalances, and more.
- **Pathogenesis**: The biological mechanism by which a disease develops. It includes the sequence of events from the initial cause to the manifestation of clinical symptoms.
- Lesion: Any abnormal tissue change due to disease or injury. Lesions may be
 macroscopic (visible to the naked eye) or microscopic and can be benign or
 malignant.
- **Diagnosis**: The process of identifying a disease based on clinical evaluation, laboratory tests, imaging, and pathological findings. Diagnosis is crucial for deciding the appropriate treatment strategy.
- Prognosis: A prediction about the likely outcome or course of a disease. It is based on factors such as disease stage, patient health, response to treatment, and pathological findings.
- **Morphology**: The study of the structure, shape, and form of cells and tissues, especially how they are altered by disease. Pathologists use microscopic examination to assess morphological changes.

- Biopsy: A procedure in which a small sample of tissue is removed from the body for diagnostic examination. Biopsies are often used to detect cancer, inflammation, and infections.
- **Histopathology**: The study of diseased tissue under the microscope. Histopathological examination is the gold standard for diagnosing many diseases, particularly cancers.
- Cytopathology: A branch of pathology that studies individual cell abnormalities. It is
 widely used in cancer screening programs, such as the Pap smear test for cervical
 cancer.
- **Molecular Pathology**: Focuses on the study of disease at the molecular level, involving DNA, RNA, and protein analysis. It is essential in identifying genetic mutations, drug targets, and disease markers.

- ➤ How does pathology research bridge the gap between basic science and clinical medicine?
- ➤ In what ways do morphological changes help in differentiating between benign and malignant lesions?
- > Explain the role of molecular diagnostics in early detection and targeted therapy of cancer.
- > Compare and contrast histopathology and cytopathology in terms of their diagnostic applications.

Approaches and Strategies; Alterations in Cells and Tissues

Introduction

The human body is a dynamic system that constantly encounters internal and external stressors ranging from infections, toxins, and mechanical injuries to nutritional imbalances and genetic mutations. To maintain physiological balance or homeostasis, cells and tissues employ a series of adaptive mechanisms. When these adaptive responses are successful, the organism continues functioning normally. However, if the stress exceeds the cell's capacity to adapt or persists for a prolonged period, it leads to pathological alterations in cells and tissues, ultimately resulting in disease.

Pathology, as a discipline, employs systematic approaches and strategies to identify, understand, and interpret these alterations. This knowledge is critical in diagnosing disease, predicting outcomes, and planning effective treatment strategies.

Approaches and Strategies in Pathological Study

Pathology utilizes a multi-dimensional approach to analyze disease processes at the cellular and tissue levels. These strategies are both investigative and applicative:

1. Morphological Assessment

• **Gross Examination**: Observing organs or tissues with the naked eye for abnormalities like tumors, discoloration, or lesions.

- Microscopic Analysis (Histopathology): Examining tissues under a microscope to identify cellular changes, patterns of injury, or signs of adaptation.
- **Cytopathology**: Studying individual cells (e.g., in Pap smears) to detect precancerous or cancerous changes.

2. Molecular and Genetic Techniques

- **Polymerase Chain Reaction (PCR)**: Detects DNA or RNA sequences to identify infections or genetic mutations.
- Fluorescence In Situ Hybridization (FISH): Visualizes genetic abnormalities using fluorescent probes.
- Next-Generation Sequencing (NGS): Allows large-scale analysis of DNA/RNA for personalized treatment strategies, especially in cancer.

3. Biochemical and Functional Assays

- Used to assess metabolic disturbances (e.g., enzyme deficiencies, electrolyte imbalances).
- Tests such as liver function tests, cardiac enzyme levels, or blood glucose levels provide insights into organ function.

4. Experimental and Animal Models

- Laboratory studies in cultured cells or model organisms simulate disease mechanisms.
- They are vital in understanding pathogenesis and evaluating potential therapeutic interventions before clinical application.

5. Imaging and Diagnostic Tools

- Radiological techniques (e.g., MRI, CT scan) help visualize tissue alterations.
- Nuclear medicine (e.g., PET scans) assesses metabolic activity at the cellular level.

6. Therapeutic and Preventive Research

- Informed by pathology, therapies are developed to correct, halt, or reverse cellular and tissue-level damage.
- Preventive strategies include vaccines, lifestyle interventions, and screening protocols for early disease detection.

Alterations in Cells and Tissues

Cells adapt to changing environments through physiological and pathological processes. These changes can be reversible, allowing recovery, or irreversible, leading to cell death and permanent tissue damage.

I. Cellular Adaptations

When subjected to stress, cells may undergo adaptive changes to preserve viability and function:

Hypertrophy:

An increase in cell size due to increased functional demand or hormonal stimulation. **Example:** Enlargement of cardiac muscle fibers in response to high blood pressure.

• Hyperplasia:

An increase in the number of cells in a tissue or organ. **Example:** Proliferation of the uterine lining during the menstrual cycle.

• Atrophy:

A reduction in cell size and metabolic activity due to decreased use, aging, or diminished blood supply. **Example:** Muscle wasting from prolonged immobilization.

Metaplasia:

A reversible change where one differentiated cell type is replaced by another better

suited to withstand stress. **Example:** Replacement of ciliated columnar cells by squamous cells in the respiratory tract of smokers.

II. Reversible Cell Injury

In the early stages of injury, cellular changes are typically reversible if the damaging stimulus is removed:

- Cellular Swelling: Due to failure of ion pumps in the plasma membrane.
- Fatty Change: Accumulation of lipids within cells, especially in the liver.
- Loss of Microvilli and Organelle Disruption: Early changes that compromise cellular function without leading to death.

III. Irreversible Cell Injury and Cell Death

When the severity or duration of the insult exceeds the cell's capacity to recover, irreversible injury and death occur.

• Necrosis:

Unregulated cell death characterized by membrane rupture, enzyme release, and inflammation.

Common in infections, infarctions, and toxins. *Types of necrosis*: Coagulative, liquefactive, caseous, fat, and fibrinoid.

• Apoptosis:

Programmed cell death that is tightly controlled, energy-dependent, and non-inflammatory. *Example*: Removal of self-reactive immune cells during development.

IV. Tissue-Level Alterations

Disease processes at the cellular level lead to observable tissue and organ changes:

• Inflammation:

The body's response to injury or infection, characterized by redness, heat, swelling, pain, and loss of function. Can be acute or chronic.

• Fibrosis:

Excessive deposition of collagen and extracellular matrix, usually following chronic inflammation or injury. *Example*: Liver fibrosis in chronic hepatitis.

• Calcification:

Deposition of calcium salts in tissues.

- Opystrophic calcification: Occurs in damaged tissues despite normal calcium levels.
- Metastatic calcification: Occurs in normal tissues due to elevated blood calcium levels.

• Degeneration:

Accumulation of abnormal substances such as:

o **Lipids**: In fatty liver disease.

• **Proteins**: In neurodegenerative disorders like Alzheimer's.

o **Pigments**: Like melanin or hemosiderin in bruises or iron overload.

- > What are the key differences between reversible and irreversible cell injury? Provide examples of each.
- > Describe four types of cellular adaptations and give one clinical example for each.
- ➤ How do necrosis and apoptosis differ in terms of mechanisms and outcomes?
- > Explain how pathological strategies like histopathology and molecular diagnostics aid in identifying tissue alterations.

Wound Healing; Inflammation and Infection; Infiltration and Regeneration Introduction

Wound healing is a vital physiological process that restores the integrity of tissues after injury. It is not only essential for survival but also a key indicator of the body's overall health. Healing involves a tightly regulated series of events that include inflammation, cellular infiltration, tissue regeneration, and remodelling. This process is profoundly influenced by factors such as infection, immune responses, and the regenerative capacity of the affected tissues. A proper understanding of these mechanisms is crucial in clinical medicine and pathology, especially in the management of trauma, post-surgical recovery, and chronic wounds.

Wound Healing

Wound healing occurs through a series of overlapping stages, traditionally divided into four key phases: hemostasis, inflammation, proliferation, and maturation or remodeling. Immediately after tissue injury, the body initiates the hemostatic phase to control bleeding. This involves vasoconstriction and the activation of platelets, which release factors such as platelet-derived growth factor (PDGF) and transforming growth factor-beta (TGF- β), essential for initiating the healing process.

Following hemostasis, the inflammatory phase sets in, typically lasting a few days. During this phase, immune cells such as neutrophils and macrophages migrate to the wound site. These cells play a vital role in clearing pathogens, cellular debris, and necrotic tissue. Macrophages also secrete cytokines and growth factors that prepare the wound bed for the next stage of healing.

The proliferative phase follows, usually occurring within days of the injury. In this phase, fibroblasts multiply and begin synthesizing collagen and extracellular matrix proteins, which are crucial for providing structural support. New blood vessels form through angiogenesis, ensuring an adequate supply of nutrients and oxygen to the healing tissue. Meanwhile, epithelial cells migrate across the wound surface in a process called re-epithelialization, and granulation tissue forms—a temporary matrix rich in fibroblasts, immune cells, and capillaries.

The final phase, maturation or remodeling, can last for weeks to months. During this stage, the initially disorganized collagen fibers are replaced and aligned along tension lines, increasing the tensile strength of the repaired tissue. The vascularity of the wound decreases, and in most cases, a scar forms. Depending on the extent of damage and the tissue involved, the wound may heal completely with or without scar formation.

Inflammation and Infection

Inflammation is the body's immediate and essential response to injury. It is characterized by the classic signs of redness, heat, swelling, pain, and loss of function. In the context of wound healing, inflammation serves the purpose of eliminating infectious agents and damaged tissue components while initiating the repair process. The inflammatory response is driven by the release of chemical mediators such as histamines, prostaglandins, and cytokines, which orchestrate the dilation of blood vessels and recruitment of immune cells to the site of injury. While inflammation is necessary for healing, it must be properly regulated. If it becomes excessive or prolonged, it may contribute to tissue damage and chronic wounds. A common cause of impaired healing is infection, which introduces pathogens that can exacerbate the inflammatory response and disrupt tissue regeneration. Microorganisms like *Staphylococcus aureus*, *Streptococcus pyogenes*, and *Pseudomonas aeruginosa* are often implicated in wound infections. These pathogens may form biofilms that shield them from the host immune system and antibiotics, making infections more difficult to treat.

Infected wounds are typically associated with purulent discharge, foul odor, delayed healing, and sometimes systemic signs such as fever. The presence of infection alters the local environment of the wound, prolongs inflammation, increases tissue damage, and hinders the transition to the proliferative and remodeling phases of healing. Effective management involves not only antimicrobial therapy but also proper wound care, debridement, and sometimes surgical intervention.

Infiltration and Regeneration

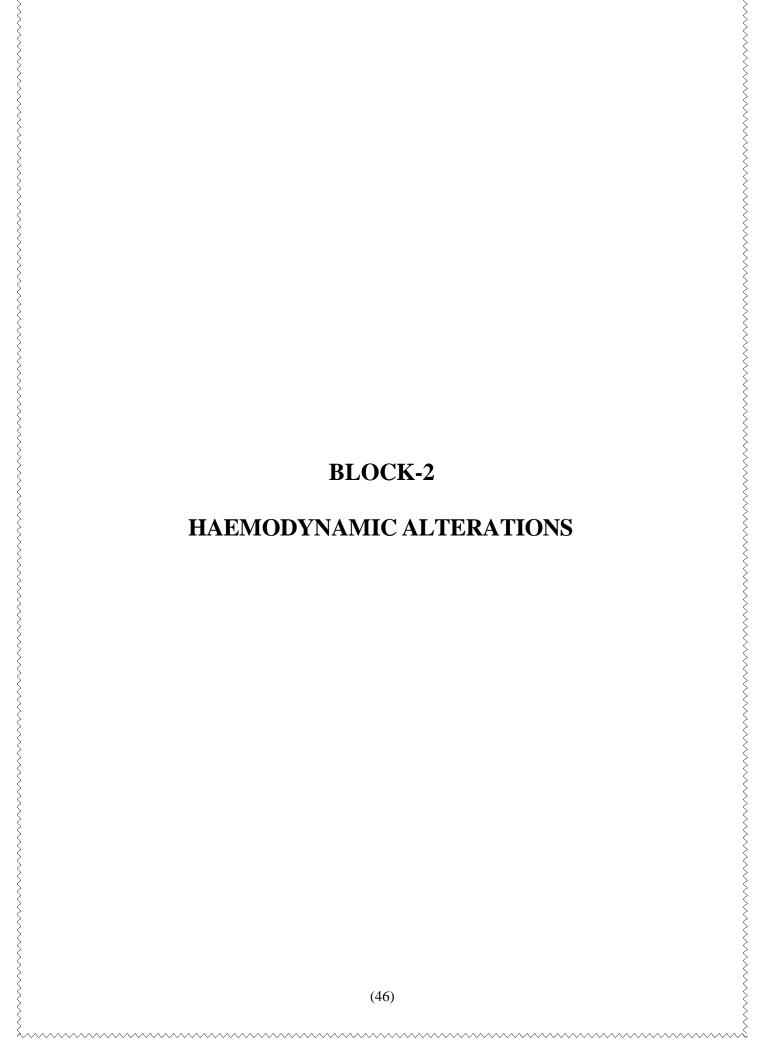
Infiltration refers to the migration of various cells into the wound area in response to chemical signals generated during tissue injury. This includes the infiltration of immune cells such as neutrophils, which are the first responders, followed by monocytes that differentiate into macrophages. These cells are responsible for clearing foreign material and orchestrating the repair response. As healing progresses, fibroblasts and endothelial cells also infiltrate the

wound site, playing key roles in collagen production and new blood vessel formation, respectively.

Regeneration is the process by which damaged cells are replaced by new cells of the same type, restoring normal tissue architecture and function. It depends on several factors, including the type of cells involved, the extent of damage, and the presence of a supportive extracellular matrix. Tissues such as the skin, liver, and gastrointestinal epithelium have a high regenerative capacity due to their reservoir of stem cells and ability to proliferate rapidly. In contrast, tissues like cardiac muscle and neurons have limited regenerative potential, and damage in these tissues often results in scarring rather than regeneration.

Regeneration is most successful when the underlying stromal framework is intact and the injury is minor. In cases of extensive injury or when the regenerative environment is compromised, healing proceeds through repair, which involves scar formation. This process restores tissue continuity but not necessarily full function.

- Explain the four phases of wound healing and discuss how each phase contributes to tissue repair.
- ➤ How does infection interfere with the normal wound healing process, and what are the clinical consequences of delayed healing?
- ➤ Differentiate between tissue regeneration and repair. Under what conditions does the body favor one process over the other?
- ➤ Describe the role of inflammatory cell infiltration in wound healing. How can excessive or prolonged infiltration lead to pathological outcomes?



Learning objectives:

Here are the learning objectives for this block:

- To understand the fundamental concepts of neoplasia and related pathophysiological processes including cell cycle regulation, hyperplasia, thrombosis, embolism, infarction, oedema, and shock.
- To explain the mechanisms underlying cellular adaptations such as hyperplasia, hypertrophy, atrophy, and metaplasia and their relation to neoplastic transformation.
- To analyze the morphological and functional differences between benign and malignant tumors.
- To explore tumor nomenclature, grading, and staging for accurate classification and prognosis.
- To recognize the systemic consequences of malignant tumors and the clinical significance of metastatic potential.

• To apply conceptual knowledge of neoplastic processes to clinical contexts through case-based understanding.

Learning Outcomes:

Here are the learning outcomes for this block:

- Describe the phases of the cell cycle and explain how mutations in regulatory genes contribute to neoplasia.
- Differentiate between hyperplasia, hypertrophy, atrophy, and metaplasia in terms of cellular characteristics, causes, and potential for malignant transformation.
- Compare the features of benign and malignant tumors including growth rate, differentiation, invasiveness, and metastatic potential.
- Discuss the pathophysiology and clinical relevance of thrombosis, embolism, infarction, oedema, and shock.
- Classify tumors based on their tissue of origin, behavior (benign vs malignant), and nomenclature (e.g., carcinoma, sarcoma, leukemia).

Neoplasia and Related Pathophysiological Processes

Neoplasia and the Cell Cycle: Neoplasia refers to the process of new, uncontrolled growth of cells that leads to the formation of a mass or tumor. This growth is uncoordinated with that of normal surrounding tissue and persists even after the cessation of the initial stimulus. Neoplasms may be classified as benign or malignant. While benign tumors tend to grow slowly, remain localized, and do not spread to other tissues, malignant tumors (cancers) have the capacity for rapid growth, invasion of surrounding structures, and metastasis to distant organs.

A fundamental feature of neoplasia is the disruption of the normal cell cycle, which governs cell division and growth. The cell cycle comprises four main phases: G₁ (first gap), S (synthesis), G₂ (second gap), and M (mitosis). These phases are regulated by complex interactions of cyclins, cyclin-dependent kinases (CDKs), and checkpoint mechanisms that ensure orderly progression and DNA integrity. In neoplastic cells, mutations often occur in genes that control these regulatory pathways. Oncogenes (e.g., RAS, MYC) promote excessive cell proliferation when mutated or overexpressed, while tumor suppressor genes (e.g., TP53, RB) lose their inhibitory function. Additionally, defects in DNA repair genes (e.g., BRCA1, BRCA2) lead to genetic instability and accumulation of mutations, further driving neoplastic transformation.

Hyperplasia: Hyperplasia is characterized by an increase in the number of cells in a tissue or organ, leading to its enlargement. This process can be physiological, as seen in the hormonal stimulation of the endometrial lining during the menstrual cycle, or pathological, such as in benign prostatic hyperplasia or endometrial hyperplasia due to excessive estrogen. Hyperplasia is a controlled process that occurs in response to a stimulus and typically resolves once the stimulus is removed. Importantly, hyperplasia is distinct from neoplasia, as the former maintains normal cellular architecture and growth regulation, whereas neoplastic cells lose such controls. Nonetheless, persistent or abnormal hyperplastic processes can sometimes serve as a precursor to neoplasia.

Thrombosis: Thrombosis is the pathological formation of a blood clot (thrombus) within the vascular system. It can occur in arteries or veins and can obstruct blood flow, leading to ischemia or infarction. The development of thrombosis is commonly explained by Virchow's triad, which outlines three key contributing factors: endothelial injury, abnormal blood flow (either stasis or turbulence), and hypercoagulability. Endothelial damage can result from

factors like hypertension, atherosclerosis, or trauma. Altered blood flow is often seen in conditions such as atrial fibrillation or varicose veins, where stasis allows platelets and clotting factors to accumulate. Hypercoagulable states may be inherited (e.g., Factor V Leiden mutation) or acquired (e.g., cancer, pregnancy, prolonged immobility).

Embolism: An embolism occurs when a substance travels through the bloodstream and lodges in a blood vessel, blocking blood flow. The most common type is **thromboembolism**, which results from a dislodged thrombus. Other types of emboli include fat emboli (often following fractures of long bones), air emboli (seen in decompression sickness or trauma), amniotic fluid emboli (a rare but serious complication of childbirth), and septic emboli (in infectious endocarditis). Depending on the size and location of the embolus, it can cause significant clinical consequences. For instance, a pulmonary embolism can result in sudden respiratory distress and even death, while cerebral embolism may lead to ischemic stroke.

Infarction: Infarction is the localized death of tissue (necrosis) due to the interruption of blood supply, most often as a consequence of thrombosis or embolism. Infarctions are classified based on their appearance and vascular context. White (anemic) infarcts typically occur in solid organs like the heart, kidneys, and spleen, where blood flow is limited to a single arterial source. Red(hemorrhagic) infarcts are more common in tissues with dual blood supply or in venous occlusion, such as the lungs and intestines. The severity and reversibility of infarction depend on the availability of collateral circulation, the rate of occlusion, and the metabolic demands of the tissue involved. Myocardial infarction (heart attack) and cerebral infarction (stroke) are two critical medical emergencies that result from vascular occlusion and subsequent tissue necrosis.

Oedema: Oedema is defined as the abnormal accumulation of fluid in the interstitial spaces or body cavities. It can be localized, such as in inflammation or venous obstruction, or generalized, as seen in systemic diseases like heart failure, renal failure, and liver cirrhosis. The movement of fluid between vascular and interstitial compartments is regulated by hydrostatic and oncotic pressures. Oedema may result from increased capillary hydrostatic pressure (e.g., in congestive heart failure), reduced plasma oncotic pressure due to hypoalbuminemia (as in nephrotic syndrome or liver disease), increased capillary permeability (as in inflammation or allergic reactions), or lymphatic obstruction (as in filariasis or tumor invasion).

The clinical manifestations of oedema vary depending on the underlying cause and location. For example, pulmonary oedema can cause respiratory distress, while cerebral oedema may lead to increased intracranial pressure and neurological dysfunction.

Shock: Shock is a life-threatening condition characterized by inadequate tissue perfusion and oxygenation, leading to cellular dysfunction and organ failure. It represents a final common pathway of many critical illnesses and injuries. The major types of shock include hypovolemic, cardiogenic, and distributive shock.

Hypovolemic shock results from loss of blood or plasma volume, as seen in hemorrhage, dehydration, or burns. Cardiogenic shock arises from pump failure of the heart, typically due to myocardial infarction, arrhythmias, or cardiomyopathy. Distributive shock is caused by profound vasodilation and abnormal distribution of blood flow, and includes septic shock (due to systemic infection), anaphylactic shock (from severe allergic reactions), and neurogenic shock (due to spinal cord injury).

Regardless of the type, shock leads to reduced delivery of oxygen and nutrients to cells, causing them to shift to anaerobic metabolism and produce lactic acid. If untreated, this leads to progressive metabolic acidosis, cellular injury, multi-organ failure, and death.

Self-Assessment Questions:

➤ How does hyperplasia differ from neoplasia in terms of cellular control, growth pattern, and potential for malignancy?

- ➤ What are the key phases of the cell cycle, and how do mutations in regulatory genes contribute to the development of neoplasia?
- ➤ What is Virchow's triad, and how do its components—endothelial injury, abnormal blood flow, and hypercoagulability lead to thrombosis?
- ➤ What are the distinguishing features of white and red infarcts, and how do the vascular characteristics of different organs influence their formation?

Neoplasia Cell cycle, hyperplasia, metaplasia, hypertrophy, atrophy, and nomenclature (tumour categorisation) are examples of neoplasia.

Neoplasia and Related Cellular Processes

Neoplasia is defined as the abnormal and uncontrolled growth of cells that results in the formation of a mass or tumour. This process represents a deviation from the normal regulatory mechanisms that control cell proliferation, differentiation, and death. Neoplasia can manifest as either benign or malignant tumours, and its development is often a multistep process involving changes in the genetic and epigenetic makeup of cells. To understand how neoplasia arises, it is important to explore related cellular phenomena such as the cell cycle, hyperplasia, hypertrophy, atrophy, metaplasia, and the system of tumour nomenclature.

The cellcycle lies at the heart of cellular growth and division. It is a highly regulated sequence of events that ensures DNA is accurately replicated and evenly distributed to daughter cells. The cycle comprises several phases: G1 (first gap phase), S (synthesis of DNA), G2 (second gap phase), and M (mitosis). These stages are controlled by complex networks involving cyclins, cyclin-dependent kinases (CDKs), and various checkpoint proteins. Any disruption in the regulation of the cell cycle such as mutations in tumor suppressor genes like *p53* or activation of oncogenes like *RAS* can lead to unchecked cellular proliferation, laying the groundwork for neoplastic growth. Unlike normal cells, neoplastic cells often bypass these checkpoints and continue to divide, even in the presence of genetic damage.

Hyperplasia refers to an increase in the number of cells within a tissue or organ, leading to an enlargement of the affected area. This process is generally a response to a physiological or pathological stimulus, such as hormonal signals or chronic irritation. For instance, the endometrial lining of the uterus undergoes hyperplasia in response to estrogen, and the liver can regenerate through compensatory hyperplasia following partial removal. While hyperplasia is usually a controlled and reversible process, its persistence may predispose tissues to neoplastic transformation, particularly when it becomes atypical or is associated with dysplasia.

In contrast, **hypertrophy**involves an increase in the size of individual cells, resulting in the enlargement of the entire organ or tissue without an increase in the number of cells. This adaptation is often seen in tissues composed of cells that do not readily divide, such as skeletal and cardiac muscle. For example, the heart muscle may undergo hypertrophy in

response to chronic hypertension. Although hypertrophy is not inherently pathological, prolonged hypertrophic stimulation can alter tissue architecture and function, potentially creating a favorable environment for neoplastic changes.

Atrophy is the process by which cells decrease in size and functional capacity, often in response to reduced workload, diminished blood supply, loss of innervation, or malnutrition. It is considered an adaptive response aimed at conserving resources in unfavorable conditions. Muscle wasting from immobilization and brain atrophy in neurodegenerative diseases are classic examples. While atrophy itself does not lead directly to neoplasia, the changes in tissue dynamics and microenvironment may affect cell signaling and increase vulnerability to subsequent pathological transformations.

Another significant cellular adaptation is metaplasia, in which one differentiated cell type is replaced by another that is better suited to withstand a particular stress or environmental insult. A classic example is the replacement of the normal columnar epithelium of the respiratory tract with squamous epithelium in smokers. Similarly, in Barrett's esophagus, the squamous lining of the lower esophagus transforms into columnar epithelium due to chronic acid exposure. While metaplasia is initially protective and reversible, it often occurs in conjunction with chronic inflammation or irritation and can progress to dysplasia, which is a precursor to neoplasia.

When discussing neoplasia, it is also essential to understand the principles of **tumour** nomenclature and classification. Neoplasms are broadly categorized into benign and malignant types. Benign tumours are non-invasive, localized, and typically well-differentiated, meaning they closely resemble the tissue of origin. They grow slowly and usually do not pose a significant threat unless their location interferes with the function of vital organs. Common examples include lipomas (arising from fat tissue) and adenomas (from glandular epithelium).

Malignant tumours, or cancers, are characterized by rapid growth, loss of differentiation (anaplasia), local tissue invasion, and the potential to spread (metastasize) to distant organs. Malignancies are named based on the tissue of origin. Cancers arising from epithelial cells are termed carcinomas (e.g., squamous cell carcinoma, adenocarcinoma), while those originating in connective or supportive tissues are called sarcomas (e.g., osteosarcoma, fibrosarcoma). Tumours derived from blood-forming tissues include leukemias and lymphomas. There are also mixed tumours that contain more than one type of cell, such as teratomas, which may contain tissues like hair, muscle, or even bone.

Tumour classification also involves grading and staging. Grading refers to the degree of differentiation and the proliferative activity of the tumour cells, while staging assesses the extent of tumour spread, including size, lymph node involvement, and presence of metastasis. Together, these factors inform prognosis and guide treatment strategies.

- Explain the role of the cell cycle in the development of neoplasia. How do disruptions in cell cycle regulation contribute to tumorigenesis?
- ➤ Differentiate between hyperplasia, hypertrophy, and atrophy in terms of their causes, cellular changes, and potential to lead to neoplasia.
- ➤ What is metaplasia, and how can it serve as a precursor to neoplastic transformation? Provide examples to support your answer.
- ➤ Describe how tumours are classified in terms of their origin and behavior. What are the key differences between benign and malignant tumours, and why is tumour staging clinically significant?

Distinctions Between Benign and Malignant Tumours

Tumours, or neoplasms, are abnormal masses of tissue that result from uncontrolled cell growth. They can be broadly classified into two categories: benign tumours and malignant tumours. While both originate from a disruption in normal cell proliferation, their characteristics, biological behavior, and clinical implications are markedly different. Understanding these differences is essential in pathology, oncology, and clinical diagnosis.

1. Rate and Pattern of Growth

Benign tumours generally grow slowly. They exhibit a uniform, orderly pattern of growth that closely resembles the tissue of origin. Their growth may remain static over time and is often limited by natural constraints such as lack of blood supply or feedback inhibition.

In contrast, malignant tumours tend to grow rapidly and uncontrollably. The growth is disorganized and often outpaces the development of supporting structures like blood vessels, which can result in areas of necrosis within the tumour. Malignant growth is aggressive, often expanding into and destroying surrounding tissues.

2. Degree of Differentiation

Differentiation refers to how closely the tumour cells resemble their tissue of origin in terms of structure and function.

Benign tumours are composed of well-differentiated cells that closely mimic the morphology and functional characteristics of normal cells. This means they often retain the ability to perform the functions of their parent tissue.

Malignant tumours, however, show poor differentiation (termed anaplasia), which means the cells lose the structural and functional features typical of their origin. These cells often exhibit large, irregular nuclei, abnormal mitotic figures, and variable shapes and sizes (pleomorphism). The more undifferentiated a malignant tumour is, the more aggressive it tends to be.

3. Invasiveness and Local Spread

One of the hallmark differences between the two types lies in their ability to invade adjacent structures.

Benign tumours remain localized to the site of origin. They are often surrounded by a fibrous capsule, which physically separates them from nearby tissues. This makes them easier to surgically remove and less likely to recur.

On the other hand, malignant tumours are invasive. They infiltrate and destroy surrounding normal tissues, often making surgical removal difficult. These tumours lack a true capsule and exhibit irregular, poorly defined borders, which can lead to incomplete excision and higher chances of recurrence.

4. Ability to Metastasize

Metastasis the spread of tumour cells to distant parts of the body—is a defining feature of malignant tumours.

Benign tumoursnever metastasize. Their growth is confined to one location, and they do not invade blood vessels or lymphatics.

Malignant tumours, in contrast, frequently metastasize via the bloodstream, lymphatic system, or direct extension into body cavities. This ability to spread to distant organs, such as the lungs, liver, bones, or brain, significantly worsens the prognosis and requires systemic treatment approaches.

5. Recurrence and Prognosis

After surgical removal, benign tumours rarely recur, provided they are completely excised. Their slow growth and lack of invasion contribute to a generally excellent prognosis.

Malignant tumours, due to their invasive nature and potential for microscopic spread, often recur, especially if surgery leaves behind even a small number of malignant cells. Malignant tumours may require additional treatments such as chemotherapy or radiation, and their prognosis varies depending on the type, stage, and grade of the cancer.

6. Systemic Effects and Functional Activity

Benign tumours usually have minimal systemic effects. However, they may cause problems if they compress surrounding tissues or secrete hormones abnormally (as seen in endocrine adenomas).

Malignant tumours often produce significant systemic symptoms, such as weight loss, fatigue, anemia, and paraneoplastic syndromes a group of disorders caused by tumour-secreted substances that affect distant organs and systems.

Malignant tumours have more complex nomenclature:

- Tumours arising from epithelial tissue are called carcinomas (e.g., adenocarcinoma, squamous cell carcinoma).
- Tumours arising from mesenchymal or connective tissues are termed sarcomas (e.g., osteosarcoma, chondrosarcoma).

• Malignancies of blood-forming tissues are categorized as leukemias or lymphomas.

In addition, malignant tumours are graded (based on differentiation) and staged (based on size and extent of spread), which helps guide treatment and estimate prognosis.

- ➤ What is the main difference between benign and malignant tumours in terms of invasiveness?
- ➤ How does the ability to metastasize distinguish malignant tumours from benign ones?
- ➤ What does "differentiation" mean in tumour pathology, and how does it vary between benign and malignant tumours?
- ➤ Give an example each of a benign and malignant tumour and explain the naming convention used.

BLOCK-3 HAEMATOLOGY

Learning objectives:


Here are the learning objectives for this block:

- To define anaemia and understand its impact on oxygen transport and overall health.
- To classify anaemia based on morphological, etiological, and functional parameters.
- To describe the physiological process and regulation of normal haematopoiesis.
- To identify the clinical features and pathophysiological basis of various types of anaemia.
- To explain the role and procedure of bone marrow aspiration and trephine biopsy.
- To interpret bone marrow findings in the context of anaemia and other haematological disorders.

Learning Outcomes:

Here are the learning outcomes for this block:

- Define anaemia and classify it based on morphological, etiological, and functional criteria.
- Describe the clinical features and underlying mechanisms of different types of anaemia.
- Explain the stages, sites, and regulation of normal haematopoiesis across different life stages.
- Differentiate between intrinsic and extrinsic causes of hemolytic anaemia.
- Discuss the indications, procedures, and clinical relevance of bone marrow aspiration and trephine biopsy.
- Interpret bone marrow findings in various hematological disorders and correlate them with clinical presentations.



Anaemia (anaemia classification), normal haematopoiesis, and bone marrow examination.

Anaemia is a condition characterized by a reduction in the hemoglobin concentration, red blood cell (RBC) count, or hematocrit below the normal range for age and sex, resulting in impaired oxygen transport to tissues. The symptoms of anaemia can vary from mild fatigue and pallor to more severe manifestations such as breathlessness, palpitations, and even cardiac failure in extreme cases. The classification of anaemia can be approached from different angles—morphological, etiological, and functional. Morphologically, anaemia is divided based on the mean corpuscular volume (MCV) into microcytic, normocytic, and macrocytic types. Microcytic anaemia (MCV < 80 fL) typically results from iron deficiency, thalassemia, or chronic disease in later stages. Normocytic anaemia (MCV 80–100 fL) can be due to acute blood loss, chronic disease, or hemolysis, while macrocytic anaemia (MCV > 100 fL) is commonly caused by vitamin B12 or folate deficiency and may also arise from alcoholism, liver disease, or myelodysplastic syndromes.

Etiologically, anaemia is classified based on the underlying cause into three broad categories: decreased production of RBCs, increased destruction of RBCs (hemolytic anaemia), and blood loss. Decreased production may result from nutritional deficiencies, bone marrow failure (such as aplastic anaemia or leukemia), chronic systemic diseases, or endocrine disorders. Hemolytic anaemias are due to increased RBC destruction and can be either intrinsic (as in hereditary spherocytosis, sickle cell disease, or G6PD deficiency) or extrinsic (as in autoimmune haemolysis or mechanical trauma to RBCs). Blood loss anaemia may be acute, such as following trauma or surgery, or chronic, such as from gastrointestinal bleeding or heavy menstruation. Clinically, anaemia presents with general symptoms like fatigue, weakness, dizziness, and pallor, as well as specific features depending on the type, such as jaundice in hemolytic anaemia, glossitis in vitamin B12 deficiency, or koilonychia in iron deficiency.

Haematopoiesis is the physiological process by which all blood cells red blood cells, white blood cells, and platelets are continuously produced from multipotent hematopoietic stem cells (HSCs) located primarily in the bone marrow. During early embryonic life, haematopoiesis begins in the yolk sac, then shifts to the liver and spleen, and eventually becomes confined to the bone marrow by the third trimester. In adults, active haematopoiesis occurs mainly in the axial skeleton, including the pelvis, sternum, ribs, and vertebrae.

Hematopoietic stem cells reside in specialized microenvironments called niches within the marrow, where they are regulated by a variety of growth factors, cytokines, and stromal interactions. Erythropoietin (produced by the kidneys in response to hypoxia) stimulates red cell production; granulocyte colony-stimulating factor (G-CSF) promotes neutrophil production; and thrombopoietin supports platelet formation. The process of haematopoiesis involves the differentiation of stem cells into myeloid and lymphoid lineages, ultimately giving rise to erythrocytes, granulocytes (neutrophils, eosinophils, basophils), monocytes, lymphocytes (T, B, and NK cells), and megakaryocytes (platelet precursors). This tightly controlled system ensures the body maintains a balanced and responsive supply of all blood components.

Bone marrow examination is a critical diagnostic procedure used to assess the status of haematopoiesis and investigate various hematologic and systemic disorders. It includes two main techniques: bone marrow aspiration and trephine biopsy. Bone marrow aspiration involves the withdrawal of the liquid component of marrow and is primarily used to examine the morphology of individual blood cells. Trephine biopsy, on the other hand, provides a core of solid marrow tissue, offering valuable insights into the overall cellularity, architecture, and presence of fibrosis or infiltration. The most common site for marrow examination in adults is the posterior iliac crest. Bone marrow evaluation is indicated in unexplained anaemia, leukopenia, thrombocytopenia, pancytopenia, and suspected hematological malignancies such as leukemia, lymphoma, or multiple myeloma. It is also useful in staging cancers, diagnosing marrow infiltrative diseases like tuberculosis or metastases, and evaluating iron stores, especially in complex cases of anaemia.

In the examination, the cellularity of the marrow is assessed in relation to age (normally 50% cellular in adults), and any deviations may suggest pathology hypercellularity in leukemia or hypocellularity in aplastic anaemia, for instance. The lineage-specific maturation patterns of erythroid, myeloid, and megakaryocytic cells are analyzed to detect any dysplasia or developmental arrest. The presence of abnormal cells, such as blasts in acute leukemia or plasma cells in multiple myeloma, can confirm diagnosis. Special stains can be employed to detect iron stores (Prussian blue stain), fibrosis (reticulin stain), or infiltrates. While bone marrow examination is generally safe, potential complications include pain, bleeding, infection, or a "dry tap" (failure to aspirate marrow), which may indicate marrow fibrosis or heavy infiltration. Overall, bone marrow assessment remains an invaluable tool in modern medicine for diagnosing and managing haematological and systemic diseases.

- > Define anaemia and describe its morphological classification.
- Explain the process and sites of normal haematopoiesis.
- ➤ Differentiate between intrinsic and extrinsic causes of hemolytic anaemia.
- ➤ What are the indications and differences between bone marrow aspiration and biopsy?

Vitamin B12 deficient anaemia (megaloblastic anaemia), iron deficiency anaemia.

Vitamin B12 Deficiency Anaemia (Megaloblastic Anaemia)

Vitamin B12 deficiency anaemia is a form of megaloblastic anaemia, characterized by the presence of large, immature, and dysfunctional red blood cells known as megaloblasts in the bone marrow. This condition arises due to impaired DNA synthesis, which is essential for normal red blood cell development. Vitamin B12 (cobalamin) plays a crucial role in DNA synthesis, neurological function, and red blood cell formation. The deficiency can result from various causes including dietary insufficiency, particularly in strict vegans who consume no animal products. However, more commonly, it is due to malabsorption issues such as pernicious anaemia—an autoimmune condition where intrinsic factor, essential for Vitamin B12 absorption in the ileum, is destroyed. Other causes include chronic gastritis, gastrointestinal surgeries like ileal resection, or conditions like Crohn's disease. Increased physiological demands during pregnancy or conditions like hyperthyroidism can also precipitate deficiency. Certain medications such as metformin or long-term use of proton pump inhibitors can interfere with Vitamin B12 absorption.

Clinically, patients may present with general symptoms of anaemia such as fatigue, pallor, weakness, and breathlessness. However, what distinguishes Vitamin B12 deficiency is the presence of neurological symptoms. These may include numbness and tingling (paresthesias), unsteady gait (ataxia), difficulty in concentrating, mood disturbances, and in severe or prolonged cases, degeneration of the spinal cord leading to serious neurological deficits. Gastrointestinal symptoms like glossitis (inflammation of the tongue), anorexia, and diarrhea may also be observed. Diagnosis involves identifying macrocytic anaemia with an increased mean corpuscular volume (MCV > 100 fL), hypersegmented neutrophils in a peripheral smear, and low serum Vitamin B12 levels. Additionally, elevated levels of homocysteine and methylmalonic acid are indicative of a functional B12 deficiency. Bone marrow examination reveals hypercellular marrow with megaloblastic changes.

Treatment involves replenishing Vitamin B12 stores. In cases of malabsorption, intramuscular or subcutaneous injections of cyanocobalamin or hydroxocobalamin are necessary, whereas oral supplementation may suffice in dietary deficiency. Early treatment often reverses symptoms; though neurological damage may become irreversible if not addressed promptly. Regular monitoring is important to ensure adequate response to therapy and to prevent recurrence.

Iron Deficiency Anaemia

Iron deficiency anaemia is the most prevalent type of anaemia globally, resulting from insufficient iron for effective haemoglobin synthesis. Haemoglobin, the oxygen-carrying component of red blood cells, relies on adequate iron availability, and its deficiency leads to the production of smaller (microcytic), paler (hypochromic) red blood cells that are less effective at oxygen transport. This condition commonly arises due to chronic blood loss, especially through the gastrointestinal tract (from ulcers, malignancies, or parasitic infestations like hookworm) or in women with heavy menstrual bleeding (menorrhagia). In children, adolescents, and pregnant women, the increased demand for iron due to growth or fetal development may outpace dietary intake. Furthermore, inadequate iron intake from a poor diet or impaired absorption due to gastrointestinal disorders such as celiac disease or after gastric surgery can also cause deficiency.

The clinical presentation of iron deficiency anaemia includes common anaemic symptoms such as fatigue, pallor, weakness, and breathlessness during exertion. Some patients exhibit unusual cravings for non-nutritive substances (pica), such as ice, clay, or starch. Physical signs like brittle nails, koilonychia (spoon-shaped nails), glossitis, and angular cheilitis may also appear. Restless leg syndrome is occasionally associated. Laboratory findings typically show a low haemoglobin level with microcytic, hypochromic red cells and a reduced mean corpuscular volume (MCV < 80 fL). Serum ferritin is the most sensitive indicator of iron stores and is usually low. Serum iron is also reduced, while total iron-binding capacity (TIBC) is elevated, and transferrin saturation is decreased. A peripheral blood smear may show anisopoikilocytosis, reflecting variation in cell size and shape. Management of iron deficiency anaemia involves correcting the underlying cause and restoring iron levels. Oral iron supplementation, typically with ferrous sulfate, is the first-line treatment and should be continued for several months to replenish stores even after haemoglobin normalizes. In cases where oral iron is not tolerated or ineffective, intravenous iron preparations may be required. Additionally, addressing underlying conditions such as gastrointestinal bleeding or dietary deficiencies is crucial to prevent recurrence. Nutritional counselling should emphasize the consumption of iron-rich foods such as red meat, green leafy vegetables, legumes, and ironfortified cereals, and the concurrent intake of Vitamin C to enhance iron absorption.

- ➤ What are the distinguishing clinical features between Vitamin B12 deficiency anaemia and iron deficiency anaemia?
- ➤ What are the common causes of iron deficiency anaemia in different age groups?
- ➤ Which laboratory investigations are essential for diagnosing Vitamin B12 deficiency anaemia?
- ➤ What are the indications for parenteral iron therapy in the management of iron deficiency anaemia?

Thalassaemia, Sickle cell anaemia, Aplastic anaemia, Polycythaemia, Immune Haemolytic Anaemia, Leucocytosis-Leukopenia, Agranulocytosis.

Thalassaemia

Thalassaemia is a group of inherited blood disorders characterized by the reduced or absent synthesis of one or more globin chains of haemoglobin, leading to ineffective erythropoiesis and haemolytic anaemia. The two main types are alpha-thalassaemia and beta-thalassaemia, depending on which globin chain is affected. Beta-thalassaemia major, also known as Cooley's anaemia, presents in early childhood with severe anaemia, growth retardation, hepatosplenomegaly, and characteristic bone deformities due to marrow expansion. Patients require lifelong blood transfusions and iron chelation therapy to prevent iron overload. Mild forms like beta-thalassaemia minor may be asymptomatic and are often discovered incidentally. Diagnosis involves haemoglobin electrophoresis and genetic testing. Bone marrow transplantation is potentially curative in selected cases.

Sickle Cell Anaemia

Sickle cell anaemia is a hereditary haemoglobinopathy caused by a mutation in the β -globin gene, resulting in the formation of abnormal haemoglobin S. Under low oxygen tension, red blood cells containing HbS polymerize into rigid, sickle-shaped cells that can obstruct capillaries and cause ischaemia. Clinically, it presents with chronic haemolytic anaemia, vaso-occlusive crises (causing severe pain, especially in bones and abdomen), and complications like stroke, acute chest syndrome, and splenic infarction. Chronic organ damage is common. Diagnosis is confirmed by haemoglobin electrophoresis showing the presence of HbS. Management includes hydration, pain control during crises, hydroxyurea to reduce sickling episodes, and prophylactic measures like vaccinations and penicillin prophylaxis in children. Bone marrow transplantation may offer a cure.

Aplastic Anaemia

Aplastic anaemia is a rare but serious condition characterized by pancytopenia and hypocellular bone marrow, resulting from the failure of hematopoietic stem cells. It can be idiopathic or secondary to causes like radiation, drugs (e.g., chloramphenicol, chemotherapy), viral infections (e.g., hepatitis, EBV), or autoimmune conditions. Patients present with symptoms related to anaemia (fatigue, pallor), leukopenia (infections), and thrombocytopenia (bleeding, petechiae). Diagnosis is confirmed by bone marrow biopsy showing hypocellularity without malignant infiltration or fibrosis. Treatment depends on severity and

includes immunosuppressive therapy (e.g., antithymocyte globulin and cyclosporine), supportive care with transfusions, and bone marrow transplantation, which is curative in younger patients with matched donors.

Polycythaemia

Polycythaemia is a condition characterized by an increased red blood cell mass, which may be primary (polycythaemia vera) or secondary to other conditions. Polycythaemia vera is a myeloproliferative neoplasm associated with a JAK2 mutation and often accompanied by leukocytosis, thrombocytosis, and splenomegaly. Symptoms may include headache, dizziness, pruritus (especially after a hot bath), and an increased risk of thrombotic events. Secondary polycythaemia occurs in response to chronic hypoxia (e.g., COPD, high altitude) or excessive erythropoietin production (e.g., renal tumors). Diagnosis involves elevated haemoglobin/haematocrit levels, low erythropoietin in primary forms, and JAK2 mutation testing. Treatment includes phlebotomy, low-dose aspirin, and cytoreductive therapy (e.g., hydroxyurea) in high-risk patients.

Immune Haemolytic Anaemia

Immune haemolytic anaemia (IHA) is caused by the destruction of red blood cells due to the presence of autoantibodies or alloantibodies. It can be classified as warm autoimmune haemolytic anaemia (WAHA), where IgG antibodies act at body temperature, or cold agglutinin disease, involving IgM antibodies active at cooler temperatures. It may be idiopathic or associated with autoimmune diseases (e.g., SLE), lymphoproliferative disorders, infections, or drugs. Clinical features include pallor, jaundice, fatigue, splenomegaly, and dark urine. The diagnosis is confirmed by a positive direct Coombs test (direct antiglobulin test). Management includes corticosteroids, immunosuppressants, splenectomy, and treating the underlying cause. In severe cases, transfusions may be needed, although they can be complicated by autoantibody interference.

Leucocytosis and Leukopenia

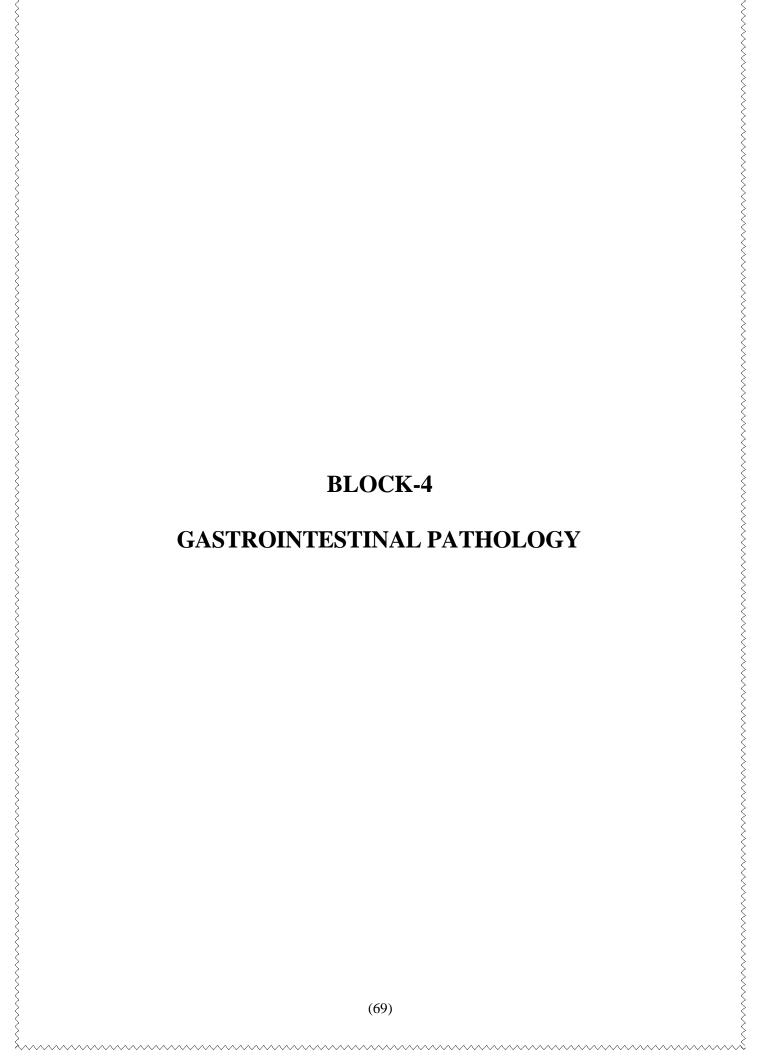
Leucocytosis refers to an elevated white blood cell (WBC) count, usually as a response to infection, inflammation, stress, or certain haematological malignancies like leukaemia. It can be neutrophilic, lymphocytic, monocytic, eosinophilic, or basophilic, depending on which cell line is predominantly elevated. Conversely, leukopenia is a decreased WBC count, often due to viral infections, bone marrow suppression, autoimmune diseases, or the effect of cytotoxic drugs. Leukopenia increases susceptibility to infections, particularly when

neutrophils are significantly reduced. Both conditions require evaluation of the differential count and clinical correlation to determine the underlying cause.

Agranulocytosis

Agranulocytosis is a severe form of neutropenia characterized by a marked decrease or complete absence of granulocytes (especially neutrophils) in the blood, leading to increased vulnerability to infections. It can occur due to idiosyncratic drug reactions (e.g., clozapine, carbimazole, sulfonamides), radiation, chemotherapy, or bone marrow failure syndromes. Patients may present with fever, sore throat, oral ulcers, and signs of systemic infection without the usual inflammatory response. Diagnosis is based on complete blood count showing very low or absent neutrophils and bone marrow examination if needed. Management includes immediate discontinuation of the offending drug, initiation of broadspectrum antibiotics, and administration of granulocyte colony-stimulating factor (G-CSF) to stimulate neutrophil production.

- ➤ How does ineffective erythropoiesis contribute to the clinical features of thalassaemia?
- ➤ What factors trigger sickling of red blood cells in sickle cell anaemia?
- ➤ How can aplastic anaemia be distinguished from other causes of pancytopenia?
- ➤ What is the role of the Coombs test in diagnosing autoimmune haemolytic anaemia?



Learning objectives:

Here are the learning objectives for this block:

- To understand the pathophysiology, clinical features, and complications of Crohn's disease, appendicitis, typhoid, tuberculosis, and inflammatory bowel diseases.
- To identify the causes, diagnostic methods, and treatment modalities of ischemic and pseudomembranous enterocolitis, diverticulosis, ulcerative colitis, amoebic colitis, and bacterial dysentery.
- To explain the etiology, immunopathology, and clinical manifestations of coeliac disease and its nutritional implications.
- To differentiate between various forms of colitis and dysentery based on causative organisms, clinical presentations, and histopathological findings.
- To describe the nature and presentation of non-cirrhotic portal fibrosis and its distinction from cirrhosis in terms of liver function and portal hypertension.
- To outline appropriate diagnostic tools and evidence-based therapeutic interventions for gastrointestinal and hepatological disorders.

Learning outcomes:

Here are the learning outcomes for this block:

- Discuss the clinical presentation, diagnostic approaches, and management strategies for Crohn's disease, typhoid, appendicitis, and intestinal tuberculosis.
- Describe the signs, symptoms, and complications of inflammatory and infectious colitis, including ischemic and pseudomembranous types.
- Compare and contrast ulcerative colitis with amoebic colitis in terms of etiology, pathology, and clinical features.
- Demonstrate an understanding of the immunological mechanisms, diagnostic criteria, and dietary management of coeliac disease.
- Explain the pathophysiology and clinical implications of non-cirrhotic portal fibrosis, including diagnostic evaluation and treatment options.

Crohn's disease, appendicitis, typhoid, tuberculosis, and inflammatory conditions of the large intestine and appendix and large in large intestine.

Crohn's Disease

Crohn's disease is a chronic inflammatory bowel disease (IBD) that can affect any part of the gastrointestinal tract from the mouth to the anus, but most commonly involves the terminal ileum and the colon. It is characterized by **transmural inflammation**, meaning the entire thickness of the bowel wall is affected, often leading to complications such as **strictures**, **fistulas**, **and abscesses**. The exact cause is unknown, but it is believed to result from an abnormal immune response to intestinal microbiota in genetically predisposed individuals.

Clinical features include abdominal pain, chronic diarrhea (often non-bloody), weight loss, fatigue, and sometimes low-grade fever. Extraintestinal manifestations may involve the joints, skin (erythema nodosum, pyoderma gangrenosum), eyes (uveitis), and liver (primary sclerosing cholangitis). Diagnosis is based on endoscopy with biopsy, imaging (MRI/CT enterography), and laboratory markers of inflammation (CRP, ESR). Treatment includes anti-inflammatory drugs (like mesalamine), corticosteroids, immunosuppressants (azathioprine), and biologics (anti-TNF agents). Surgery may be needed for complications but is not curative.

Appendicitis

Appendicitis is an acute inflammation of the vermiform appendix, most commonly caused by obstruction of the appendiceal lumen due to fecaliths, lymphoid hyperplasia, or foreign bodies. It is one of the most common causes of acute abdominal pain requiring surgery.

Clinical presentation includes right lower quadrant abdominal pain (classically starting around the umbilicus), nausea, vomiting, low-grade fever, and anorexia. Tenderness at McBurney's point, rebound tenderness, and a positive Rovsing's or psoas sign may be present. Diagnosis is supported by elevated WBC count and confirmed with ultrasound or CT scan. Treatment involves **urgent surgical removal (appendectomy)**, and antibiotics are administered perioperatively. In some cases, especially in children or when surgery is contraindicated, conservative antibiotic therapy may be considered.

Typhoid (Enteric Fever)

Typhoid fever is a **systemic infection** caused by *Salmonella enterica* serotype Typhi or Paratyphi, typically transmitted through contaminated food and water. It is more common in areas with poor sanitation.

Symptoms develop gradually and include prolonged high fever, abdominal pain, constipation or diarrhea, headache, malaise, and a characteristic "rose spot" rash on the abdomen. Hepatosplenomegaly and relative bradycardia (Faget sign) may also be seen. Severe cases can lead to intestinal perforation, especially in the ileum, and bleeding due to necrosis of Peyer's patches. Diagnosis is confirmed by blood cultures, Widal test (less specific), or stool/urine cultures. Treatment includes **antibiotics** such as ceftriaxone, azithromycin, or fluoroquinolones (where resistance is low). Prevention involves proper sanitation and typhoid vaccination.

Intestinal Tuberculosis

Intestinal tuberculosis (TB) is a form of extrapulmonary TB caused by *Mycobacterium* tuberculosis, typically involving the **ileocecal region** of the intestine. Infection may result from ingestion of contaminated milk (with *M. bovis*) or hematogenous spread from a primary focus.

Patients may present with chronic abdominal pain, weight loss, low-grade fever, night sweats, altered bowel habits, or intestinal obstruction. On examination, a mass may be palpable in the right lower quadrant. Colonoscopy may reveal ulcers, strictures, or nodules, and biopsies show caseating granulomas. PCR and acid-fast staining assist in diagnosis. Treatment is similar to pulmonary TB: a 6-month regimen of antitubercular therapy (ATT) including isoniazid, rifampicin, pyrazinamide, and ethambutol. Surgery is required for complications like perforation or obstruction.

Inflammatory Conditions of the Large Intestine

Several inflammatory disorders affect the large intestine (colon), including:

1. Ulcerative Colitis (UC)

A chronic IBD limited to the **colon and rectum**, UC involves **continuous mucosal inflammation**, starting from the rectum and extending proximally. Symptoms include **bloody diarrhea**, **urgency**, **tenesmus**, **abdominal pain**, and weight loss. Unlike Crohn's, UC affects only the mucosa and submucosa. Long-term risks include colorectal cancer. Diagnosis involves colonoscopy with biopsy. Treatment includes aminosalicylates (mesalamine), corticosteroids, immunomodulators, and biologics.

2. Ischemic Colitis

Caused by reduced blood flow to the colon, commonly in elderly patients with vascular disease. Presents with **sudden abdominal pain and bloody diarrhea**. Diagnosis is via colonoscopy and imaging. Treatment involves supportive care or surgery in severe cases.

3. Pseudomembranous Colitis

Usually caused by *Clostridioides difficile* infection, typically after antibiotic use. It presents with **profuse watery diarrhea, abdominal cramping**, and fever. Diagnosis is confirmed by stool toxin assay and colonoscopy (showing pseudomembranes). Treated with **oral vancomycin or fidaxomicin.**

Inflammatory Conditions of the Appendix and Large Intestine – Summary

- Appendicitis: acute inflammation, requires prompt surgery.
- **Infective colitis**: caused by pathogens like *Salmonella*, *Shigella*, *Campylobacter*, or *C. difficile*.
- Inflammatory Bowel Disease (Crohn's and UC): chronic immune-mediated conditions with overlapping yet distinct features.
- **Tuberculosis**: affects ileocecal area, mimics Crohn's disease, requires ATT.
- **Typhoid enteritis**: systemic illness affecting Peyer's patches, risk of perforation.
- **Ischemic and pseudomembranous colitis**: acute colonic inflammation due to vascular or infectious etiology.

Self-Assessment Questions

- Describe the typical clinical features and common sites of involvement in Crohn's disease.
- Explain the pathophysiology and key signs and symptoms of acute appendicitis.
- ➤ What are the causative organism, mode of transmission, and clinical stages of typhoid fever?
- ➤ Differentiate between intestinal tuberculosis and other inflammatory conditions of the large intestine in terms of pathology and clinical presentation.

UNIT 2

Ischaemic and pseudomembranous enterocolitis, diverticulosis, ulcerative colitis, amoebic colitis, and bacterial dysentery.

1. Ischaemic Enterocolitis

Ischaemic enterocolitis occurs when there is a temporary or permanent reduction in blood flow to the intestines, leading to inflammation, injury, or necrosis of the bowel wall (gastrointestinal wall). It most commonly affects the elderly or individuals with cardiovascular disease. Causes include atherosclerosis, embolism, hypovolemia, or vasculitis. Symptoms may include sudden abdominal pain, bloody diarrhea, and tenderness. Severe cases can lead to bowel infarction. Diagnosis is made through imaging (CT angiography) and confirmed by colonoscopy. Management includes bowel rest, fluid resuscitation, and treating underlying causes; surgery may be required in cases of bowel necrosis.

2. Pseudomembranous Enterocolitis

This is a severe inflammatory condition of the colon, most often caused by Clostridioides difficile infection following antibiotic use. It is characterized by the formation of pseudomembranes raised yellow-white plaques composed of inflammatory cells, fibrin, and necrotic debris. Symptoms include profuse watery diarrhea, abdominal cramps, fever, and leukocytosis. Diagnosis is based on stool tests for C. difficile toxins and sigmoidoscopy showing pseudomembranes. Treatment involves discontinuation of the causative antibiotic and administration of metronidazole or vancomycin.

3. Diverticulosis

Diverticulosis refers to the presence of small pouches (diverticula) in the colon wall, most commonly the sigmoid colon. It is often asymptomatic but can lead to complications like diverticulitis (inflammation of diverticula), bleeding, or perforation. It is associated with a low-fiber diet and occurs mainly in older adults. When symptomatic, patients may report abdominal discomfort, bloating, or constipation. Diagnosis is typically made via colonoscopy or CT scan. Treatment includes dietary modifications, and in complicated cases, antibiotics or surgery.

4. Ulcerative Colitis

Ulcerative colitis (UC) is a chronic inflammatory bowel disease affecting the colon and rectum, characterized by continuous mucosal inflammation beginning in the rectum and extending proximally. It presents with bloody diarrhea, abdominal pain, urgency, and weight loss. Extraintestinal manifestations may include arthritis, uveitis, and skin lesions. Diagnosis

is confirmed by colonoscopy and biopsy showing mucosal ulceration and chronic inflammation. Treatment includes aminosalicylates, corticosteroids, immunosuppressants, and biologics. Severe or refractory cases may require colectomy.

5. Amoebic Colitis

Amoebic colitis is caused by the protozoan parasite *Entamoeba histolytica*, transmitted via the fecal-oral route, often through contaminated food or water. It primarily affects the colon, leading to flask-shaped ulcers. Symptoms range from mild abdominal discomfort to severe dysentery with bloody stools, tenesmus, and fever. Chronic cases may mimic inflammatory bowel disease. Diagnosis is confirmed by stool microscopy, serology, or colon biopsy. Metronidazole is the treatment of choice, followed by a luminal agent like paromomycin to eradicate cysts.

6. Bacterial Dysentery

Bacterial dysentery is an acute intestinal infection characterized by severe inflammation and ulceration of the colon, resulting in frequent, small-volume, bloody and mucoid stools. Common pathogens include *Shigella*, *Salmonella*, *Campylobacter*, and certain strains of *Escherichia coli*. Symptoms include abdominal cramps, tenesmus, fever, and dehydration. Diagnosis is through stool culture and microscopy. Treatment involves fluid and electrolyte replacement, and antibiotics in selected cases (e.g., ciprofloxacin or azithromycin).

Self-Assessment Questions:

- Explain the pathophysiology and clinical features of ischaemic enterocolitis.
- ➤ What are the causes, signs, and diagnostic methods of pseudomembranous colitis?
- Compare and contrast the clinical and pathological features of ulcerative colitis and amoebic colitis.
- > Describe the common pathogens involved in bacterial dysentery and outline the general approach to treatment.

UNIT 3

Coeliac disease is one such malabsorption, Non-cirrhotic portal fibrosis is one type of portal hypertension, along with its symptoms.

Coeliac Disease

Definition and Nature: Coeliac disease is a chronic, immune-mediated enteropathy precipitated by the ingestion of gluten in genetically predisposed individuals. It primarily affects the mucosa of the small intestine and is characterized by villous atrophy, crypt hyperplasia, and lymphocytic infiltration, leading to malabsorption of nutrients.

Etiology and Pathophysiology:

- The disease is associated with genetic markers such as HLA-DQ2 and HLA-DQ8.
- Upon gluten ingestion, immune responses are triggered in the intestinal mucosa. The enzyme tissue transglutaminase (tTG) modifies gluten peptides, which are then presented by antigen-presenting cells to T-cells, initiating an inflammatory cascade.
- This leads to villous atrophy and crypt hyperplasia in the small intestine, reducing the absorptive surface area and causing malabsorption.

Clinical Features: Symptoms vary by age and severity but generally include:

• Gastrointestinal Symptoms:

- o Chronic diarrhoea
- Steatorrhoea (fatty stools)
- Abdominal bloating and distension
- Flatulence
- Weight loss
- Nausea and vomiting

• Extra-intestinal Symptoms:

- o Iron-deficiency anaemia (due to impaired iron absorption)
- Folate or Vitamin B12 deficiency
- o Osteopenia or osteoporosis (due to calcium and Vitamin D malabsorption)
- Fatigue and weakness
- o Growth failure or delayed puberty in children
- Neurological symptoms (e.g., peripheral neuropathy, ataxia)
- o Dermatitis herpetiformis (itchy, blistering skin rash)

Diagnosis:

• Serological Tests:

- Anti-tTG IgA (most sensitive and specific)
- Anti-endomysial antibodies (EMA)
- o Total IgA levels (to rule out IgA deficiency)

Histopathology:

 Duodenal biopsy showing villous atrophy, crypt hyperplasia, and increased intraepithelial lymphocytes

• Other Investigations:

- o Nutritional assessment (iron, B12, folate, calcium, vitamin D)
- Bone mineral density test (for osteopenia/osteoporosis)

Management:

- **Lifelong gluten-free diet (GFD):** Complete avoidance of wheat, rye, barley, and their derivatives
- Nutritional supplementation: Iron, calcium, vitamin D, B12, and folate if deficient
- **Regular follow-up:** To assess symptom resolution, adherence to diet, and normalization of serological markers
- Screening of first-degree relatives: As the condition is genetically predisposed

Non-Cirrhotic Portal Fibrosis (NCPF)

Definition and Nature: Non-cirrhotic portal fibrosis is a chronic liver condition characterized by portal hypertension in the absence of cirrhosis. It involves obliteration and sclerosis of small intrahepatic portal vein branches, while the overall liver parenchyma and function remain relatively preserved.

Etiology and Pathophysiology:

- The exact cause is unknown (idiopathic), but it is possibly linked to:
 - Recurrent infections
 - Exposure to toxins or chemicals
 - o Autoimmune mechanisms
 - o Prothrombotic states or hypercoagulability
- The disease involves progressive fibrosis of portal tracts and obstruction of portal venous flow, leading to increased portal pressure.

 There is no hepatocellular damage as seen in cirrhosis; hence liver function remains intact.

Clinical Features:

- Symptoms related to portal hypertension:
 - Splenomegaly (most consistent feature)
 - Hypersplenism (causing pancytopenia anaemia, leukopenia, thrombocytopenia)
 - Esophageal or gastric varices → variceal bleeding (hematemesis or melena)
 - Ascites (mild and less common than in cirrhosis)
 - o Growth retardation in children (due to chronic blood loss and undernutrition)

General symptoms:

- o Fatigue
- Abdominal discomfort
- o Early satiety (due to splenomegaly)

Diagnosis:

- Clinical examination: Splenomegaly, signs of hypersplenism
- Laboratory tests:
 - o Pancytopenia
 - Liver function tests usually normal

• Imaging:

- Ultrasound/Doppler: Enlarged spleen, portal vein abnormalities, collateral circulation
- CT/MRI: Confirmation of portal vein changes, exclusion of cirrhosis or mass lesions
- **Endoscopy:** To detect and grade esophageal/gastric varices
- **Liver biopsy:** Shows preserved liver architecture with portal fibrosis and absence of cirrhosis

Management:

- Management of portal hypertension:
 - Non-selective beta-blockers (e.g., propranolol) to reduce portal pressure and prevent variceal bleeding
 - Endoscopic variceal ligation (EVL): For primary or secondary prophylaxis of variceal bleed

- Management of hypersplenism: Splenectomy may be considered in severe cases
- Shunt surgeries (e.g., distal splenorenal shunt): In cases of recurrent variceal bleeding or hypersplenism
- Nutritional support and monitoring

Prognosis:

- Generally good if complications like bleeding are controlled
- Unlike cirrhosis, liver failure is uncommon
- Lifelong monitoring is needed to prevent and manage complications

Self-Assessment Questions:

- ➤ Define Coeliac Disease and explain its underlying pathophysiology.
- List any four clinical features of Non-Cirrhotic Portal Fibrosis.
- ➤ What investigations are commonly used to confirm the diagnosis of Coeliac Disease?
- ➤ How does Non-Cirrhotic Portal Fibrosis differ from cirrhosis in terms of liver architecture and function?

COURSE DETAILS-3 SUBJECT NAME- APPLIED PSYCHOLOGY AND YOGIC COUNSELLING WITH HUMAN CONSCIOUSNESS SUBJECT CODE-MSY-CT-303

BLOCK-1 INTRODUCTION TO MODELS OF PSYCHOPATHOLOGY

Learning Objectives

Here are the Learning objectives for this block

- Understand and compare major theoretical models used to explain psychopathology.
- Recognize the influence of sociobiological factors on mental health and illness.
- Gain familiarity with international systems of diagnostic classification for mental disorders.
- Develop skills in taking case histories and conducting mental status examinations.
- Identify symptoms and clinical features of anxiety disorders, stress-related conditions, and schizophrenia.
- Analyze and interpret clinical presentations of affective, psychosomatic, and personality disorders.
- Understand substance use disorders and their psychological and physiological implications.

Learning Outcomes

Here are the Learning objectives for this block

- Explain core concepts from psychoanalytic, behavioral, cognitive, and biological models of psychopathology.
- Evaluate how genetic, social, and environmental factors contribute to mental illness.
- Apply diagnostic criteria to assess mental and behavioral disorders.
- Collect and interpret comprehensive psychological case histories.
- Conduct a structured mental status examination and identify abnormal findings.
- Diagnose and suggest treatment approaches for a range of adult mental health disorders.
- Demonstrate understanding of the complexities of comorbid psychological conditions like substance abuse and personality disorders.

UNIT-1

Introduction to Models of Psychopathology

(Psychoanalytic, behavioral, cognitive and biological models; Sociobiology of health and disease; Diagnostic classification of mental and behavioral disorders)

Introduction

Psychopathology is the scientific study of mental disorders, seeks to understand the origin, development, and manifestation of abnormal thoughts, behaviors, and emotions. The complexity of human behavior necessitates diverse theoretical models to explain the etiology and progression of psychological disorders. These models of psychopathology serve as conceptual frameworks that guide assessment, diagnosis, research, and treatment. These models reflect the interdisciplinary nature of mental health sciences, incorporating elements from psychology, biology, sociology, and philosophy.

Major Models of Psychopathology

There are several prominent models of psychopathology, each emphasizing different causes and mechanisms of mental illness:

Psychoanalytic Model: The psychoanalytic model, pioneered by Sigmund Freud, states that mental disorders arise from unconscious conflicts rooted in early childhood experiences. According to this perspective, unresolved issues among the id, ego, and superego can lead to anxiety and maladaptive behaviors. Defence mechanisms such as repression, denial, and projection are employed to cope with inner conflict, but may also contribute to psychological dysfunction. Therapeutic techniques like free association and dream analysis aim to bring these unconscious conflicts to awareness, facilitating insight and emotional healing.

Behavioral Model: The behavioral model views psychopathology as the result of maladaptive learning through classical conditioning, operant conditioning, or observational learning. It assumes that abnormal behavior is acquired and maintained in the same way as normal behaviour through reinforcement, punishment, and environmental stimuli. This model rejects internal mental states as causes and instead focuses on observable behaviors. Treatments, such as systematic desensitization and behavioral modification, aim to recondition responses and reinforce adaptive behaviors.

Cognitive Model: The cognitive model emphasizes the role of faulty or distorted thinking patterns in the development and maintenance of psychological disorders. It suggests that individuals' perceptions, interpretations, and beliefs about themselves and the world significantly influence their emotional and behavioral responses. Cognitive therapies, such as

Cognitive Behavioral Therapy (CBT), help individuals identify and challenge irrational beliefs to promote healthier thinking and behavior.

Biological Model

The biological model attributes mental disorders to physiological and genetic factors, such as brain structure abnormalities, neurotransmitter imbalances, and inherited vulnerabilities. It treats psychopathology as a disease of the brain, similar to physical illnesses. This model is supported by neuroimaging, pharmacological studies, and genetic research. Treatment often involves medication, brain stimulation techniques, or other medical interventions aimed at correcting the underlying biological dysfunction.

Understanding these models is crucial for mental health professionals, as they shape clinical decision-making, therapeutic techniques, and the development of preventative strategies. Moreover, by critically evaluating the strengths and limitations of each model, practitioners can tailor interventions to the unique needs of individuals and populations. As research continues to uncover the intricate interplay between genes, brain function, cognition, emotion, and society, the models of psychopathology remain dynamic, evolving to accommodate new evidence and paradigms.

Sociobiology of Health and Disease

Sociobiology of Health and Disease explores how evolutionary biology and social behavior intersect to influence patterns of health, illness, and disease within individuals and populations. This interdisciplinary framework believes that many aspects of human health are shaped not only by genetic inheritance and environmental exposure, but also by evolved behavioral strategies and social dynamics that historically enhanced survival and reproduction.

From a sociobiological point of view, human behaviors like being aggressive, helping others, choosing partners, and caring for children can all affect our health. For example, risky behaviors like drug use or violence might be seen as unhealthy versions of behaviors that were once useful for survival, like taking chances or competing with others. Also, the way people are grouped in society, such as being rich or poor, or having strong family ties can influence how easily they get food, medical help, and emotional support, which in turn affects both their body and mind.

Diagnostic Classification of Mental and Behavioral Disorders

The diagnostic classification of mental and behavioral disorders is a systematic way to identify, define, and organize different types of mental health conditions based on shared symptoms and patterns. Two widely used classification systems are:

- ICD (International Classification of Diseases) Developed by the World Health
 Organization (WHO), the ICD-11 includes a chapter on mental, behavioral, and
 neurodevelopmental disorders. It is used globally for diagnosing and tracking
 diseases, including mental illnesses.
- 2. **DSM** (**Diagnostic and Statistical Manual of Mental Disorders**) Published by the **American Psychiatric Association (APA)**, the current edition (DSM-5-TR) provides detailed criteria for diagnosing a wide range of mental disorders, including mood disorders, anxiety disorders, psychotic disorders, personality disorders, and more.

These systems categorize mental disorders into major groups based on observable symptoms, duration, and impact on functioning. For example:

Mood Disorders (e.g., Depression, Bipolar Disorder): Mood disorders are mental health conditions characterized by persistent disturbances in emotional state, affecting an individual's thoughts, behavior, and daily functioning. Depression involves prolonged sadness, loss of interest or pleasure, fatigue, changes in appetite or sleep, and low self-worth. Bipolar disorder, on the other hand, involves alternating episodes of depression and mania—a state of elevated mood, increased energy, impulsivity, and sometimes delusional thinking. These disorders often impair relationships, work performance, and overall quality of life. Treatment typically involves a combination of psychotherapy, lifestyle changes, and medications like antidepressants or mood stabilizers.

Anxiety Disorders (e.g., Generalized Anxiety, Panic Disorder): Anxiety disorders are characterized by excessive, persistent fear or worry that is disproportionate to actual threats. Generalized Anxiety Disorder (GAD) involves chronic worrying, restlessness, muscle tension, and difficulty concentrating. Panic Disorder features sudden and intense episodes of fear known as panic attacks, often accompanied by physical symptoms like heart palpitations, chest pain, and dizziness. These disorders can severely affect one's ability to function in social, occupational, or academic settings. Treatments may include cognitive-behavioral therapy (CBT), relaxation techniques, and anti-anxiety medications such as SSRIs or benzodiazepines.

Psychotic Disorders (e.g., Schizophrenia): Psychotic disorders involve a disconnection from reality, often characterized by hallucinations, delusions, disorganized thinking, and impaired insight. Schizophrenia, the most well-known psychotic disorder, typically emerges in early adulthood and affects thinking, emotional responsiveness, and behavior. Individuals may hear voices, believe in false ideas (delusions), or exhibit incoherent speech and social withdrawal. Treatment generally requires long-term care using antipsychotic medications, psychosocial interventions, and structured support systems, helping the individual manage symptoms and maintain functional living.

Neurodevelopmental Disorders (e.g., Autism, ADHD): Neurodevelopmental disorders originate in early childhood and affect brain development, leading to challenges in learning, communication, behaviour, or motor skills. Autism Spectrum Disorder (ASD) is marked by difficulties in social interaction, restricted interests, and repetitive behaviours. Attention-Deficit/Hyperactivity Disorder (ADHD) involves inattention, hyperactivity, and impulsivity that interfere with functioning or development. Early diagnosis and interventions such as behavioural therapies, educational support, and sometimes medications (like stimulants for ADHD) can significantly improve outcomes and quality of life.

Substance Use Disorders: Substance use disorders involve the compulsive use of drugs or alcohol despite harmful consequences. This includes addiction to substances like alcohol, opioids, stimulants, cannabis, or prescription medications. The disorder affects brain chemistry, decision-making, and behaviour, leading to tolerance, withdrawal symptoms, and social or occupational decline. It often co-occurs with other mental health issues like depression or anxiety. Treatment involves detoxification, counselling, relapse prevention strategies, and sometimes medication-assisted therapies (e.g., methadone, naltrexone) to manage cravings and withdrawal.

Personality Disorders: Personality disorders are enduring patterns of thinking, feeling, and behaving that deviate from cultural expectations and cause distress or impairment. These patterns are inflexible and often lead to difficulties in relationships and daily life. Examples include Borderline Personality Disorder, marked by emotional instability and fear of abandonment, and Antisocial Personality Disorder, characterized by disregard for others' rights and impulsive behaviour. Treatment can be challenging, but long-term psychotherapy—especially dialectical behaviour therapy (DBT) or cognitive therapy—can help individuals develop healthier patterns and coping strategies.

Self-Assessment Questions

- ➤ Which model of psychopathology explains mental illness as resulting from unconscious childhood conflicts and the dynamics of the id, ego, and superego?
- According to the behavioural model, how is abnormal behaviour acquired and maintained?
- ➤ What role do distort thinking patterns play in the cognitive model of psychopathology?
- ➤ How does the sociobiological perspective explain the link between risk-taking behaviors and health outcomes?

UNIT-2

Case History Taking and Mental Status Examination-Part I (Disorders of attention, perception, thought movement, Psych diagnosis of major Mental Disorders of the Adults and their treatment: Stress and Anxiety Disorders, and Schizophrenia)

A careful and structured approach is required for understanding and assessing mental health. One of the key tools in this process is **case history taking**, which involves gathering detailed information about a person's personal, medical, psychological, and social background. Alongside this, the **Mental Status Examination** (**MSE**) is used to evaluate a person's current psychological functioning through observation and interaction. These assessments help identify disturbances in attention, perception, thought, and behavior. This foundation is essential for the psychodiagnosis of major mental disorders in adults, such as stress-related disorders, anxiety disorders, and schizophrenia. Accurate diagnosis allows for appropriate treatment planning, which may include psychotherapy, medication, or a combination of both. This part of the study focuses on the initial steps in clinical assessment and introduces key adult mental disorders, highlighting their core features and treatment approaches.

Disorders of Attention

Attention is the cognitive process that allows individuals to focus selectively on specific stimuli while ignoring others. Disorders of attention are often seen in a wide range of psychiatric and neurological conditions and can impair a person's ability to function effectively.

Types of Attention Disorders:

- **Distractibility**: The inability to maintain focus due to irrelevant stimuli. It is commonly seen in **mania**, **ADHD**, and **delirium**.
- **Hypervigilance**: Excessive attention and alertness to all environmental stimuli, often seen in **anxiety disorders** or **post-traumatic stress disorder (PTSD).**
- Inattention: Difficulty sustaining attention, particularly seen in depression,
 schizophrenia, or cognitive decline.
- **Selective Attention Deficits**: Trouble focusing on one specific task or stimulus while ignoring others, often seen in **ADHD** and **organic brain syndromes**.

2. Disorders of Perception

Perception refers to the process by which sensory input is interpreted to form an understanding of the environment. Disorders in perception can lead to misinterpretation of reality or the experience of stimuli that do not exist.

Types of Perceptual Disturbances:

- Illusions: Misinterpretation of actual external stimuli. For example, seeing a shadow and believing it to be a person. Illusions are more likely in states of **fatigue**, **fear**, or **delirium**.
- **Hallucinations**: Perceptions that occur without an external stimulus. They are a hallmark of several psychiatric disorders.
 - Auditory Hallucinations: Hearing voices or sounds (most common in schizophrenia).
 - Visual Hallucinations: Seeing things that aren't there, often linked to delirium or organic brain disorders.
 - Olfactory and Gustatory Hallucinations: Smelling or tasting things without a stimulus, sometimes associated with temporal lobe epilepsy.
 - **Tactile Hallucinations**: Feeling sensations like bugs crawling on the skin, seen in **cocaine intoxication** or **psychosis**.
- **Depersonalization**: A feeling of detachment from oneself.
- **Derealization**: A sense that the external world is unreal. These are common in **anxiety** and **dissociative disorders.**

3. Disorders of Thought Movement (Stream of Thought)

Thought movement refers to the flow, rhythm, and pace of thinking. Disorders in this domain are common in both mood and psychotic disorders and are often assessed through a patient's speech patterns.

Types of Thought Movement Disorders

- **Flight of Ideas**: Rapid shifting from one topic to another with logical connections, often seen in **mania**.
- **Pressure of Speech**: Excessively fast speech that is difficult to interrupt, commonly found in **manic episodes**.
- Retardation of Thought: Slowed thinking and speech, frequently observed in major depression or dementia.
- **Circumstantiality**: Speech that is indirect and overly detailed but eventually gets to the point; often seen in **obsessive personalities**.
- **Tangentiality**: Answers that are only loosely related to the question and never reach the point, common in **schizophrenia**.

- **Thought Blocking**: Sudden stoppage in the flow of thought, where the person is unable to recall what they were saying. This is often seen in **psychotic disorders**.
- **Loosening of Associations**: Disorganized thought pattern with illogical connections between ideas, typical in **schizophrenia**.
- **Neologisms**: Creation of new, meaningless words by combining syllables, often found in **severe psychosis**.
- Clang Associations: Speech in which words are chosen for their sound rather than meaning, commonly rhyming or punning, observed in manic states.

Psych diagnosis and Treatment of Major Mental Disorders in Adults

Psychodiagnosis refers to the process of assessing psychological symptoms, identifying mental disorders, and understanding the individual's emotional, cognitive, and behavioral functioning. It involves:

Case History Taking: This involves gathering detailed information about the patient's personal, medical, psychological, and family history. It helps understand the background and contributing factors to the mental condition.

Mental Status Examination (MSE): MSE is a structured assessment of a patient's current mental functioning, including appearance, behavior, mood, thought, and cognition. It provides a snapshot of psychological status at the time of evaluation.

Clinical Interviews: These are purposeful conversations between clinician and client to explore symptoms, experiences, and concerns. They can be structured, semi-structured, or unstructured.

Psychometric Testing: Standardized tools are used to assess mental abilities, personality traits, and symptoms. These help in diagnosis, treatment planning, and tracking progress.

Observation: The clinician observes the patient's behavior, speech, mood, and interactions during sessions. It provides non-verbal and contextual information for assessment.

Diagnostic Criteria (DSM-5 / ICD-11): These are standardized manuals used to classify and diagnose mental disorders based on specific symptom patterns. Diagnostic and Statistical Manual (DSM-5) is published by the APA; International Classification of Diseases (ICD-11) by the WHO.

Stress and Anxiety Disorders

Anxiety disorders are characterized by excessive fear, worry, or nervousness that affects daily life. They are among the most common mental health conditions in adults.

Types of Anxiety and Stress-Related Disorders

- Generalized Anxiety Disorder (GAD): Persistent and excessive worry about everyday events.
- Panic Disorder: Sudden episodes of intense fear with physical symptoms like palpitations, dizziness, or chest pain.
- **Phobias**: Irrational fear of specific objects or situations (e.g., heights, animals).
- Social Anxiety Disorder: Fear of social situations due to embarrassment or judgment.
- Obsessive-Compulsive Disorder (OCD): Repetitive thoughts (obsessions) and behaviors (compulsions).
- **Post-Traumatic Stress Disorder (PTSD)**: Psychological distress following traumatic experiences.

• Acute Stress Disorder: Short-term anxiety and dissociation after a trauma.

Psych diagnosis of anxiety disorders

It involves a comprehensive assessment using multiple methods to ensure an accurate diagnosis. Clinical interviews, such as the Structured Clinical Interview for DSM-5 (SCID-5), are commonly used to systematically evaluate symptoms based on established diagnostic criteria. In addition to interviews, self-report questionnaires help quantify symptom severity and identify specific types of anxiety disorders. Observation and behavioral assessment during clinical sessions also offer valuable insights into the patient's anxiety-related behaviors and coping mechanisms. Finally, it is crucial to rule out any underlying medical conditions such as thyroid dysfunction or cardiac issues that may mimic or exacerbate anxiety symptoms.

Treatment of anxiety disorders

Psychotherapy: CBT is the most effective therapy for anxiety, helping individuals challenge irrational thoughts; Exposure Therapy and EMDR are also used for reducing avoidance and processing trauma.

Pharmacotherapy: SSRIs are first-line medications for anxiety; benzodiazepines are used short-term, and beta-blockers help with physical symptoms like performance anxiety.

Lifestyle and Support: Stress reduction through yoga, meditation, and support groups, along with good sleep and exercise, enhance recovery and emotional well-being.

Schizophrenia

Schizophrenia is a severe and chronic mental disorder that affects how a person thinks, feels, and behaves. It often involves a loss of contact with reality (psychosis), leading to significant social and occupational dysfunction.

Types of Symptoms in Schizophrenia

- **Positive Symptoms:** Hallucinations (usually auditory), delusions, and disorganized speech or behaviour.
- Negative Symptoms: Lack of motivation, reduced emotional expression, and social withdrawal.
- Cognitive Symptoms: Impaired attention, memory, and executive functioning, making daily tasks difficult.

Psych diagnosis of Schizophrenia: Diagnosis involves a thorough clinical evaluation based on criteria from DSM-5 or ICD-11. Clinical interviews, especially the SCID-5, are essential for identifying psychotic symptoms and distinguishing schizophrenia from other mental health conditions. Observations of behaviour and speech patterns during sessions provide additional clues. Neuropsychological tests may help assess cognitive deficits, and it's important to rule out substance use, neurological disorders, or other medical conditions that can mimic psychosis.

Treatment of Schizophrenia

- Pharmacotherapy: Antipsychotics are the first-line treatment for schizophrenia; typical
 ones include Haloperidol and Chlorpromazine, while atypical options like Risperidone,
 Olanzapine, and Clozapine are used for fewer side effects or treatment-resistant cases.
 Regular monitoring is essential to manage side effects such as weight gain, drowsiness, or
 movement-related issues.
- **Psychosocial Interventions**: These include psychoeducation for the patient and family to understand the illness, along with therapies like social skills training, cognitive remediation, and supported employment to improve functioning and quality of life.
- **CBT for Psychosis** (**CBTp**): CBTp helps patients challenge and reframe delusional beliefs, cope with hallucinations, and reduce distress associated with symptoms.

• **Hospitalization (if necessary)**: In severe cases, hospitalization ensures safety, stabilizes symptoms, and helps with medication management, especially when there's risk of harm or non-compliance.

Self-Assessment Questions:

- ➤ What key components are involved in case history taking and the Mental Status Examination (MSE) during the psychodiagnosis process?
- ➤ Which thought movement disorders are typically seen in schizophrenia and mania, and how do they affect communication?
- ➤ What are the common symptoms and types of anxiety disorders, and how are they typically diagnosed and treated?
- ➤ What are the core symptoms of schizophrenia, and how do pharmacotherapy and psychosocial interventions help in its management?

UNIT-3

Case History Taking and Mental Status Examination-Part II

(Affective Disorders, Psychosomatic Disorders, Personality Disorders and Substance abuse) Affective Disorders, Psychosomatic Disorders, Personality Disorders, and Substance Abuse represent significant categories within the spectrum of mental health conditions, each with distinct features, causes, and treatment approaches. Affective Disorders, also known as mood disorders, primarily involve disturbances in emotional state, such as depression and bipolar disorder, affecting a person's overall functioning and well-being. Psychosomatic Disorders highlight the deep connection between the mind and body, where psychological stress leads to physical symptoms without a clear medical cause. Personality Disorders are enduring patterns of thinking, feeling, and behaving that deviate markedly from cultural expectations and lead to significant distress or impairment. Substance Abuse involves the harmful or hazardous use of psychoactive substances, including alcohol and drugs, often leading to addiction and a wide range of physical, psychological, and social problems. Understanding these disorders is essential for accurate diagnosis, effective intervention, and holistic mental health care.

Affective Disorders

Affective disorders, also known as mood disorders, are characterized by persistent disturbances in a person's emotional state, significantly affecting thinking, behavior, and overall functioning. Common conditions include **Major Depressive Disorder (MDD)** and **Bipolar Disorder.**

Types of Symptoms in Affective Disorders

- **Depressive Symptoms:** Persistent sadness, loss of interest or pleasure, fatigue, feelings of worthlessness, and suicidal ideation.
- Manic Symptoms (in Bipolar Disorder): Elevated or irritable mood, inflated selfesteem, decreased need for sleep, racing thoughts, and risky behavior.
- **Mixed Features:** Simultaneous symptoms of mania and depression, often complicating diagnosis and treatment.

Psych diagnosis of Affective Disorders: Diagnosis involves comprehensive clinical interviews based on DSM-5 or ICD-11 criteria, including tools like the **Hamilton Depression Rating Scale (HDRS)** or **Mood Disorder Questionnaire (MDQ).** Clinicians assess mood, sleep patterns, cognitive distortions, energy levels, and suicidal risk. Family history and life events are considered, and medical causes like thyroid dysfunction must be ruled out.

Treatment of Affective Disorders

- **Pharmacotherapy:** Antidepressants (e.g., SSRIs like Fluoxetine) for depression and mood stabilizers (e.g., Lithium, Valproate) or antipsychotics for bipolar disorder.
- **Psychotherapy:** CBT and Interpersonal Therapy (IPT) are effective in treating depressive symptoms and preventing relapse.
- **Lifestyle Management:** Sleep hygiene, physical activity, and structured routines.
- **Inpatient Care:** Required in cases of severe depression with suicidality or manic episodes with psychotic features.

Psychosomatic Disorders

Psychosomatic disorders manifest as physical symptoms that are significantly influenced by psychological factors. These symptoms often lack a fully explained medical cause but are real and distressing for the individual.

Types of Symptoms in Psychosomatic Disorders

- **Somatic Symptoms:** Chronic pain, fatigue, gastrointestinal issues, or cardiovascular complaints without organic pathology.
- **Psychological Distress:** High levels of anxiety or depression often accompany the physical symptoms.

• **Functional Impairment:** Reduced ability to perform daily tasks despite normal medical investigations.

Psychodiagnosis of Psychosomatic Disorders: Diagnosis is made through clinical interviews, detailed medical and psychiatric history, and ruling out medical conditions. Tools like the **Patient Health Questionnaire-15 (PHQ-15)** or **Somatic Symptom Scale (SSS-8)** may be used. Collaboration between mental health professionals and physicians is key.

Treatment of Psychosomatic Disorders

- **Psychotherapy:** CBT is effective in altering maladaptive thoughts about illness and managing health anxiety.
- **Pharmacotherapy:** Antidepressants may help if symptoms are linked to depression or anxiety.
- **Psychoeducation and Stress Management:** Teaching coping strategies, relaxation techniques, and emotional awareness.
- **Multidisciplinary Approach:** Coordination between psychiatrists, psychologists, and general physicians.

Personality Disorders

Personality disorders are enduring patterns of inner experience and behavior that deviate markedly from cultural expectations, are pervasive and inflexible, and cause significant distress or impairment.

Types of Symptoms in Personality Disorders

- Cluster A (Odd/Eccentric): Paranoid, Schizoid, Schizotypal
- Cluster B (Dramatic/Emotional): Borderline, Narcissistic, Antisocial, Histrionic
- Cluster C (Anxious/Fearful): Avoidant, Dependent, Obsessive-Compulsive Symptoms often include interpersonal conflicts, emotional dysregulation, impulsivity, and distorted self-image.

Psychodiagnosis of Personality Disorders: Diagnosis requires long-term observation of behavior patterns across settings, using clinical interviews and validated tools such as the Structured Clinical Interview for DSM-5 Personality Disorders (SCID-5-PD) or Minnesota Multiphasic Personality Inventory (MMPI-2). It's important to differentiate traits from disorders and rule out co-occurring conditions.

Treatment of Personality Disorders

• **Psychotherapy:** Long-term therapies like Dialectical Behavior Therapy (DBT) for Borderline Personality Disorder or Schema Therapy are most effective.

- **Pharmacotherapy:** Used symptomatically-SSRIs for depression/anxiety, mood stabilizers for impulsivity.
- Group Therapy and Social Skills Training: Help improve interpersonal relationships and emotional awareness.
- **Crisis Management:** In severe cases with self-harm or aggression, hospitalization may be needed for safety.

Substance Use Disorders (SUDs)

Substance Use Disorders involve the problematic use of alcohol, drugs, or other substances that lead to significant impairment, health risks, and loss of control over use.

Types of Symptoms in Substance Use Disorders

- **Behavioral Symptoms:** Craving, continued use despite harm, neglect of responsibilities.
- Physiological Symptoms: Tolerance, withdrawal, and physical health complications.

• **Psychiatric Symptoms:** Mood swings, aggression, anxiety, depression, or psychosis related to intoxication or withdrawal.

Psychodiagnosis of Substance Use Disorders: Diagnosis is based on DSM-5 criteria, focusing on the pattern and consequences of substance use. Tools like the **Alcohol Use Disorders Identification Test (AUDIT), Drug Abuse Screening Test (DAST),** and urine toxicology help in assessment. A detailed history of substance type, duration, and context is critical.

Treatment of Substance Use Disorders

- **Detoxification:** Medical supervision for managing withdrawal symptoms, especially for alcohol, opioids, or benzodiazepines.
- **Pharmacotherapy:** Medications like Naltrexone, Methadone, or Disulfiram may support recovery.
- **Psychotherapy:** Motivational Interviewing, Relapse Prevention Therapy, and CBT help build insight and coping skills.
- **Rehabilitation Programs:** Residential treatment, 12-step programs (e.g., Alcoholics Anonymous), and long-term follow-up support sobriety.
- Family and Community Support: Essential for relapse prevention and social reintegration.

Self-Assessment Questions:

- ➤ What are the key differences between depressive and manic symptoms in affective disorders, and how can these differences impact diagnosis and treatment?
- ➤ How do psychosomatic disorders illustrate the relationship between psychological factors and physical health, and what tools are commonly used for their diagnosis?
- ➤ Identify and briefly describe the three clusters of personality disorders. How does long-term behavioral observation aid in their diagnosis?
- Explain the role of psychotherapy and pharmacotherapy in the treatment of substance use disorders. Why is a multidisciplinary approach often necessary?

BLOCK-2 MENTAL DISORDER OF CHILDREN AND THEIR TREATMENT

Learning Objectives

Here are the learning objectives for this block:

- Understand the different types of developmental and behavioral disorders in children.
- Identify signs and symptoms of intellectual disabilities, learning disorders, and ADHD.
- Explore characteristics and challenges of children on the autism spectrum.
- Recognize the psychological basis of childhood fears, phobias, and conduct issues.
- Examine causes and consequences of aggressive behaviors like bullying.
- Understand serious behavioral problems such as truancy and abusive conduct.
- Learn intervention techniques and treatment approaches for child mental health disorders.

Learning Outcomes

Here are the learning outcomes for this block:

- Distinguish between various mental disorders commonly diagnosed in children.
- Identify behavioral and emotional symptoms in children requiring clinical attention.
- Assess and interpret developmental delays and neurodivergent behaviors.
- Analyze conduct disorders and propose behavior modification strategies.
- Design appropriate intervention plans for children with ADHD, autism, and learning disabilities.
- Respond to severe behavioral issues like violence or truancy with psychological insight.
- Implement treatment strategies and collaborate with caregivers and educators in managing child psychopathology.

UNIT-1

Mental Disorders of Children and Their Treatment- Part I: (Mental Retardation, Learning Disability, Attention Deficit Disorders and Hyperactivity, Autism)

Mental disorders in children present unique challenges, as they often affect critical aspects of development, including cognition, behavior, social interaction, and emotional regulation. Early identification and intervention are essential to support a child's growth and potential. Disorders loke Mental Retardation (now commonly referred to as Intellectual Disability), Learning Disabilities, Attention Deficit Disorders and Hyperactivity (ADHD), and Autism Spectrum Disorder (ASD) can significantly impact a child's academic performance, interpersonal relationships, and overall quality of life. Each disorder presents distinct characteristics, from delays in intellectual functioning to difficulties with concentration, impulsivity, or social communication. Understanding their symptoms, causes, diagnostic criteria, and evidence-based treatment options is vital for parents, educators, and mental health professionals to create supportive environments and effective care strategies for affected children.

Mental Retardation (Intellectual Disability)

Mental Retardation, now more appropriately termed Intellectual Disability (ID), is a neurodevelopmental disorder characterized by significant limitations in both intellectual functioning and adaptive behavior, which begin during the developmental period, usually before the age of 18. Intellectual functioning refers to general mental capacity, such as learning, reasoning, problem-solving, and abstract thinking, while adaptive behavior involves the skills needed for daily living, including communication, social participation, and independent functioning.

Causes: The severity of ID is classified into four levels based on the extent of cognitive and functional impairment i.e., mild, moderate, severe, and profound. Common causes include genetic conditions (e.g., Down syndrome, Fragile X syndrome), prenatal factors (e.g., maternal infections, substance exposure), perinatal complications (e.g., birth trauma, premature birth), and postnatal factors (e.g., infections, head injury, environmental deprivation).

Diagnosis: Diagnosis involves clinical evaluation using standardized IQ tests (such as the Wechsler Intelligence Scale for Children) and assessments of adaptive behavior through tools like the Vineland Adaptive Behavior Scales. It also includes a thorough developmental history and ruling out other mental or physical health conditions.

Treatment: Treatment and intervention focus on enhancing the child's quality of life and functioning. This includes special education, speech and occupational therapy, behavioral interventions, and family counseling. Early intervention programs are particularly effective in improving developmental outcomes. A multidisciplinary approach involving educators, psychologists, speech therapists, and physicians is essential for comprehensive support and care.

Learning Disability

Learning Disability (LD) refers to a group of neurodevelopmental disorders that affect a child's ability to acquire, process, and express information effectively, despite having average or above-average intelligence. These difficulties are specific, persistent, and not primarily due to intellectual disability, sensory impairments, or inadequate schooling. The most common types include Dyslexia (reading), Dyscalculia (mathematics), and Dysgraphia (writing).

Causes: The causes of LD are multifactorial, including genetic predisposition, neurobiological factors, prenatal and perinatal complications, and environmental influences like early language deprivation. LD often runs in families, indicating a strong hereditary component.

Diagnosis: Diagnosis is typically made through psychoeducational evaluations, which assess discrepancies between intellectual ability and academic achievement. Standardized tests like the Woodcock-Johnson Tests of Achievement or Wide Range Achievement Test (WRAT) are used, along with cognitive testing and classroom observations. It is crucial to rule out sensory deficits and emotional or environmental causes.

Treatment: Treatment involves individualized education plans (IEPs), remedial instruction, and academic accommodations. Multisensory teaching methods and assistive technologies are often used to support learning. Collaboration between teachers, special educators, psychologists, and parents is essential. Early identification and intervention can significantly improve outcomes.

Attention Deficit Disorders and Hyperactivity (ADHD)

Attention-Deficit/Hyperactivity Disorder (ADHD) is a neurodevelopmental disorder characterized by a persistent pattern of inattention, hyperactivity, and/or impulsivity that interferes with functioning or development. It typically begins in childhood and may continue into adolescence and adulthood.

Causes: ADHD has a strong genetic basis but may also result from neurobiological factors, such as abnormalities in brain structure and neurotransmitter activity. Prenatal exposure to toxins, low birth weight, and early psychosocial adversity are also linked to its development. Diagnosis: Diagnosis is clinical and based on criteria from DSM-5, which includes observing symptoms across settings (home, school, etc.) for at least six months. Tools like the Conners' Rating Scales or Vanderbilt Assessment Scales aid in diagnosis. Reports from parents,

Treatment: Treatment is multimodal and includes behavioral therapy, parent training, and educational interventions. Pharmacological treatment is used most commonly with stimulant medications like Methylphenidate or Amphetamines—is often effective. Support from teachers and structured environments helps improve attention and reduce impulsivity.

teachers, and behavioral observations are integral to assessment.

Autism Spectrum Disorder (ASD)

Autism Spectrum Disorder (ASD) is a neurodevelopmental disorder marked by persistent challenges in social communication and interaction, along with restricted and repetitive patterns of behavior, interests, or activities. The symptoms vary widely in severity, leading to the term "spectrum."

Causes: ASD is believed to arise from a combination of genetic factors and environmental influences. Mutations in certain genes and prenatal factors such as maternal infections, advanced parental age, or exposure to pollutants have been associated with increased risk.

Diagnosis: Diagnosis is based on behavioral assessments and developmental history, using tools like the Autism Diagnostic Observation Schedule (ADOS) and the Autism Diagnostic Interview-Revised (ADI-R). Screening tools such as the Modified Checklist for Autism in Toddlers (M-CHAT) are used in early childhood. Observation across multiple contexts is critical.

Treatment: Treatment focuses on improving communication, behavior, and social skills. This includes Applied Behavior Analysis (ABA), speech and language therapy, occupational therapy, and social skills training. Special education services and structured support in schools are essential. In some cases, medications are used to manage associated symptoms like anxiety, irritability, or hyperactivity. Early intervention significantly enhances long-term developmental outcomes.

Self-Assessment Questions:

- ➤ Define Intellectual Disability (ID) and explain its major causes and levels of severity.
- ➤ Differentiate between Learning Disabilities and Intellectual Disability. What are the common types of Learning Disabilities and how are they diagnosed?
- ➤ What are the core symptoms of Attention-Deficit/Hyperactivity Disorder (ADHD), and what approaches are used in its diagnosis and treatment?
- ➤ Describe the main features of Autism Spectrum Disorder (ASD). How does early intervention impact the developmental outcomes of children with ASD?

UNIT-2

Mental Disorders of Children and Their Treatment-Part II

(Fears and Phobias, Conduct disorders: Bullying, physical Aggression)

Fears and phobias in children manifest as intense, irrational reactions to specific objects or situations, leading to significant distress and avoidance that can hinder everyday activities and social development. Conduct disorders marked by bullying and physical aggression involve persistent, antisocial behaviors where children intentionally harm or intimidate others, disrupting peer relationships and creating a hostile environment. Both sets of conditions require early detection and targeted interventions to support healthy emotional regulation and to promote positive social interactions, laying the foundation for better long-term outcomes.

Fears and Phobias

Causes: Fears and phobias can develop through a combination of genetic predisposition, learned experiences (such as witnessing a traumatic event), and environmental factors. Specific phobias may also arise from negative conditioning, where an initially neutral stimulus becomes associated with a distressing event.

Diagnosis: Diagnosis is based on a comprehensive clinical evaluation including structured interviews and self-report questionnaires that assess the intensity, duration, and impact of the fear or phobia. Clinicians use criteria from the DSM-5 to differentiate specific phobias from normal fear responses, ensuring that the condition causes significant distress or impairment.

Treatment: Treatment often focuses on Cognitive Behavioral Therapy (CBT), particularly Exposure Therapy, which involves gradual and systematic exposure to the feared stimulus to reduce anxiety. In some cases, medications such as beta-blockers or benzodiazepines may be used for short-term symptom relief, alongside psychoeducation to help individuals understand and manage their anxiety.

Conduct Disorders: Bullying and Physical Aggression

Causes: The development of conduct disorders with features such as bullying and physical aggression is multifactorial. Contributing factors include genetic predispositions, neurobiological differences, and environmental influences such as exposure to violence, inconsistent parenting practices, and adverse family dynamics. Peer pressure and negative social influences further exacerbate these behaviors, while a lack of empathy—sometimes evident in children with limited prosocial emotions—can intensify the severity of bullying and aggression.

Diagnosis: Diagnosis involves a comprehensive clinical evaluation, including detailed behavioral assessments, structured interviews with the child and caregivers, and the use of standardized diagnostic tools like the Child Behavior Checklist (CBCL). Clinicians assess the frequency, intensity, and impact of bullying and aggressive behaviors across multiple settings (e.g., home, school) to differentiate conduct disorder from other behavioral issues. It is also essential to rule out co-occurring conditions such as Attention Deficit Disorders or mood disorders that might contribute to these behaviors.

Treatment and Intervention: Effective treatment of conduct disorders focusing on bullying and physical aggression requires a multimodal approach. Behavioral interventions, such as cognitive-behavioral therapy (CBT) and anger management training, help children recognize the consequences of their actions and develop more adaptive coping strategies. Family therapy and parent training programs are crucial in creating consistent and supportive home environments, while school-based interventions promote positive peer interactions and conflict resolution skills. In severe cases, structured residential programs or multisystemic therapy (MST) may be necessary to address the complex interplay of individual, familial, and social factors contributing to the disorder.

Self-Assessment Questions

➤ What are the primary factors that contribute to the development of fears and phobias in children, and how do learned experiences and environmental influences play a role?

- ➤ Which diagnostic methods and tools are used to differentiate specific phobias from normal fear responses in children?
- ➤ What treatment approaches are commonly used for managing fears and phobias in children, and how does Exposure Therapy help reduce anxiety?
- ➤ Identify the key contributing factors to conduct disorders characterized by bullying and physical aggression, and explain how environmental influences may exacerbate these behaviors?

UNIT-3

Mental Disorders of Children and Their Treatment-Part III

[Emotionally or physically abusive behaviours (wielding deadly weapon, or forcing sex), Truancy from home or school]

Severe behavioral disturbances in children can have profound impacts on their development and safety. Issues such as emotionally and physically abusive behaviors, manifested in actions like wielding deadly weapons or engaging in forced sexual activities, and patterns of truancy from home or school. These challenges not only disrupt the child's personal and social life but also pose significant risks to their overall well-being and that of those around them. Early identification and comprehensive intervention are essential to mitigate these risks, facilitate rehabilitation, and promote improved functioning.

Emotionally or Physically Abusive Behaviors

Severe abusive behaviors in children includes acts that intentionally inflict emotional or physical harm on others. These may include wielding deadly weapons or engaging in forced sexual activities. Such behaviors are not only a sign of profound emotional dysregulation but also indicate a significant deviation from normative social and moral development.

Causes and Contributing Factors

The origins of these behaviors are multifactorial. Contributing factors may include:

• Exposure to Violence: Children who witness domestic violence or community violence may internalize aggressive behaviors.

- **Traumatic Experiences:** Early experiences of abuse or neglect can disrupt normal emotional development.
- Family Dynamics: Dysfunctional family environments, including inconsistent discipline, lack of parental supervision, or modeling of aggressive behavior, play a critical role.
- **Neurobiological Factors:** Genetic predispositions and brain development abnormalities can influence impulse control and emotional regulation.

Diagnosis and Assessment

Evaluating severe abusive behaviors requires a thorough clinical assessment that includes:

• **Detailed Case History:** Information on family background, exposure to trauma, and previous behavioral patterns.

- **Structured Interviews and Observations:** Tools like the Child Behavior Checklist (CBCL) and direct observation in various settings (home, school) are utilized.
- **Risk Assessment:** Evaluating the immediate risk to the child and others, including the potential for further harm.

Treatment and Intervention:

Effective treatment for children exhibiting abusive behaviors involves a multimodal approach:

- **Behavioral Therapy:** Cognitive Behavioral Therapy (CBT) is adapted to help children recognize and alter harmful thought patterns and behaviors.
- **Family Therapy:** Involving family members in therapy sessions helps address dysfunctional dynamics and improve communication and parenting strategies.
- **Crisis Intervention:** In cases of imminent danger, temporary residential treatment or secure placement may be necessary.
- **Multidisciplinary Support:** Collaboration between mental health professionals, educators, and social services ensures a comprehensive treatment plan that addresses both individual and systemic issues.

Truancy from Home or School

Truancy is characterized by a pattern of unexcused, chronic absence from school or home, which can be symptomatic of deeper emotional or behavioral issues. Children who exhibit truancy may disengage from structured environments due to factors such as low academic motivation, peer influence, or unresolved psychological distress.

Causes and Contributing Factors:

Several factors can lead to truancy, including:

- **Family Issues:** Parental neglect, domestic conflict, or a lack of supervision can contribute to a child's decision to skip school.
- Academic Difficulties: Learning disabilities, intellectual challenges, or negative experiences with educators can discourage attendance.
- **Peer Influence:** Association with delinquent peer groups or social rejection at school may push children to avoid formal settings.
- **Mental Health Issues:** Underlying conditions such as depression, anxiety, or conduct disorders often manifest as truancy.

Diagnosis and Assessment

Diagnosing truancy involves an evaluation of both behavioral and environmental factors:

- **Behavioral Assessment:** School records, teacher reports, and direct interviews help in understanding the frequency and context of truancy.
- **Psychosocial Evaluation:** Assessing the child's family situation, academic performance, and social interactions is crucial.
- Screening for Comorbid Conditions: It is important to rule out underlying mental
 health issues like ADHD, anxiety disorders, or mood disorders that may contribute to
 school avoidance.

Treatment and Intervention

Interventions for truancy focus on re-engaging the child with their educational environment and addressing the root causes:

- **Educational Interventions:** Individualized education plans (IEPs), tutoring, and alternative schooling options can help accommodate the child's learning needs.
- **Behavioral Therapy:** Interventions such as CBT and motivational interviewing assist in reshaping negative attitudes toward school and building adaptive coping strategies.
- Family and Community Support: Parent training programs and community-based initiatives can foster a supportive environment that emphasizes the importance of education.
- Collaboration with Schools: Coordination with educational authorities to monitor attendance and provide supportive resources is essential.

Self-Assessment Questions

- ➤ What are the key factors that contribute to emotionally or physically abusive behaviors in children?
- ➤ Which diagnostic components are essential when evaluating severe abusive behaviors in children?
- ➤ What multimodal treatment strategies are recommended for children who exhibit abusive behaviors?
- What environmental and individual factors are associated with truancy from home or school?

BLOCK-3 PRINCIPLES AND PRACTICE OF YOGIC COUNSELLING

Learning Objectives

Here are the learning objectives for this block:

- Understand the fundamental principles and approaches to counselling.
- Explore how individualized yogic counselling can bring about attitudinal change.
- Learn about the psychological and yogic approaches for managing emotional distress.
- Study the integration of Yoga Psychology into therapeutic practices.
- Identify the role of yogic practices in enhancing emotional and physical health.
- Understand the philosophy and practical application of Karma Yoga.
- Gain knowledge of the psychophysiological effects of yogic techniques like Pranayama, Shatkarma, Bandhas, Mudras, and Meditation.

Learning Outcomes

Here are the learning outcomes for this block:

- Describe the principles, nature, and methods of counselling from a yogic viewpoint.
- Apply yogic counselling techniques to help individuals develop healthier attitudes.
- Assess emotional issues such as conflict and frustration using both psychological and yogic methods.
- Integrate Yoga Psychology into counselling sessions for personal adjustment and growth.
- Explain the concept and benefits of Karma Yoga as a tool for mental relaxation.
- Identify the therapeutic effects of yogic practices on the mind-body system.
- Recommend specific yogic practices for improving mental clarity, emotional resilience, and physical wellness.

UNIT-1

Introduction to Counselling

(Introduction to counselling, nature, approaches and challenges; Attitude change towards yoga through individualized counselling)

Counselling is a collaborative and client-centered process that aims to help individuals explore their thoughts, emotions, and behaviors to overcome personal challenges and improve overall well-being. It involves a trained professional providing support, guidance, and strategies to enable clients to gain insight into their issues, develop coping skills, and make positive changes in their lives. Counselling can address a wide range of concerns from everyday stress and relationship difficulties to more complex mental health challenges promoting personal growth, self-awareness, and resilience.

Nature of Counselling

Counselling is a professional helping relationship that revolves around understanding, supporting, and empowering the client. Its nature is defined by several core characteristics that ensure the effectiveness and integrity of the process:

1. Client-Centered Counselling: At the heart of counselling is the belief that each individual is unique and holds the capacity for self-growth and self-understanding. A client-centered approach means the counsellor prioritizes the client's perspective, values, and emotional needs.

- The counsellor does not impose their own opinions but facilitates an environment where the client feels heard and respected.
- This approach fosters autonomy, helping clients to arrive at their own decisions.
- Carl Rogers, a key proponent, emphasized unconditional positive regard, empathy, and genuineness as crucial elements of a client-centered relationship.
- **2. Goal-Oriented Counselling:** While counselling offers emotional support, it is not just about "talking things out." It is a purposeful and structured process aimed at achieving specific outcomes.
 - These goals may involve resolving personal conflicts, overcoming anxiety, improving relationships, or developing coping strategies.
 - The counsellor and client collaboratively set these goals early in the process, ensuring direction and progress.
 - Progress is often reviewed and adjusted to meet evolving needs.

- **3.** Confidential and Ethical Counselling: Confidentiality is a cornerstone of the counselling relationship. It creates a safe space for clients to share their thoughts without fear of judgment or disclosure.
 - Counsellors are bound by professional ethical codes (such as those from the APA or ACA) to maintain confidentiality, with only a few exceptions (e.g., risk of harm to self or others).
 - Ethical practice includes informed consent, respecting client autonomy, avoiding dual relationships, and maintaining professional boundaries.
 - Trust, once established, becomes the foundation for deeper emotional work and healing.
- **4. Supportive and Empathetic Counselling:** Counselling requires a deep level of empathy, being able to understand and feel what the client is experiencing without judgment.
 - The counsellor offers emotional support, validation, and reassurance, which promotes a healing and trusting environment.
 - Active listening techniques, such as paraphrasing and summarizing, are used to ensure that the client feels understood.

- This support helps the client explore painful issues, manage emotions, and build resilience.
- **5. Developmental Counselling:** Counselling is not only remedial but also developmental. It helps clients understand themselves better and supports their growth across various stages of life.
- It can be preventive by preparing individuals for future challenges or transitions (like adolescence, career changes, or aging).
- It also helps people enhance their emotional intelligence, interpersonal skills, and decision-making capabilities.
- The developmental nature of counselling is especially evident in educational and career counselling, where the focus is on nurturing potential.

Approaches to counselling

There are several theoretical frameworks or approaches to counselling, each with unique techniques and perspectives:

• **Psychodynamic Approach:** The psychodynamic approach to counselling is rooted in the theories of Sigmund Freud and emphasizes the influence of the unconscious mind and

early childhood experiences on current behavior. It focuses on bringing unconscious conflicts, often formed during childhood, into conscious awareness so they can be explored and resolved. Through techniques such as free association, dream analysis, and interpretation, clients gain insight into how repressed emotions and unresolved past experiences shape their present thoughts, feelings, and actions. The therapeutic relationship itself becomes a key space for examining these patterns, particularly through the concept of transference.

• Humanistic Approach: The humanistic approach centers on the individual's inherent potential for growth, emphasizing self-awareness, personal responsibility, and self-actualization. This perspective, championed by Carl Rogers through Person-Centered Therapy, values the client as the expert in their own life and views each person as capable of making positive changes when provided with the right conditions—genuineness, empathy, and unconditional positive regard. Rather than focusing on pathology or dysfunction, the humanistic approach encourages clients to explore their feelings, find meaning, and move toward personal fulfillment in a supportive, non-directive environment.

- Cognitive-Behavioral Therapy (CBT): Cognitive-Behavioral Therapy (CBT) is a structured, short-term approach that focuses on identifying and changing distorted or negative thought patterns that lead to maladaptive behaviors and emotional distress. Based on the idea that thoughts, feelings, and behaviors are interconnected, CBT helps individuals challenge irrational beliefs and replace them with more balanced, realistic ones. This approach is practical and goal-oriented, using techniques like cognitive restructuring, behavioral experiments, and skill training. CBT is widely used and extensively researched, especially effective for treating conditions such as anxiety, depression, phobias, and obsessive-compulsive disorder.
- **Behavioral Approach:** The behavioral approach is grounded in principles of learning theory, including classical and operant conditioning. It focuses on observable behavior rather than internal mental states, with the aim of replacing maladaptive behaviors with more desirable ones through reinforcement, punishment, and modeling. Techniques such as systematic desensitization, token economies, and behavior modification plans are commonly used in this approach. It is particularly effective in addressing specific issues

such as phobias, addictions, developmental disorders, and behavioral problems in children, where clear behavior change is the primary goal.

- Solution-Focused Brief Therapy (SFBT): Solution-Focused Brief Therapy (SFBT) is a future-oriented, short-term counselling approach that concentrates on finding practical solutions rather than analyzing problems. It emphasizes the client's existing strengths, resources, and successes, guiding them to envision their preferred future and take steps toward it. Therapists ask targeted questions like "What's working?" and "What would be different if this problem was solved?" to help clients identify goals and recognize exceptions to the problem. SFBT is especially useful in contexts where time is limited and rapid progress is needed, such as in school counselling or crisis intervention.
- Integrative or Eclectic Approach: The integrative or eclectic approach to counselling involves blending techniques and concepts from multiple theoretical frameworks to best suit the unique needs of each client. Rather than adhering to one rigid model, the counsellor tailors the therapeutic process by drawing on methods from psychodynamic, cognitive-behavioral, humanistic, and other approaches depending on the client's presenting issues, personality, and goals. This flexible and adaptive method recognizes that no single approach works for everyone, and it allows for a more personalized, holistic form of therapy that respects the complexity of human experiences

Challenges in Counselling

Counsellors face various challenges in their professional practice, including:

- **Resistance from Clients**: Some clients may be unwilling or hesitant to open up, which can hinder progress.
- Cultural and Language Barriers: Differences in cultural values, norms, and language can affect understanding and communication.
- Ethical Dilemmas: Balancing confidentiality with legal or safety obligations can be complex.
- **Emotional Burnout**: Continuous exposure to clients' trauma or stress can lead to compassion fatigue or burnout in counsellors.
- Lack of Resources: In some settings, there may be limited tools, time, or institutional support for effective counselling.

• Stigma Around Mental Health: Social attitudes and stigma may discourage people from seeking help, making engagement difficult.

Attitude change towards yoga through individualized counselling

Individualized counselling is a personalized and client-centered approach that plays a significant role in facilitating attitude change toward yoga, especially for individuals who may be skeptical, disinterested, or unaware of its benefits. By focusing on the unique needs, experiences, and mindset of the individual, this method helps to uncover the psychological and emotional factors that influence their perceptions of yoga. The goal is to create awareness, correct misconceptions, and gradually develop a positive attitude through empathetic communication and motivational techniques.

At the heart of individualized counselling lies active listening and rapport-building, which allows the counsellor to understand the client's lifestyle, cultural beliefs, health status, and prior experiences with yoga or similar practices. Some individuals may associate yoga with rigid postures or religious undertones, while others might doubt its relevance or effectiveness. Through a non-judgmental and supportive dialogue, the counsellor gently explores and challenges these preconceived notions, encouraging the client to consider new perspectives based on facts, evidence, and lived experiences.

Counsellors often use Cognitive-Behavioral Therapy (CBT) principles to identify and modify irrational or negative beliefs that may act as barriers. For instance, someone who believes "yoga is only for flexible or spiritual people" may be guided to reframe this thought to "yoga is adaptable and beneficial for everyone, regardless of age or ability." Motivational interviewing is another powerful tool used to enhance the client's intrinsic motivation by helping them identify personal goals such as stress reduction, improved sleep, or better focus and linking those goals with yoga practice.

Additionally, individualized counselling allows for a step-by-step introduction to yoga, specific to the individual's pace, comfort, and readiness. Counsellors may suggest simple breathing exercises, relaxation techniques, or beginner-level stretches as a non-intimidating entry point. Gradual exposure helps reduce anxiety and builds a sense of self-efficacy—the belief that one can successfully engage in yoga and benefit from it. For clients with physical limitations, counsellors can recommend chair yoga or restorative practices that accommodate specific needs.

Furthermore, counsellor reinforcement and follow-up sessions provide accountability and emotional encouragement. Progress is celebrated, obstacles are discussed, and strategies are adjusted when needed. Over time, as clients begin to experience the physical and mental

benefits—such as reduced anxiety, improved concentration, or better emotional balance—they are more likely to develop a sustained, positive attitude toward yoga.

Self-Assessment Questions

- ➤ What does it mean when counselling is described as *client-centered*?
- Name two major challenges counsellors commonly face in their professional practice.
- ➤ How does Cognitive-Behavioral Therapy (CBT) help clients change their thinking patterns?
- What role does individualize counselling play in changing a person's attitude toward yoga

UNIT-2

Yogic Counselling for Emotional Issues

(Psychological & yogic methods for tackling ill effects of conflict and frustration; Yoga Psychology for Adjustment: Psychological, philosophical and yogic counselling; the remedial measures)

Conflict and frustration are common emotional experiences that arise from unmet needs, blocked goals, or interpersonal disagreements. If not managed properly, they can lead to a range of negative outcomes such as anxiety, depression, aggression, poor decision-making, and psychosomatic illnesses. Both psychological and yogic methods offer effective tools for managing and transforming these negative states into constructive personal growth.

Psychological Methods

Psychological approaches focus on understanding the mind, managing emotions, and altering maladaptive thought and behavior patterns. These techniques are evidence-based and widely used in therapy and personal development.

Cognitive Restructuring: A core component of Cognitive Behavioral Therapy (CBT), cognitive restructuring helps individuals recognize and change negative or irrational thoughts. Conflicts often stem from distorted thinking such as "all-or-nothing" thinking, overgeneralizing, or catastrophizing.

- Example: Changing the thought "I always fail" to "I didn't succeed this time, but I can learn and improve."
- **Impact**: Reduces emotional reactivity and promotes rational problem-solving.

Stress Management Techniques: Conflict and frustration activate the stress response in the body. Techniques such as deep breathing, progressive muscle relaxation, guided imagery, and biofeedback help in calming the nervous system.

- **Practice**: Daily relaxation routines can lower cortisol levels and prevent burnout.
- **Impact**: Enhances clarity, reduces tension, and improves emotional stability.

Problem-Solving and Decision-Making Skills: Many conflicts are external and situational. Psychological techniques train individuals in breaking down problems, analyzing alternatives, and choosing effective solutions.

- **Steps**: Define the problem → Generate options → Evaluate pros and cons → Implement → Review.
- **Impact**: Empowers individuals to resolve interpersonal and internal conflicts constructively.

Emotional Regulation Strategies: Regulating emotions is crucial when managing frustration or interpersonal conflict. Techniques include mindfulness, expressive writing, art therapy, and emotion labelling.

- Practice: Journaling about emotions or labelling them during conflict reduces their intensity.
- **Impact**: Increases self-awareness and prevents emotional outbursts or suppression.

Counselling and Psychotherapy: Professional counselling provides a safe, confidential space to explore the sources of conflict and frustration. Therapists help clients process trauma, improve communication, and build healthier coping strategies.

• **Impact**: Provides guidance, insight, and emotional relief through a structured, supportive relationship.

Yogic Methods

Yogic practices offer a holistic way to balance the mind, body, and spirit. Rooted in ancient Indian philosophy, yoga goes beyond physical fitness to address emotional and mental wellbeing. These practices foster self-discipline, calmness, and equanimity.

Asanas (Yoga Postures): Physical postures release physical tension and reduce the stress accumulated due to unresolved conflict and frustration.

• **Recommended Asanas**: Shavasana (Corpse Pose), Balasana (Child's Pose), Trikonasana (Triangle Pose), Paschimottanasana (Forward Bend).

• **Impact**: Promotes relaxation, stimulates the parasympathetic nervous system, and improves body awareness.

Pranayama (Breathing Techniques): Pranayama directly influences the nervous system and emotional state by controlling the breath.

- **Techniques**: *Nadi Shodhana (Alternate Nostril Breathing)* for mental balance, *Bhramari (Bee Breath)* for calming the mind, *Ujjayi* for emotional stability.
- Impact: Regulates mood, lowers stress hormones, and enhances concentration.

Dhyana (Meditation): Meditation cultivates mindfulness, introspection, and a sense of inner peace. Regular practice reduces emotional reactivity and promotes detachment from conflicts.

- **Types**: Mindfulness meditation, Trataka (gazing), guided visualization, or mantra meditation.
- **Impact**: Improves emotional control, reduces anxiety, and strengthens resilience.

Yogic Philosophy and Ethical Living: Philosophical principles from texts like the *Bhagavad Gita* and *Patanjali's Yoga Sutras* encourage ethical conduct, emotional discipline, and mental clarity.

- Yamas and Niyamas: Ethical guidelines like *Ahimsa* (non-violence), *Satya* (truth), and *Santosha* (contentment) reduce interpersonal conflict.
- Concept of Karma Yoga: Performing duties without attachment to results reduces frustration from unmet expectations.

Mantra Chanting and Sound Therapy: The repetition of sacred sounds or affirmations creates a calming vibrational energy that soothes the mind.

- Popular Mantras: Om, Gayatri Mantra, So Hum, Om Shanti.
- **Impact**: Enhances mental focus, reduces fear and anger, and connects one with a higher state of awareness.

Yoga Psychology for Adjustment: Psychological, Philosophical, and Yogic Counselling Psychological Perspective on Adjustment: From a psychological point of view, adjustment is the ability to respond effectively to the demands and challenges of daily life. It involves key capacities such as emotional regulation, which enables individuals to manage feelings like anger, fear, sadness, and joy in a balanced way. Cognitive flexibility is also essential as it allows people to shift their thinking in response to new situations, helping them adapt constructively rather than resist change. Equally important is social competence, the ability to interact positively with others and maintain supportive relationships. Additionally, coping skills (the strategies people use to deal with stress), frustration, and conflict are vital in maintaining mental health. Psychological therapies such as Cognitive Behavioral Therapy (CBT), Humanistic Therapy, and Psychoanalysis support adjustment by helping individuals understand negative patterns, resolve inner conflicts, and develop resilience and self-awareness.

Philosophical Foundation of Yoga Psychology: Yoga psychology is rooted in the Indian philosophical traditions, particularly Sankhya-Yoga, and it views the mind as a key to spiritual and psychological health. According to this view, true adjustment is not just about managing life's problems, but about achieving self-realization—moving from mental agitation to deep inner calm. One foundational idea is the Panchakosha theory, which sees the human experience as composed of five sheaths: physical (*Annamaya*), energetic (*Pranamaya*), mental (*Manomaya*), intellectual (*Vijnanamaya*), and blissful (*Anandamaya*). Psychological distress often arises from imbalances within or between these layers. Another important concept is the influence of the Gunas—Sattva (purity), Rajas (activity), and Tamas

(inertia)—on our behavior and moods. Mental fluctuations or Chitta Vrittis, caused by uncontrolled thoughts and desires, also contribute to emotional turmoil. Yoga seeks to calm these fluctuations. Finally, the Kleshas, or afflictions like ego, attachment, aversion, and fear, are seen as root causes of suffering. Yogic philosophy thus provides a spiritual lens to adjustment, where peace comes from mastering the mind and realizing the true self.

Yogic Counselling for Adjustment: Yogic counselling combines spiritual wisdom with practical tools from the yogic tradition to help individuals face emotional and psychological challenges. It follows the Ashtanga Yoga system—the eightfold path—outlined by Patanjali. The first steps, Yama and Niyama, teach ethical and moral principles such as non-violence (Ahimsa), truthfulness (Satya), and contentment (Santosha), which cultivate inner harmony and social well-being. The practice of Asana (yogic postures) supports physical health, reduces tension, and improves emotional control. Pranayama (breath regulation) plays a key role in calming the nervous system and balancing emotions, with techniques like Nadi Shodhana being particularly effective. Pratyahara, or sensory withdrawal, encourages turning inward to gain mental clarity and focus. Further, Dharana (concentration) and Dhyana (meditation) develop resilience, self-insight, and mental steadiness. Finally, Samadhi represents the ultimate goal—a state of deep peace and unity where one transcends worldly stress and suffering.

Application in Counselling: Yogic counselling can be applied in various practical ways to support emotional growth and adjustment. Mindfulness and meditation sessions help individuals become more aware of their inner states and reduce stress. Breathwork techniques, such as deep abdominal breathing and alternate nostril breathing, are used to calm anxiety and enhance mental clarity. Counsellors may also use value-based discussions, inspired by the Yamas and Niyamas, to help individuals explore ethical decisions and personal values. Philosophical dialogues that draw on sacred texts like the *Bhagavad Gita*, *Yoga Sutras*, and *Upanishads* provide a deeper understanding of life's purpose and challenges. The primary goals of yogic counselling are to develop self-awareness, build inner discipline, reduce dependence on external validation, and promote a holistic, spiritual outlook. Through these approaches, individuals are guided toward lasting adjustment and a peaceful, centered way of living.

Self-Assessment Questions

- ➤ What are the key psychological methods used to manage conflict and frustration effectively?
- ➤ How do yogic practices like Asanas, Pranayama, and Dhyana contribute to emotional balance and stress relief?
- > Explain the Panchakosha theory and its relevance in understanding emotional adjustment from a yogic perspective.
- ➤ What role do Yamas and Niyamas play in yogic counselling for emotional and interpersonal conflicts?

UNIT-3

Psycho-physiological Benefits of Yogic Practices

(Action in relaxation-the secret of Karma Yoga; Psycho-physiological effects and health benefits of Pranayama, Shatkarma, Bandha and Mudra; Psycho-physiological effects and health benefits of Meditation)

Yogic practices offer a unique integration of physical, mental, and spiritual disciplines that contribute to holistic well-being. Among their many advantages, the psycho-physiological benefits of yoga are particularly noteworthy. These benefits refer to the positive effects yoga has on both the mind (psyche) and body (physiology) through practices such as Asana (postures), Pranayama (breath control), and Dhyana (meditation). Regular engagement in yoga helps reduce stress, improve emotional stability, enhance concentration, regulate the nervous system, and support overall health. By harmonizing bodily functions with mental processes, yogic practices promote a balanced state of being, making them effective tools for stress management, emotional regulation, and psychosomatic healing.

Action in Relaxation - The Secret of Karma Yoga

The phrase "action in relaxation" beautifully captures the essence of Karma Yoga, the yoga of selfless action. It refers to performing one's duties with full dedication, focus, and efficiency—while remaining mentally detached from the outcomes. In Karma Yoga, action is not driven by personal gain or ego, but by a calm, centered awareness rooted in inner peace. This means one can be intensely active on the outside, while remaining inwardly relaxed and undisturbed.

According to the Bhagavad Gita, Karma Yoga teaches us to "do your duty without attachment to results". When we act without anxiety, without greed, and without fear of failure, we conserve mental energy and avoid the stress that often accompanies expectations. This is the secret—relaxation does not mean inaction, and action does not require inner agitation. Instead, true efficiency and peace emerge when work is done in a relaxed state, with full awareness and without emotional disturbance.

Thus, Karma Yoga becomes a spiritual practice, where work itself becomes worship, and every act, no matter how small, becomes a means to inner growth and freedom.

Psycho-Physiological Effects and Health Benefits of Pranayama, Shatkarma, Bandha, and Mudra

Yogic practices such as Pranayama, Shatkarma, Bandha, and Mudra offer a comprehensive approach to health by integrating the mind and body through controlled energy management. These techniques influence the psycho-physiological systems of the body—enhancing not only physical well-being but also emotional stability, mental clarity, and spiritual awareness. Pranayama (Breath Regulation) involves conscious control of the breath to harmonize the pranic (life-force) energy. Physiologically, it improves lung capacity, oxygenates the blood, and balances the autonomic nervous system by reducing stress, anxiety, and hypertension. Psychologically, it calms the mind, enhances focus, and reduces emotional reactivity. Regular practice of techniques like *Nadi Shodhana*, *Bhramari*, and *Kapalabhati* leads to improved vitality, mental clarity, and emotional resilience.

Shatkarma (Cleansing Techniques) are six purification practices aimed at detoxifying the body and mind. These include *Neti* (nasal cleansing), *Dhauti* (digestive tract cleansing), *Basti* (colon cleansing), *Nauli* (abdominal massage), *Kapalabhati* (frontal brain cleansing), and *Trataka* (concentrated gazing). These practices enhance digestive efficiency, boost immunity, and clear toxins, while also promoting emotional release and mental steadiness.

Bandhas (Energy Locks) involve muscular contractions that lock and redirect pranic energy within the body. *Mula Bandha* (root lock), *Uddiyana Bandha* (abdominal lock), and *Jalandhara Bandha* (throat lock) stimulate the endocrine glands, tone the internal organs, and regulate energy flow through the chakras. These practices support the awakening of higher consciousness and promote hormonal balance and energetic alignment.

Mudras (Gestures or Energy Seals) are symbolic hand gestures or body positions that facilitate the flow of energy and deepen meditation. Mudras like *Chin Mudra*, *Jnana Mudra*, and *Hridaya Mudra* influence the subtle nervous system, induce a state of calm, and activate specific brain regions. Psychologically, they help in channelling emotions and stabilizing the mind. Physiologically, they are used in managing conditions like insomnia, anxiety, and high blood pressure.

Together, these yogic tools create a powerful synergy that not only purifies and strengthens the body but also balances the nervous system and sharpens mental faculties which leads to a state of holistic health, inner harmony, and spiritual evolution.

Psycho-Physiological Effects and Health Benefits of Meditation

Meditation is a deeply transformative yogic practice that offers extensive psychophysiological benefits by calming the mind, regulating bodily functions, and promoting inner

awareness. Regular meditation affects both the psychological and physiological dimensions of human health, creating harmony between the brain, nervous system, endocrine system, and immune responses.

Psychologically, meditation improves emotional regulation by reducing stress, anxiety, anger, and depression. It increases self-awareness and promotes a sense of inner peace and contentment. Neuroimaging studies show that consistent meditation enhances the activity of the prefrontal cortex (associated with decision-making and focus) and decreases activity in the amygdala (linked with fear and stress responses), leading to greater emotional balance and resilience. It also enhances memory, concentration, creativity, and mindfulness.

Physiologically, meditation lowers blood pressure, reduces the heart rate, and stabilizes breathing patterns by activating the parasympathetic nervous system, the body's natural relaxation response. This contributes to reduced cortisol levels (stress hormone) and improved functioning of the cardiovascular, respiratory, and immune systems. Meditation has been shown to reduce chronic pain, improve sleep quality, and aid in the management of psychosomatic disorders such as hypertension, irritable bowel syndrome, and insomnia.

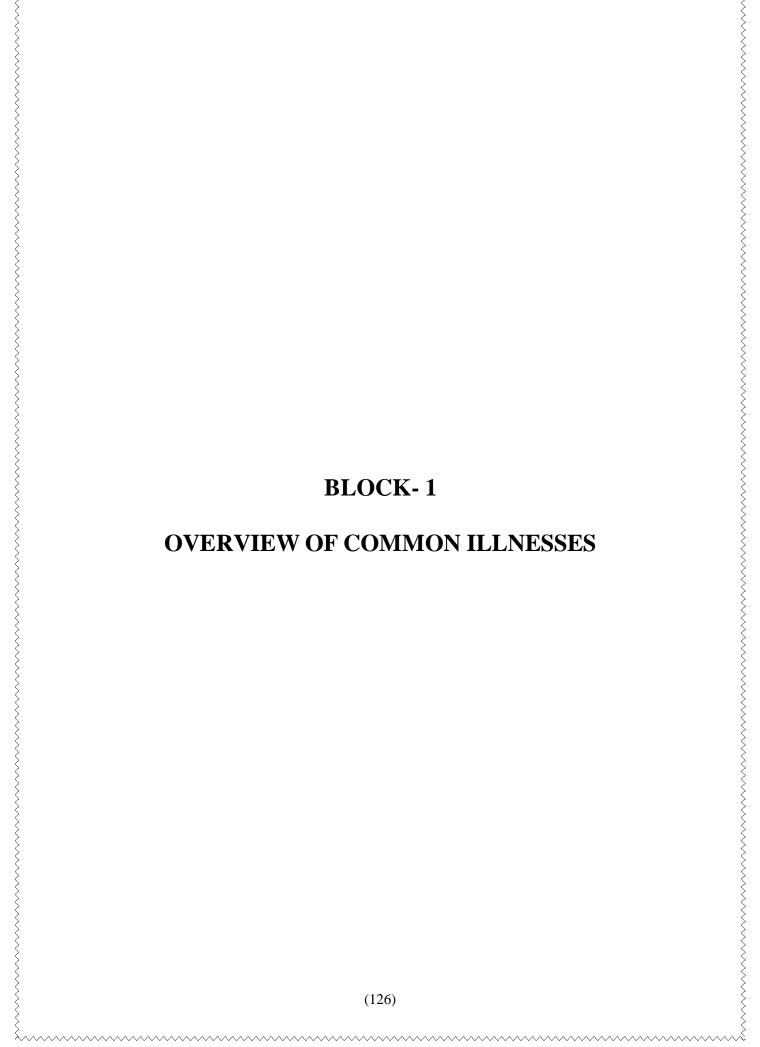
On a psycho-spiritual level, meditation develops a sense of unity, compassion, and detachment from ego-driven reactions. Techniques like mindfulness meditation, transcendental meditation, and mantra chanting deepen introspection, dissolve mental agitation (chitta vrittis), and laid the way for self-realization and inner transformation.

Overall, meditation serves as a powerful, non-invasive tool for enhancing overall health, promoting emotional and mental stability, and elevating consciousness, making it an essential part of a balanced yogic lifestyle.

Self-Assessment Questions

- ➤ What does the concept of "action in relaxation" signify in the context of Karma Yoga?
- ➤ How does Pranayama contribute to both psychological well-being and physiological health?
- ➤ What are the six cleansing techniques included in Shatkarma, and what are their primary benefits?
- ➤ In what ways do Bandhas and Mudras influence the body's energy system and mental state?

COURSE DETAILS-4 SUBJECT NAME-EVIDENCE BASED YOGA THERAPY-I SUBJECT CODE-(MSY-CT-304)



Learning Objectives

Here are the learning objectives of the block:

- To understand Adhija Vyadhi and its connection to diseases and yoga therapy.
- To learn about anaemia, its types, treatments, and yogic management.
- To identify the causes, symptoms, and treatments for cancer and explore yoga's role in managing side effects.
- To understand HIV-AIDS, its causes, symptoms, treatments, and yogic management.
- To explore how yoga therapy can support medical treatment for chronic diseases.
- To learn to apply yogic principles to improve health and well-being.

Learning Outcomes

Here are the learning outcomes of the block:

- Explain Adhija Vyadhi and its impact on health.
- Recognize different types of anaemia and how yoga can help.
- Discuss cancer treatments and recommend supportive yogic practices.
- Explain HIV-AIDS and assess yoga's role in improving patient well-being.
- Integrate yoga with medical treatments for better health outcomes.
- Create a simple yoga-based health plan for anaemia, cancer, and HIV-AIDS.

UNIT 1

Overview of the Adhija Vyadhi and Concept of Yoga Therapy

Introduction

The first unit of this course provides a comprehensive understanding of AdhijaVyadhi, a concept deeply rooted in the ancient wisdom of yoga and Ayurveda. It explores the intricate relationship between mental stress and disease manifestation, emphasizing how chronic stress, negative emotions, and an imbalanced lifestyle contribute to the development of illnesses. This unit offers insights into the origins of diseases from a traditional Indian medical perspective and demonstrates how yoga therapy serves as an effective, evidence-based approach to managing and preventing various conditions. Students will gain knowledge about the principles of AdhijaVyadhi, the psychosomatic basis of diseases, and the therapeutic applications of yoga. Understanding this foundational concept will enable students to appreciate the holistic and integrative nature of yoga therapy in modern healthcare settings.

Understanding Adhija Vyadhi

AdhijaVyadhi is a Sanskrit term formed from two words: 'Adhija' (stress-induced) and 'Vyadhi' (disease). This term encapsulates illnesses that originate due to prolonged mental, emotional, and psychological distress. Unlike infections caused by external pathogens, AdhijaVyadhi emphasizes the internal disharmony that results from an unhealthy mind-body connection. In yogic philosophy, it is believed that the mind has a profound impact on the body's physiological functions. Constant mental agitation, anxiety, fear, and stress disturb the natural equilibrium of the body, leading to chronic conditions such as hypertension, diabetes, and depression. AdhijaVyadhi is comparable to psychosomatic disorders in modern medical science, where mental and emotional disturbances are recognized as major contributors to disease progression.

Types of Diseases in Yogic Perspective

Yogic scriptures categorize diseases into two broad types:

- AdhijaVyadhi (Psychosomatic Diseases): These diseases originate from prolonged psychological distress, resulting in physiological dysfunction. Examples include hypertension, irritable bowel syndrome (IBS), anxiety, depression, asthma, and metabolic disorders like diabetes.
- AnadhijaVyadhi (Non-Psychosomatic Diseases): These diseases arise from purely physical causes, such as genetic factors, infections, environmental hazards, and injuries. Examples include fractures, bacterial infections, and congenital disorders.

AdhijaVyadhi aligns with contemporary psychosomatic medicine, which recognizes stress as a key factor in the onset of cardiovascular diseases, autoimmune disorders, gastrointestinal disturbances, and metabolic syndromes.

Concept of Yoga Therapy

Yoga therapy is an evidence-based, holistic approach that utilizes the principles of yoga to manage, treat, and prevent diseases. It incorporates physical postures (asanas), breathing exercises (pranayama), meditation (dhyana), and lifestyle modifications to restore balance within the body and mind. Unlike conventional medicine, which primarily focuses on symptom management, yoga therapy addresses the root causes of diseases by harmonizing the mind-body connection.

Principles of Yoga Therapy

Yoga therapy is founded on the following key principles:

- **Holistic Healing:** It acknowledges that the mind and body are interconnected, and imbalances in one can affect the other.
- **Personalized Treatment:** Yoga therapy is tailored to an individual's constitution, health condition, and specific needs.
- **Self-Empowerment:** It encourages individuals to take an active role in their healing process by fostering self-awareness and discipline.

• **Preventive and Curative Benefits:** Yoga therapy not only alleviates symptoms but also prevents the recurrence of diseases by strengthening overall well-being.

Components of Yoga Therapy

- Asanas (Postures): Specific yoga poses that enhance flexibility, strength, and circulation, promoting overall physical health.
- Pranayama (Breathing Techniques): Techniques such as Anulom-Vilom, Bhastrika, and Bhramari, which regulate the nervous system, balance energy levels, and alleviate stress.
- **Dhyana** (**Meditation**): Practices like mindfulness meditation and guided relaxation that cultivate mental clarity, emotional stability, and inner peace.
- Shatkarma (Cleansing Techniques): Detoxification methods like Neti (nasal cleansing), Dhauti (intestinal cleansing), and Basti (colon cleansing) to purify internal organs.
- Yogic Diet and Lifestyle: The incorporation of sattvic (pure) food choices and disciplined daily routines to support longevity and disease prevention.

Scientific Evidence Supporting Yoga Therapy

In recent years, extensive research has highlighted the efficacy of yoga therapy in managing a wide range of stress-related disorders. Studies have shown that regular yoga practice leads to significant physiological and biochemical changes, including a reduction in cortisol (stress hormone) levels, improved autonomic nervous system regulation, and enhanced immune function. Clinical trials have demonstrated that yoga therapy is beneficial in the following conditions:

- **Hypertension:** Yoga lowers blood pressure, improves heart rate variability, and enhances cardiovascular health.
- **Diabetes:** Practicing yoga increases insulin sensitivity, aids in glucose regulation, and prevents diabetes-related complications.
- Anxiety & Depression: Yoga-based interventions significantly reduce symptoms of anxiety, depression, and post-traumatic stress disorder (PTSD) by promoting relaxation and emotional balance.
- Chronic Pain: Yoga has been found to alleviate pain in conditions such as osteoarthritis, lower back pain, fibromyalgia, and migraines.

Scientific evidence supports the integration of yoga therapy into mainstream healthcare systems, advocating its role as a complementary approach alongside conventional treatments.

Self-Learning Assessment Questions

- ➤ Define AdhijaVyadhi and explain how it differs from AnadhijaVyadhi.
- Describe how prolonged mental stress contributes to the onset of psychosomatic diseases.
- ➤ What are the foundational principles of yoga therapy, and how do they facilitate healing?
- ➤ Discuss the role of pranayama and meditation in restoring the mind-body balance.

UNIT 2

Anaemia: Classification, medical treatment, and yogic control of anaemia.

Introduction

Anaemia is a common health condition that affects millions of individuals worldwide, leading to fatigue, weakness, and impaired physiological functions. It occurs when the body lacks sufficient healthy red blood cells to carry adequate oxygen to tissues. This unit provides an in-depth understanding of anaemia, its various classifications, conventional medical treatment approaches, and how yoga-based interventions can aid in managing and improving the condition.

Classification of Anaemia

Anaemia is classified based on different factors such as etiology, morphology, and pathophysiology. Understanding these classifications helps in identifying the appropriate treatment and management strategies.

Etiological Classification

- Nutritional Anaemia: Caused by deficiencies in iron, vitamin B12, or folic acid.
- Hemolytic Anaemia: Occurs when red blood cells are destroyed faster than they are produced.
- Aplastic Anaemia: Due to bone marrow failure in producing red blood cells.
- Haemorrhagic Anaemia: Results from excessive blood loss, either acute or chronic.
- Genetic Anaemia: Includes inherited disorders like sickle cell anaemia and thalassemia.

Morphological Classification

- Microcytic Hypochromic Anaemia: Small, pale red blood cells due to iron deficiency.
- Normocytic Normochromic Anaemia: Normal-sized red blood cells but in reduced numbers, often seen in chronic diseases.
- Macrocytic Anaemia: Large red blood cells, commonly due to vitamin B12 or folate deficiency.

Medical Treatment of Anaemia

The treatment of anaemia varies based on its cause. The primary medical interventions include:

• Iron Supplementation:

o Administered orally or intravenously, essential for iron-deficiency anaemia.

o Found in iron-rich foods like spinach, lentils, and fortified cereals.

• Vitamin B12 and Folate Supplementation:

- o Used to treat megaloblastic anaemia caused by deficiencies in these vitamins.
- Can be taken through dietary sources like eggs, dairy, and leafy greens or as medical supplements.

• Erythropoiesis-Stimulating Agents (ESAs):

Used in chronic kidney disease to stimulate red blood cell production.

• Blood Transfusions:

 Necessary in severe cases of anaemia due to excessive blood loss or bone marrow failure.

• Management of Underlying Conditions:

 Treating diseases such as kidney disease, infections, or cancers that contribute to anaemia.

Yogic Control of Anaemia

Yoga therapy offers a holistic approach to improving blood circulation, enhancing digestion and absorption of nutrients, and reducing stress, which plays a crucial role in anaemia management.

Asanas (Yoga Postures)

The following yoga asanas help stimulate blood flow and improve oxygenation:

- Sarvangasana (Shoulder Stand): Enhances blood circulation and supports thyroid function.
- **Bhujangasana** (**Cobra Pose**): Strengthens digestion and enhances nutrient absorption.
- Paschimottanasana (Seated Forward Bend): Aids detoxification and supports red blood cell formation.
- Shashankasana (Rabbit Pose): Promotes relaxation and reduces stress-related anaemia.

Pranayama (Breathing Techniques)

- Nadi Shodhana (Alternate Nostril Breathing): Improves oxygenation and vitality.
- **Bhastrika** (**Bellows Breath**): Stimulates the production of red blood cells.
- **Kapalabhati** (**Skull-Shining Breath**): Enhances circulation and helps detoxify the body.

Meditation and Relaxation Techniques

- **Guided Meditation**: Helps in reducing stress levels, which can contribute to chronic anaemia.
- Yoga Nidra (Yogic Sleep): Aids body rejuvenation and assists in better assimilation of nutrients.

Dietary and Lifestyle Recommendations

A balanced diet plays a vital role in preventing and managing anaemia. Some key recommendations include:

- Iron-rich foods: Incorporate leafy greens, jaggery, dates, and legumes into the diet.
- **Hydration**: Ensuring adequate fluid intake for optimal blood volume and circulation.
- Sunlight Exposure: Supports vitamin D synthesis, essential for calcium absorption and overall blood health.

Self-Learning Assessment Questions

- > Define anaemia and describe its major classifications.
- ➤ What are the common symptoms and medical treatment options for anaemia?
- ➤ How does yoga help in managing anaemia? Provide examples of specific asanas and pranayama techniques.
- Discuss the role of diet in preventing and managing anaemia.

UNIT 3

Cancer: Causes, Symptoms, Side Effects from Radiation and Chemotherapy, Medical Treatment, and Yogic Treatment

Introduction

Cancer is one of the most challenging health conditions affecting millions of people worldwide. This unit provides a comprehensive understanding of cancer, including its causes, symptoms, and standard medical treatments such as radiation therapy and chemotherapy. Additionally, the unit explores the side effects associated with these treatments and how yogic interventions can be integrated as a complementary approach to alleviate symptoms and improve overall well-being. By the end of this unit, learners will be able to comprehend the scientific basis of cancer and appreciate the role of evidence-based yoga therapy in cancer care.

Causes of Cancer

Cancer is a multifactorial disease that arises due to genetic mutations and environmental influences. The primary causes of cancer include:

- **Genetic Factors:** Mutations in oncogenes, tumor suppressor genes, and DNA repair genes contribute to the uncontrolled growth of cells.
- Environmental Factors: Exposure to carcinogens such as tobacco smoke, radiation, and industrial chemicals increases cancer risk.
- **Lifestyle Factors:** Unhealthy dietary habits, obesity, lack of physical activity, and chronic stress play a significant role in cancer development.
- **Infections:** Certain viral infections, such as human papillomavirus (HPV), hepatitis B and C, and Epstein-Barr virus, are linked to specific types of cancer.
- **Hormonal Imbalances:** Hormonal fluctuations, particularly in estrogen and testosterone, are associated with breast and prostate cancers, respectively.

Symptoms of Cancer

The symptoms of cancer vary depending on the type and stage of the disease. Common symptoms include:

- Persistent fatigue and weakness
- Unexplained weight loss
- Chronic pain in specific areas
- Changes in skin appearance, such as yellowing, darkening, or excessive bruising
- Abnormal lumps or swelling

- Difficulty swallowing or persistent indigestion
- Unusual bleeding or discharge

Side Effects from Radiation and Chemotherapy

While radiation therapy and chemotherapy are essential for cancer treatment, they come with various side effects:

• Radiation Therapy Side Effects:

- o Skin irritation and burns
- o Fatigue
- Hair loss in the treated area
- Nausea and vomiting
- o Reduced immune function

• Chemotherapy Side Effects:

- Nausea and vomiting
- Hair loss (alopecia)
- Suppressed immune system leading to infections
- o Anemia and fatigue
- Neuropathy (tingling or numbness in extremities)
- o Cognitive impairments (commonly referred to as "chemo brain")

Medical Treatment of Cancer

Medical interventions for cancer include:

- **Surgery:** Removal of cancerous tumors to prevent further spread.
- **Radiation Therapy:** High-energy radiation is used to kill or shrink cancer cells.
- **Chemotherapy:** The use of cytotoxic drugs to destroy rapidly dividing cancer cells.
- **Immunotherapy:** Boosts the body's immune system to fight cancer.
- **Targeted Therapy:** Focuses on specific molecules or pathways that contribute to cancer growth.
- **Hormone Therapy:** Used for hormone-sensitive cancers like breast and prostate cancer.

Yogic Treatment for Cancer Care

Evidence-based yoga therapy can be an effective complementary approach to conventional cancer treatment. Yoga helps in reducing stress, improving physical function, and enhancing the quality of life for cancer patients. The following yogic techniques are beneficial:

• Asanas (Postures):

- o Gentle poses like *Balasana (Child's Pose)* and *Savasana (Corpse Pose)* help in relaxation.
- o Bhujangasana (Cobra Pose) and Setu Bandhasana (Bridge Pose) improve circulation and lymphatic drainage.

• Pranayama (Breathwork):

- o Anuloma Viloma (Alternate Nostril Breathing) helps reduce stress and enhances lung function.
- o Bhramari (Bee Breathing) soothes the nervous system and promotes relaxation.

• Meditation and Mindfulness:

- o Guided meditation improves mental clarity and reduces emotional distress.
- o Mindfulness practices help in pain management and emotional resilience.

• Yoga Nidra (Yogic Sleep):

Deep relaxation technique that reduces fatigue and improves sleep quality.

• Dietary Recommendations:

- Sattvic diet rich in antioxidants and anti-inflammatory foods helps in boosting immunity.
- o Hydration and herbal remedies like turmeric and tulsi support healing.

Self-Learning Assessment Questions

- > What are the primary causes of cancer?
- Explain how genetic and environmental factors contribute to cancer development.
- List and describe the common symptoms of cancer. How do they vary based on the type of cancer?
- Compare and contrast the side effects of radiation therapy and chemotherapy.
- ➤ What are the different medical treatment modalities for cancer? Briefly explain each.

UNIT 4

HIV-AIDS: The causes, pathophysiology, clinical characteristics, medical treatment, and yogic management of HIV-AIDS.

Introduction

This unit provides an in-depth understanding of HIV-AIDS, a global health concern affecting millions of people worldwide. The unit covers the causes, pathophysiology, clinical characteristics, and medical treatment of HIV-AIDS. Additionally, it explores how yogic management can complement medical therapies, improving the overall well-being of individuals living with HIV-AIDS. The holistic approach of yoga, including asanas, pranayama, meditation, and lifestyle modifications, is discussed as a supportive strategy in managing the disease and enhancing quality of life.

Causes of HIV-AIDS

HIV (Human Immunodeficiency Virus) is a retrovirus that attacks the immune system, specifically the CD4+ T cells, which play a crucial role in defending the body against infections. The primary causes of HIV transmission include:

- **Unprotected Sexual Contact:** The most common mode of transmission, where the virus spreads through bodily fluids such as semen and vaginal secretions.
- **Blood Transfusion and Needle Sharing:** Sharing contaminated needles among intravenous drug users or receiving infected blood products can lead to HIV infection.
- **Mother-to-Child Transmission:** Pregnant women infected with HIV can pass the virus to their babies during pregnancy, childbirth, or breastfeeding.
- Occupational Exposure: Healthcare workers may acquire HIV through accidental needle pricks or contact with infected blood.
- **Organ Transplantation:** Receiving organs from HIV-positive donors can lead to transmission.

Pathophysiology of HIV-AIDS

HIV primarily targets the immune system, weakening its ability to fight infections. The key pathological events in HIV infection include:

• Entry and Replication: The virus enters the host through mucosal surfaces and binds to CD4+ T cells using the gp120 protein. It then integrates into the host genome and begins replicating.

- **Immune System Dysfunction:** Over time, the destruction of CD4+ T cells leads to immune suppression, making the body susceptible to opportunistic infections and cancers.
- Progression to AIDS: When CD4+ T cell count drops below 200 cells/mm³, and
 opportunistic infections or specific cancers appear, the condition progresses to
 acquired immunodeficiency syndrome (AIDS).

Clinical Characteristics of HIV-AIDS

HIV-AIDS exists in different stages:

• Acute HIV Infection:

- o Flu-like symptoms (fever, rash, sore throat, swollen lymph nodes)
- High viral load and contagious nature

• Chronic HIV Infection (Clinical Latency):

- Asymptomatic phase lasting several years
- o Progressive immune system weakening

• AIDS (Advanced Stage):

- Severe opportunistic infections (Tuberculosis, Candidiasis, Pneumocystis pneumonia)
- Neurological complications (HIV-associated dementia, neuropathy)
- Weight loss, chronic diarrhea, persistent fever

Medical Treatment of HIV-AIDS

The primary medical intervention for HIV-AIDS includes:

- **Antiretroviral Therapy** (**ART**): A combination of drugs that suppress viral replication, prevent disease progression, and improve immune function.
- Opportunistic Infection Management: Antibiotics and antifungal medications for secondary infections.
- **Immune System Support:** Proper nutrition, lifestyle modifications, and mental health support to improve quality of life.

Yogic Management of HIV-AIDS

Yoga, as a complementary therapy, plays a crucial role in enhancing physical, mental, and emotional well-being among HIV-AIDS patients. The following yogic practices can help improve immune function, reduce stress, and enhance overall health:

• Asanas (Postures):

- Bhujangasana (Cobra Pose): Strengthens the immune system and improves lung function.
- Setu Bandhasana (Bridge Pose): Enhances circulation and boosts metabolism.
- Viparita Karani (Legs-Up-the-Wall Pose): Relieves fatigue and promotes relaxation.

• Pranayama (Breathwork):

- Anulom Vilom (Alternate Nostril Breathing): Balances the nervous system and reduces anxiety.
- Bhramari Pranayama (Humming Bee Breath): Enhances mental clarity and relieves stress.
- Kapalabhati (Skull-Shining Breath): Detoxifies the body and energizes the system.

• Meditation and Mindfulness:

- Yoga Nidra (Yogic Sleep): A deep relaxation practice that reduces psychological distress and promotes healing.
- Guided Meditation: Helps in coping with emotional trauma and improves overall resilience.

• Lifestyle and Dietary Modifications:

- o A balanced diet rich in antioxidants, vitamins, and proteins to boost immune function.
- Regular physical activity to maintain a healthy weight and prevent comorbid conditions.
- Avoidance of tobacco, alcohol, and processed foods that may compromise immune function.

Self-Learning Assessment Questions

- ➤ What are the primary modes of HIV transmission?
- Explain the pathophysiology of HIV infection.
- ➤ Describe the clinical stages of HIV-AIDS and their symptoms.
- ➤ What are the key components of Antiretroviral Therapy (ART)?
- ➤ How can yoga complement medical treatment in managing HIV-AIDS?

BLOCK- 2 M	USCULO	SKELET	AL DISOF	RDERS	
		(140)			

Learning Objectives

Here are the learning objectives of the block:

- To understand different types of neck pain and how yoga can help manage it.
- To learn about back pain, its causes, and yogic methods for relief.
- To identify different types of arthritis and their treatments, including yoga.
- To explore how medical and yogic approaches work together for musculoskeletal disorders.
- To understand how yoga helps reduce pain, stiffness, and inflammation in joints.
- To apply yogic techniques for better posture, flexibility, and joint health.

Learning Outcomes

Here are the learning outcomes of the block:

- Explain different types of neck pain and how to manage them with yoga.
- Identify causes of back pain and how yoga helps conditions like IVDP and lumbar spondylosis.
- Recognize different types of arthritis and their treatment options, including yoga.
- Describe both medical and yogic approaches for treating musculoskeletal disorders.
- Assess the benefits of yoga in reducing pain and improving mobility.
- Develop a yoga-based routine for joint health and pain relief.

UNIT 1

Neck pain: categorization, whiplash injury, cervical spondylosis, functional neck discomfort, medical management, and yogic management.

Introduction

Neck pain is a common musculoskeletal disorder affecting people of all age groups, leading to discomfort, reduced mobility, and an overall decline in quality of life. This unit provides a comprehensive understanding of neck pain, covering various classifications, specific conditions such as whiplash injury and cervical spondylosis, functional neck discomfort, and their medical and yogic management. Through this unit, learners will develop a holistic approach to addressing neck pain, integrating conventional medical treatments with evidence-based yogic practices to promote healing and long-term relief.

Categorization of Neck Pain

Neck pain can be classified based on its duration, cause, and severity. Proper classification helps in determining the best course of treatment and management strategies. The main categories include:

Acute Neck Pain: This type of pain lasts for less than six weeks and is commonly
caused by sudden injuries such as muscle strains, ligament sprains, or minor trauma. It
is often associated with stiffness and limited mobility but usually resolves with proper
rest and treatment.

- Chronic Neck Pain: Lasting beyond three months, chronic neck pain often stems from degenerative changes, nerve compression, or postural imbalances. It requires long-term management strategies, including therapeutic interventions, rehabilitation exercises, and lifestyle modifications.
- Mechanical Neck Pain: This type of pain arises from musculoskeletal dysfunctions, including muscular strain, joint misalignment, and poor ergonomics. It does not involve nerve compression but can still cause significant discomfort.
- **Neuropathic Neck Pain**: When neck pain is associated with nerve compression or irritation, such as in cases of cervical radiculopathy or herniated discs, it is classified as neuropathic pain. This type of pain often radiates to the shoulders, arms, or hands and may be accompanied by numbness, tingling, or muscle weakness.
- **Inflammatory Neck Pain**: Conditions like rheumatoid arthritis and ankylosing spondylitis can cause chronic inflammation in the cervical spine, leading to persistent

pain and stiffness. These conditions often require medical intervention in addition to supportive therapies like yoga.

Whiplash Injury

Whiplash is a common neck injury caused by a sudden acceleration-deceleration motion, frequently seen in motor vehicle accidents, contact sports, or falls. The rapid movement of the head forward and backward can strain the muscles, ligaments, and joints of the cervical spine.

- **Symptoms**: Patients with whiplash may experience neck stiffness, headaches, dizziness, fatigue, and difficulty concentrating. In severe cases, symptoms can persist for months, leading to chronic pain and reduced mobility.
- Medical Management: Treatment includes pain relief medications, muscle relaxants, physical therapy, and the use of cervical collars for support. Heat or cold therapy is often recommended to reduce inflammation and pain.
- **Yogic Management**: Evidence-based yoga therapy focuses on gentle neck movements, pranayama (breathing exercises), and relaxation techniques to alleviate symptoms and restore flexibility.
 - Asanas (Postures): Tadasana (Mountain Pose) with neck movements,
 Gomukhasana (Cow Face Pose), and Ardha Matsyendrasana (Half Spinal Twist) help improve neck mobility.

- o **Pranayama (Breathing Techniques)**: Deep breathing and Bhramari (Humming Bee Breath) aid in relaxation and pain reduction.
- Meditation & Mindfulness: Practices like Yoga Nidra can help manage stress-related muscle tension, which often exacerbates whiplash symptoms.

Cervical Spondylosis

Cervical spondylosis, also known as cervical osteoarthritis, is a degenerative condition affecting the cervical spine due to aging and wear-and-tear of intervertebral discs. Over time, the discs lose their cushioning ability, leading to stiffness, reduced mobility, and possible nerve compression.

- Causes: Aging is the primary factor contributing to cervical spondylosis, but other causes include poor posture, repetitive stress, genetic predisposition, and occupational hazards (e.g., prolonged computer use).
- **Symptoms**: Common symptoms include chronic neck pain, stiffness, radiating pain to the shoulders and arms, dizziness, and muscle weakness. In severe cases, it can lead to cervical myelopathy, affecting balance and coordination.

• **Medical Management**: Nonsteroidal anti-inflammatory drugs (NSAIDs), physical therapy, and in extreme cases, surgical intervention are used to manage symptoms.

• Yogic Management:

- Asanas: Bhujangasana (Cobra Pose), Marjariasana (Cat-Cow Pose), and
 Matsyasana (Fish Pose) help maintain spinal flexibility.
- Pranayama: Nadi Shodhana (Alternate Nostril Breathing) enhances circulation and reduces stress-induced muscle tightness.
- Relaxation Techniques: Guided meditation and Yoga Nidra promote healing by alleviating tension and improving nervous system regulation.

Functional Neck Discomfort

Functional neck discomfort refers to pain and stiffness caused by poor posture, prolonged sitting, or repetitive strain rather than a specific pathological condition. It is common among individuals with sedentary lifestyles and can be effectively managed with corrective exercises and yoga therapy.

- Risk Factors: Long hours of desk work, incorrect sleeping positions, excessive screen time, and heavy lifting without proper ergonomics contribute to functional neck discomfort.
- **Management**: Postural corrections, ergonomic adjustments, and strengthening exercises help prevent chronic pain.

• Yogic Interventions:

- Postural Awareness: Practicing Tadasana (Mountain Pose) with proper spinal alignment reinforces good posture.
- Neck and Shoulder Stretches: Gentle tilts, rotations, and shoulder shrugs help alleviate stiffness.
- Breathwork & Relaxation: Techniques like Bhramari (Humming Bee Breath) and deep diaphragmatic breathing aid in muscle relaxation and stress reduction.

- ➤ What are the different categories of neck pain, and how do they differ in terms of etiology and management?
- Explain the causes, symptoms, and medical management of whiplash injury.
- > Describe the pathophysiology of cervical spondylosis and how yogic practices can aid in its management.
- Discuss the role of pranayama and meditation in the holistic management of neck pain.

Back Pain: Back pain is divided into two categories: organic and functional. Intervertebral disc prolapses (IVDP), lumbar spondylosis and yogic management.

Introduction

Back pain is one of the most prevalent musculoskeletal disorders affecting individuals across all age groups. It is a leading cause of disability worldwide, significantly impacting an individual's quality of life and ability to perform daily activities. Back pain can be broadly classified into two categories: organic and functional. Organic back pain is associated with structural abnormalities, such as intervertebral disc prolapse (IVDP) and lumbar spondylosis, while functional back pain is often due to poor posture, muscle imbalances, or lifestyle factors. This unit explores the causes, symptoms, and complications of back pain, focusing on intervertebral disc prolapse (IVDP) and lumbar spondylosis. The therapeutic benefits of yoga for back pain management will be discussed, including specific asanas (postures), pranayama (breathing techniques), and relaxation practices that can help alleviate pain, improve mobility, and strengthen the musculoskeletal system.

Understanding Back Pain

Back pain is one of the most common reasons for seeking medical attention and can range from mild discomfort to severe, debilitating pain. It can be acute (lasting less than six weeks), subacute (six to twelve weeks), or chronic (persisting for more than twelve weeks). The primary causes of back pain can be categorized into two major types:

- **1. Organic Back Pain** This is caused by identifiable structural abnormalities or pathological conditions such as herniated discs, degenerative spinal disorders, infections, fractures, or inflammatory diseases.
- **2. Functional Back Pain** This is often due to poor posture, muscular imbalances, sedentary lifestyle, psychological stress, or improper ergonomics.

Among organic causes, intervertebral disc prolapse (IVDP) and lumbar spondylosis are two major conditions that contribute to chronic lower back pain.

Intervertebral Disc Prolapse (IVDP)

Definition and Pathophysiology:

Intervertebral disc prolapse, commonly known as a herniated or slipped disc, occurs when the soft nucleus of a spinal disc pushes through a tear in its outer fibrous layer (annulus fibrosus). This can lead to nerve compression, inflammation, and pain.

Causes and Risk Factors:

- Aging and degeneration of the spinal discs
- Sudden trauma or injury
- Improper lifting techniques
- Repetitive strain due to occupational hazards
- Obesity and lack of physical activity

Symptoms:

- Severe lower back pain, radiating to the legs (sciatica)
- Numbness, tingling, or weakness in the lower limbs
- Limited spinal mobility and stiffness
- Difficulty in sitting, standing, or bending

Yogic Management of IVDP: Yoga therapy can be highly effective in managing IVDP by improving spinal flexibility, strengthening core muscles, and reducing inflammation. The following yogic practices are beneficial:

1. Asanas (Postures):

 Bhujangasana (Cobra Pose): Helps in spinal extension and alleviates pressure on the discs.

- Ardha Matsyendrasana (Half Spinal Twist): Enhances spinal mobility and improves circulation.
- Setu Bandhasana (Bridge Pose): Strengthens lower back muscles and reduces strain on discs.
- Shalabhasana (Locust Pose): Strengthens the lumbar region and prevents further degeneration.

2. Pranayama (Breathing Techniques):

- Anulom Vilom (Alternate Nostril Breathing): Reduces stress and improves nervous system function.
- o **Bhramari** (**Bee Breath**): Helps in pain relief and relaxation.

3. Relaxation Techniques:

- Shavasana (Corpse Pose): Promotes deep relaxation and spinal decompression.
- Yoga Nidra (Guided Meditation): Aids in pain management and enhances mind-body awareness.

Lumbar Spondylosis

Definition and Pathophysiology:

Lumbar spondylosis refers to age-related degeneration of the lumbar spine, leading to stiffness, pain, and restricted mobility. It involves disc degeneration, osteophyte (bone spur) formation, and narrowing of the spinal canal.

Causes and Risk Factors:

- Aging and wear-and-tear changes in the spine
- Prolonged sitting and poor posture
- Genetic predisposition
- Repetitive strain injuries
- Obesity and metabolic disorders

Symptoms:

- Chronic lower back pain, worsening with activity
- Reduced flexibility and stiffness in the lumbar region
- Sciatica-like pain due to nerve compression
- Difficulty in standing or walking for prolonged periods

Yogic Management of Lumbar Spondylosis: Yoga therapy plays a vital role in alleviating symptoms, enhancing spinal strength, and preventing further degeneration. Key yogic practices include:

• Asanas (Postures):

- o **Tadasana** (**Mountain Pose**): Improves posture and spinal alignment.
- o Marjariasana (Cat-Cow Pose): Enhances spinal flexibility and mobility.
- Supta Matsyendrasana (Supine Spinal Twist): Helps in spinal relaxation and pain relief.

 Uttanasana (Standing Forward Bend): Stretches the hamstrings and reduces lower back tension.

• Pranayama (Breathing Techniques):

- Kapalabhati (Skull-Shining Breath): Improves blood circulation and spinal health.
- o **Ujjayi (Victorious Breath):** Helps in managing chronic pain and stress.

• Meditation and Relaxation:

 Progressive Muscle Relaxation: Relieves muscular tightness and enhances spinal comfort. Chanting and Mantra Meditation: Promotes mental relaxation and pain tolerance.

- ➤ Define organic and functional back pain. Provide examples of each.
- Explain the pathophysiology of intervertebral disc prolapse (IVDP).
- ➤ What are the common risk factors and symptoms of lumbar spondylosis?
- > Describe the role of pranayama and relaxation techniques in managing back pain.
- Explain the importance of postural awareness in preventing back pain.

All Varieties of Arthritis: Gout, Osteoarthritis, Psoriatic Arthritis, Rheumatoid Arthritis

- Medical Management and Yogic Management

Introduction

Arthritis is a broad term that encompasses a range of inflammatory and degenerative joint diseases affecting millions of people worldwide. This unit explores the different types of arthritis, including gout, osteoarthritis, psoriatic arthritis, and rheumatoid arthritis. The focus will be on understanding their pathophysiology, medical treatment, and yogic management strategies to alleviate symptoms and improve quality of life. Evidence-based yoga therapy has shown promising results in managing pain, inflammation, and mobility issues associated with arthritis. This unit integrates modern medical approaches with traditional yogic practices, offering a holistic perspective on arthritis management.

Understanding Arthritis

Arthritis is characterized by inflammation of one or more joints, leading to pain, stiffness, swelling, and reduced range of motion. The condition may result from autoimmune responses, metabolic dysfunction, or wear and tear over time. The following are the major types of arthritis discussed in this unit:

Types of Arthritis

a) Gout

 A metabolic disorder caused by excess uric acid in the blood, leading to crystal deposits in joints.

- Typically affects the big toe, causing sudden and severe pain episodes.
- Medical management includes anti-inflammatory drugs, uric acid-lowering medications, and lifestyle modifications.
- Yogic management involves dietary changes, stress reduction, and specific asanas like
 Vajrasana and Pawanmuktasana to improve digestion and circulation.

b) Osteoarthritis (OA)

- A degenerative joint disease due to cartilage breakdown, commonly affecting knees, hips, and spine.
- Symptoms include joint pain, stiffness, and reduced flexibility.
- Medical treatment includes pain relievers, physical therapy, and sometimes surgical interventions.

 Yogic interventions include gentle stretching exercises like Trikonasana, Vrikshasana, and strengthening poses like Setu Bandhasana to maintain joint mobility and muscle support.

c) Psoriatic Arthritis (PsA)

- A chronic autoimmune disorder associated with psoriasis, leading to joint inflammation and skin issues.
- Symptoms include swollen fingers and toes, pain, and stiffness in affected joints.
- Medical management includes immunosuppressants, biologic drugs, and NSAIDs.
- Yogic practices like deep breathing (Pranayama) and stress-reducing techniques, including Yoga Nidra, play a crucial role in symptom control.

d) Rheumatoid Arthritis (RA)

- An autoimmune disease causing chronic joint inflammation and systemic effects.
- Characterized by symmetrical joint pain, morning stiffness, and progressive deformities if untreated.
- Managed medically through DMARDs (Disease-Modifying Anti-Rheumatic Drugs), steroids, and physiotherapy.
- Yogic therapy includes gentle stretching (Sukshma Vyayama), meditation, and breath regulation techniques like Anulom Vilom to reduce stress and inflammation.

Medical and Yogic Management

Medical Management

- Medications (NSAIDs, DMARDs, biologics, corticosteroids)
- Physical therapy and lifestyle modifications
- Surgical interventions in severe cases (joint replacement, arthroscopy)
- Diet and nutrition to manage inflammation and maintain joint health

Yogic Management

- **Asanas** (**Postures**): Helps maintain flexibility, strength, and circulation in affected joints.
 - o Tadasana (Mountain Pose) Improves posture and joint alignment.
 - o Bhujangasana (Cobra Pose) Enhances spinal flexibility.
 - o Marjariasana (Cat-Cow Pose) Relieves stiffness and increases mobility.
 - o Vrikshasana (Tree Pose) Enhances balance and leg strength.
 - Vajrasana (Thunderbolt Pose) Aids digestion and metabolic health, useful for gout patients.

- **Pranayama (Breathing Techniques)**: Aids in reducing stress, which exacerbates inflammation.
 - Anulom Vilom (Alternate Nostril Breathing) Balances nervous system and immune response.
 - o Bhramari (Bee Breath) Calms the mind and reduces pain perception.

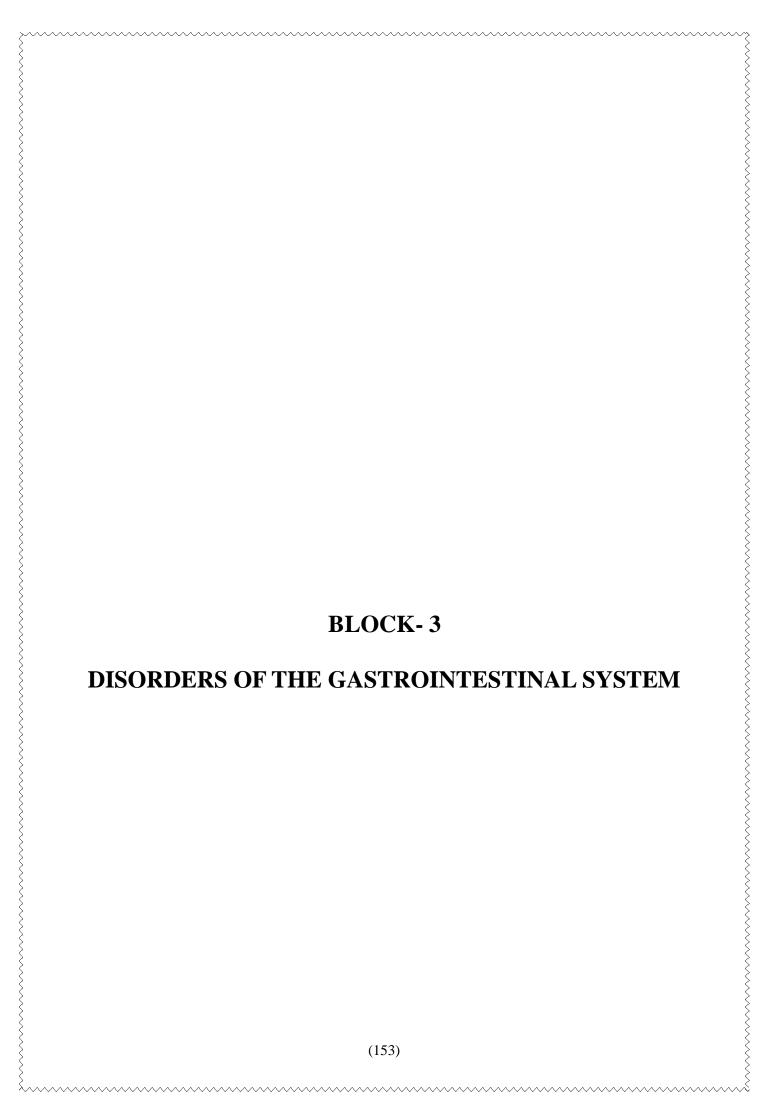
• Meditation and Relaxation:

- o Yoga Nidra Reduces stress and inflammation by promoting deep relaxation.
- o Mindfulness meditation Enhances pain tolerance and emotional resilience.

• Dietary and Lifestyle Recommendations:

- Anti-inflammatory diet including turmeric, ginger, and omega-3 fatty acids.
- o Hydration and detoxification through proper diet and yoga practices.
- o Stress management through regular yoga and meditation.

- > Define arthritis and describe its major types.
- ➤ What are the causes and symptoms of gout, and how is it managed medically and through yoga?
- Explain the role of yoga in osteoarthritis management and list three beneficial asanas.
- ➤ How does psoriatic arthritis differ from rheumatoid arthritis in terms of symptoms and treatment approaches?
- Discuss the significance of pranayama in managing arthritis-related inflammation.



Learning Objectives

Here are the learning objectives of the block:

- To understand the clinical characteristics, causes, and treatments of gastrointestinal disorders.
- To explore the classification and symptoms of common gastrointestinal diseases.
- To study the causes, progression, and treatment of Crohn's disease from both medical and yogic perspectives.
- To analyze the role of yoga in managing gastrointestinal disorders alongside medical treatments.
- To apply yogic practices for improving digestive health and overall well-being.

Learning Outcomes

Here are the learning outcomes of the block:

- Explain the causes, symptoms, and treatments of gastrointestinal disorders.
- Recognize the pathophysiology and management of constipation and diarrhoea with medical and yogic approaches.
- Describe the classification and characteristics of gastrointestinal diseases.
- Discuss Crohn's disease, its causes, progression, and treatment options, including yoga.
- Integrate yoga therapy with conventional treatments for digestive health.

UNIT-1

Clinical Characteristics, Medical Treatment, Yogic Treatment. Definition, Pathophysiology, Clinical Features, Medical Management, and Yogic Management of Constipation and Diarrhoea.

Introduction

The gastrointestinal (GI) system plays a crucial role in digestion, absorption, and excretion, maintaining overall health and well-being. Disorders of the GI system can significantly impact daily life, causing discomfort, pain, and nutritional deficiencies. In this unit, we explore two common GI disorders-constipation and diarrhea-by examining their clinical characteristics, pathophysiology, medical treatment, and yogic management. Understanding these disorders from both a medical and yogic perspective allows for a holistic approach to treatment, emphasizing prevention, lifestyle modifications, and natural healing methods.

Constipation

Definition and Pathophysiology

Constipation is a common digestive issue characterized by infrequent, difficult, or painful bowel movements. It occurs due to a variety of factors, including inadequate fiber intake, dehydration, sedentary lifestyle, stress, and underlying medical conditions such as irritable bowel syndrome (IBS) or hypothyroidism. The primary pathophysiology involves delayed colonic transit, hardening of stool due to excessive water absorption, and dysfunction of defecation mechanisms.

Clinical Features

- Infrequent bowel movements (less than three times per week)
- Straining during defecation
- Hard or lumpy stools
- A sensation of incomplete evacuation
- Abdominal discomfort and bloating

Medical Management

- **Dietary Modifications**: Increased fiber intake (fruits, vegetables, whole grains)
- **Hydration**: Adequate water intake to prevent stool hardening
- Medications: Laxatives (bulk-forming, osmotic, stimulant), stool softeners
- **Lifestyle Changes**: Regular physical activity, stress management
- Medical Interventions: In severe cases, biofeedback therapy or surgical procedures may be required

Yogic Management

Yoga offers a natural, non-invasive approach to managing constipation through asanas, pranayama, and relaxation techniques. These practices enhance peristalsis, improve digestion, and reduce stress.

Asanas:

- o Pavanamuktasana (Wind-Relieving Pose)
- Ardha Matsyendrasana (Half Spinal Twist)
- Malasana (Garland Pose)
- o Bhujangasana (Cobra Pose)

• Pranayama:

- o Kapalabhati (Skull-Shining Breath) to stimulate the digestive tract
- o Anulom Vilom (Alternate Nostril Breathing) for nervous system balance

• Lifestyle Recommendations:

- Regular morning bowel habits
- Mindful eating with proper chewing
- Meditation and relaxation techniques to reduce stress-induced constipation

Diarrhea

Definition and Pathophysiology

Diarrhea is characterized by frequent, loose, or watery stools due to increased intestinal motility, impaired absorption, or excessive secretion of fluids into the intestines. It can be caused by infections, food intolerances, medications, or chronic conditions such as Crohn's disease and ulcerative colitis.

Clinical Features

- Increased frequency of bowel movements
- Loose or watery stools
- Abdominal cramps
- Dehydration (dry mouth, weakness, dizziness)
- Nausea and vomiting (in some cases)

Medical Management

- Rehydration Therapy: Oral rehydration solutions (ORS) to restore electrolyte balance
- **Dietary Adjustments**: BRAT diet (Banana, Rice, Applesauce, Toast) for mild cases
- **Medications**: Anti-diarrheal drugs (loperamide), antibiotics (for bacterial infections)
- **Probiotics**: To restore gut flora

• **Hospitalization**: In severe cases of dehydration or underlying chronic disease

Yogic Management

Yoga helps regulate digestion and restore balance in the body, aiding in the management of diarrhea through gentle asanas, breathing techniques, and relaxation.

Asanas:

- o Supta Baddha Konasana (Reclining Bound Angle Pose) to relax the abdomen
- o Vajrasana (Thunderbolt Pose) after meals to improve digestion
- o Balasana (Child's Pose) for stress relief

• Pranayama:

- o Sheetali Pranayama (Cooling Breath) to reduce excess heat in the body
- o Nadi Shodhana (Alternate Nostril Breathing) for calming the nervous system

• Lifestyle Recommendations:

- Avoidance of heavy, spicy, and oily foods during recovery
- Hydration with herbal teas and light broths
- o Rest and mindfulness practices to aid recovery

- ➤ Define constipation and explain its pathophysiology.
- ➤ What are the clinical features and medical management strategies for constipation?
- ➤ How does yoga help in managing constipation? List at least three asanas and their benefits.
- Define diarrhea and describe its common causes.
- ➤ What is the role of rehydration therapy in diarrhea management?

Gastrointestinal Disorders – The definition, pathophysiology, classification, clinical characteristics, medical treatment and yogic treatment.

Introduction

The gastrointestinal (GI) system plays a crucial role in digestion, absorption, and overall health. Disorders of the GI system can significantly impact an individual's well-being, leading to a range of symptoms from mild discomfort to severe medical conditions. This unit provides an in-depth exploration of gastrointestinal disorders, including their definition, pathophysiology, classification, and clinical characteristics. It also examines conventional medical treatments and evidence-based yogic interventions that support digestive health and improve quality of life. Understanding these disorders from both a biomedical and yogic perspective offers a holistic approach to managing and alleviating symptoms. This unit will guide learners through the mechanisms underlying GI disorders, the importance of lifestyle modifications, and how yoga therapy can complement conventional treatments for optimal digestive health.

Definition of Gastrointestinal Disorders

Gastrointestinal disorders encompass a wide range of conditions affecting the digestive tract, including the esophagus, stomach, intestines, liver, pancreas, and gallbladder. These disorders can be functional (e.g., irritable bowel syndrome) or structural (e.g., peptic ulcers). They may arise due to genetic, environmental, lifestyle, or dietary factors, leading to disturbances in digestion, absorption, and elimination processes.

Pathophysiology of Gastrointestinal Disorders

The pathophysiology of GI disorders varies depending on the specific condition. Common underlying mechanisms include:

- **Inflammation**: Conditions like gastritis, Crohn's disease, and ulcerative colitis involve chronic inflammation of the digestive tract.
- **Motility Dysfunction**: Disorders such as irritable bowel syndrome (IBS) and gastroparesis are characterized by abnormal muscle contractions in the digestive tract.
- Microbiome Imbalance: Dysbiosis, or an imbalance in gut microbiota, can contribute to conditions like small intestinal bacterial overgrowth (SIBO) and inflammatory bowel disease (IBD).
- **Gastroesophageal Reflux**: Weakening of the lower esophageal sphincter leads to acid reflux and gastroesophageal reflux disease (GERD).

• **Malabsorption**: Conditions like celiac disease and lactose intolerance impair the body's ability to absorb essential nutrients.

Classification of Gastrointestinal Disorders

Gastrointestinal disorders can be broadly classified into the following categories:

- 1. **Functional Disorders**: Conditions where no structural abnormalities are detected but symptoms persist (e.g., IBS, functional dyspepsia).
- 2. **Inflammatory Disorders**: Involves chronic inflammation leading to tissue damage (e.g., Crohn's disease, ulcerative colitis).
- 3. **Structural Disorders**: Physical abnormalities affecting digestion (e.g., hiatal hernia, diverticulosis).
- 4. **Infectious Disorders**: Caused by bacteria, viruses, or parasites (e.g., Helicobacter pylori infection, viral gastroenteritis).
- 5. **Neoplastic Disorders**: Involves abnormal growth of cells, potentially leading to cancer (e.g., colorectal cancer, stomach cancer).

Clinical Characteristics of Gastrointestinal Disorders

Symptoms of GI disorders vary but commonly include:

- Abdominal pain or cramping
- Nausea and vomiting
- Bloating and excessive gas
- Changes in bowel habits (diarrhea or constipation)
- Heartburn or acid reflux
- Unexplained weight loss
- Fatigue and nutritional deficiencies

Medical Treatment of Gastrointestinal Disorders

Medical management of GI disorders is based on the underlying cause and severity. Common treatments include:

- **Pharmacological Interventions**: Use of antacids, proton pump inhibitors (PPIs), antispasmodics, anti-inflammatory drugs, probiotics, and antibiotics.
- **Dietary Modifications**: Elimination diets, fiber intake regulation, and balanced nutrition.
- **Surgical Interventions**: Required in severe cases such as bowel obstructions, gallstones, or cancer.
- **Lifestyle Modifications**: Stress management, smoking cessation, and regular physical activity.

Yogic Treatment for Gastrointestinal Disorders

Yoga therapy offers a complementary approach to managing GI disorders by improving digestion, reducing stress, and enhancing gut motility. Evidence-based yogic interventions include:

Asanas (Postures)

- Pawanmuktasana (Wind-Relieving Pose): Helps release trapped gas and improves digestion.
- Ardha Matsyendrasana (Half Spinal Twist): Stimulates the digestive organs and enhances bowel movements.
- Bhujangasana (Cobra Pose): Strengthens the abdominal organs and reduces acid reflux.
- **Dhanurasana** (**Bow Pose**): Improves gut motility and alleviates bloating.

Pranayama (Breathing Techniques)

- Nadi Shodhana (Alternate Nostril Breathing): Balances the autonomic nervous system and reduces stress.
- **Kapalabhati** (**Skull-Shining Breath**): Stimulates digestive fire (Agni) and detoxifies the gut.
- Bhramari (Humming Bee Breath): Helps in stress-related digestive disorders like IBS.

Meditation and Relaxation

- Yoga Nidra: Induces deep relaxation, reducing stress-related GI disorders.
- Mindfulness Meditation: Enhances the gut-brain connection and improves digestion.

Dietary and Lifestyle Recommendations

- Encouraging mindful eating and chewing food thoroughly.
- Maintaining regular meal timings to support circadian rhythms.
- Reducing intake of processed and spicy foods.
- Incorporating probiotics and fiber-rich foods for gut health.

- Define gastrointestinal disorders and explain their common causes.
- ➤ Describe the pathophysiology of GERD and inflammatory bowel disease.
- Classify gastrointestinal disorders and provide examples of each category.
- List common clinical characteristics of GI disorders and their impact on daily life.
- Discuss conventional medical treatments for gastrointestinal disorders.

Definition, pathophysiology, classification, clinical characteristics, medical management,

and yogic management of Crohn's disease.

Introduction

Crohn's disease is a chronic inflammatory bowel disease (IBD) that primarily affects the gastrointestinal (GI) tract. It is characterized by inflammation that can occur anywhere from the mouth to the anus but most commonly affects the terminal ileum and colon. This unit delves into the definition, pathophysiology, classification, and clinical characteristics of Crohn's disease. It also explores conventional medical management and evidence-based yogic approaches for symptom relief and overall well-being. Understanding Crohn's disease from a multidimensional perspective allows for a holistic approach to therapy, combining medical and yogic interventions for optimal patient outcomes.

Definition and Pathophysiology of Crohn's Disease

Crohn's disease is an immune-mediated disorder that leads to chronic inflammation of the digestive tract. Unlike ulcerative colitis, which affects only the colon and rectum, Crohn's disease can involve any segment of the gastrointestinal tract, often presenting patchy, transmural (full-thickness) inflammation. The exact etiology remains unclear but is believed to be influenced by genetic, immunological, and environmental factors. The pathophysiology of Crohn's disease involves an exaggerated immune response to intestinal microbiota in genetically predisposed individuals. Dysregulation of the mucosal immune system results in continuous inflammation, leading to ulceration, fibrosis, and strictures. The disruption of the gut barrier function further exacerbates inflammation, leading to complications such as fistulas, abscesses, and malnutrition.

Classification of Crohn's Disease

Crohn's disease can be classified based on the Montreal classification system, which considers factors such as age at diagnosis, disease location, and disease behavior:

• Age of Onset:

o A1: Below 16 years

o A2: 17–40 years

o A3: Above 40 years

• Location:

- o L1: Terminal ileum
- o L2: Colon
- o L3: Ileocolon
- L4: Upper GI involvement

• Disease Behavior:

- o B1: Non-stricturing, non-penetrating
- o B2: Stricturing
- o B3: Penetrating
- P: Perianal disease

Clinical Characteristics of Crohn's Disease

Patients with Crohn's disease present with a variety of symptoms, including:

- Chronic diarrhea, often with mucus or blood
- Abdominal pain and cramping
- Weight loss and malnutrition
- Fatigue and fever
- Perianal complications such as fistulas and abscesses
- Extraintestinal manifestations such as arthritis, uveitis, and skin disorders (e.g., erythema nodosum, pyoderma gangrenosum)

Medical Management of Crohn's Disease

Medical management aims to induce and maintain remission while preventing complications. Treatment options include:

- Aminosalicylates (5-ASA): Used for mild cases, though their efficacy in Crohn's is limited
- **Corticosteroids:** Used for acute flare-ups but not suitable for long-term maintenance due to side effects.
- Immunomodulators (e.g., azathioprine, methotrexate): Help in reducing immune system activity and maintaining remission.
- Biologic Therapies (TNF inhibitors, integrin inhibitors): Target specific inflammatory pathways and are effective in moderate-to-severe disease.
- Antibiotics (e.g., metronidazole, ciprofloxacin): Used for complications like abscesses and fistulas.

• **Surgical Intervention:** Required for complications like bowel obstruction, perforation, or refractory disease.

Yogic Management of Crohn's Disease

Yoga provides a holistic approach to managing Crohn's disease by reducing stress, enhancing gut motility, and promoting overall well-being. The following yogic practices have shown benefits in IBD management:

• Asanas (Physical Postures):

- o Pavanamuktasana (Wind-Relieving Pose): Helps relieve bloating and improves digestion.
- Ardha Matsyendrasana (Half Lord of the Fishes Pose): Stimulates abdominal organs and promotes gut health.
- Setu Bandhasana (Bridge Pose): Strengthens abdominal muscles and reduces stress.

• Pranayama (Breath Control):

- Anulom Vilom (Alternate Nostril Breathing): Balances the nervous system and reduces stress-induced flare-ups.
- Bhastrika Pranayama (Bellows Breathing): Stimulates metabolism and improves oxygenation.

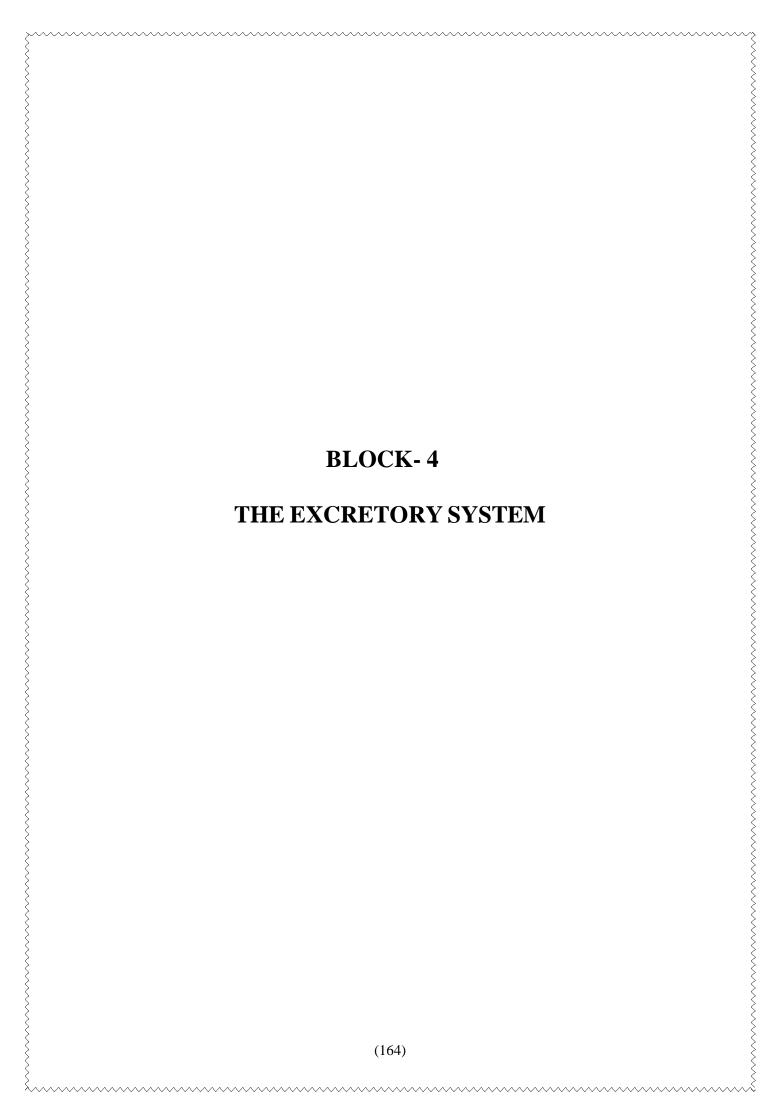
• Meditation and Relaxation Techniques:

- Mindfulness-based stress reduction (MBSR) has been shown to help patients manage symptoms.
- Yoga Nidra (deep relaxation) reduces stress and enhances healing.

• Dietary and Lifestyle Modifications:

- o A sattvic diet (light, easy-to-digest food) is recommended.
- Avoiding inflammatory foods such as processed sugar, dairy, and gluten.
- o Hydration and regular meal timings to maintain gut health.

- ➤ Define Crohn's disease and explain its pathophysiology.
- ➤ What are the common clinical characteristics of Crohn's disease?
- ➤ Discuss the medical treatment strategies for Crohn's disease.
- ➤ How can yoga be integrated into the management of Crohn's disease?



Learning Objectives

Here are the learning objectives of the block:

- To understand the types, causes, and pathophysiology of Diabetes Mellitus and its medical and yogic management.
- To classify and explain the clinical characteristics of Type 1 and Type 2 diabetes with their respective treatment approaches.
- To define and categorize obesity, its causes, clinical symptoms, and both medical and yogic management strategies.
- To explore the causes, symptoms, and treatment options for chronic renal failure, including medical and yogic approaches.
- To understand the formation, symptoms, and medical treatment of renal stones, along with yoga-based preventive measures.
- To integrate yogic practices as a complementary approach to managing diabetes, obesity, and kidney-related disorders.

Learning Outcomes

Here are the learning objectives of the block:

- Explain the causes, types, and pathophysiology of Diabetes Mellitus and its treatment options.
- Differentiate between Type 1 and Type 2 diabetes and discuss their medical and yogic management.
- Define obesity, its classification, and the role of yoga in weight management.
- Identify the causes and symptoms of chronic renal failure and discuss effective treatment approaches.
- Describe the formation, symptoms, and treatment of renal stones, including yogic therapy.

Diabetes Mellitus Types 1 and 2: Definition, Pathophysiology, Categorization, and Clinical Characteristics. Yogic management and medical management.

Introduction

Diabetes Mellitus (DM) is a chronic metabolic disorder characterized by hyperglycemia resulting from defects in insulin secretion, insulin action, or both. It is classified mainly into Type 1 and Type 2 diabetes. Type 1 diabetes is an autoimmune condition leading to absolute insulin deficiency, whereas Type 2 diabetes is associated with insulin resistance and relative insulin deficiency. The disease significantly impacts multiple organ systems, including the excretory system, due to the potential development of diabetic nephropathy, a leading cause of end-stage renal disease (ESRD). This unit will explore the definition, pathophysiology, categorization, and clinical characteristics of Type 1 and Type 2 diabetes. Additionally, it will discuss conventional medical management and yogic interventions for effective diabetes control.

Definition of Diabetes Mellitus

Diabetes Mellitus is a group of metabolic diseases characterized by chronic hyperglycemia due to inadequate insulin production or action. It affects carbohydrate, fat, and protein metabolism and leads to complications affecting the cardiovascular, nervous, and renal systems.

Pathophysiology of Diabetes Mellitus

• Type 1 Diabetes Mellitus (T1DM):

 Caused by autoimmune destruction of pancreatic beta cells in the islets of Langerhans.

- Leads to absolute insulin deficiency.
- o Patients require lifelong insulin therapy.
- Symptoms include polyuria, polydipsia, weight loss, and fatigue.

• Type 2 Diabetes Mellitus (T2DM):

- Primarily caused by insulin resistance combined with inadequate insulin secretion.
- o Associated with obesity, sedentary lifestyle, and genetic predisposition.
- Can initially be managed through lifestyle modifications and oral hypoglycemic agents but may progress to require insulin therapy.

 Symptoms may be less pronounced but include fatigue, slow wound healing, and recurrent infections.

Categorization of Diabetes Mellitus

- Type 1 Diabetes Mellitus (T1DM): Autoimmune-mediated beta-cell destruction leading to absolute insulin deficiency.
- **Type 2 Diabetes Mellitus (T2DM):** Characterized by insulin resistance and relative insulin deficiency.
- **Gestational Diabetes Mellitus (GDM):** Diabetes diagnosed for the first time during pregnancy, increasing the risk of Type 2 diabetes in the future.
- Other Specific Types: Includes monogenic diabetes syndromes, secondary diabetes due to endocrine disorders, and drug-induced diabetes.

Clinical Characteristics

• Type 1 DM:

- Onset usually in childhood or adolescence.
- Sudden onset of symptoms.
- o Presence of autoantibodies (e.g., GAD, IA-2, and ZnT8).
- Ketosis-prone.

• Type 2 DM:

- o Onset usually in adulthood but increasing in younger populations.
- o Gradual onset and often asymptomatic initially.
- o Associated with obesity, hypertension, and dyslipidemia.
- Strong family history.

Medical Management of Diabetes Mellitus

• Type 1 DM:

- o Insulin therapy (basal-bolus regimen, insulin pumps).
- o Continuous glucose monitoring (CGM) and regular blood sugar checks.
- Nutritional therapy and carbohydrate counting.

• Type 2 DM:

- o Lifestyle modifications (diet, exercise, weight management).
- Oral hypoglycemic agents (e.g., metformin, sulfonylureas, SGLT2 inhibitors, DPP-4 inhibitors).
- o Insulin therapy in advanced cases.

Yogic Management of Diabetes Mellitus

Yoga has been recognized as an effective complementary therapy for diabetes management. It helps regulate blood sugar levels, improve insulin sensitivity, reduce stress, and enhance overall well-being. The following yogic practices are beneficial for diabetes management:

• Asanas (Postures):

- Dhanurasana (Bow Pose): Stimulates pancreatic function and improves digestion.
- Ardha Matsyendrasana (Half Spinal Twist): Enhances pancreatic stimulation and detoxification.
- Paschimottanasana (Seated Forward Bend): Aids in abdominal organ stimulation and stress reduction.
- Bhujangasana (Cobra Pose): Strengthens the pancreas and kidneys.

• Pranayama (Breathing Techniques):

- Anulom Vilom (Alternate Nostril Breathing): Enhances insulin sensitivity and reduces stress.
- o Bhastrika (Bellows Breath): Improves oxygen supply and metabolism.
- Kapalabhati (Skull Shining Breath): Boosts pancreatic activity and helps regulate blood sugar.

• Meditation and Relaxation Techniques:

- Yoga Nidra (Yogic Sleep): Reduces stress-induced hyperglycemia and improves sleep quality.
- o Mindfulness Meditation: Helps control emotional eating and stress levels.

• Lifestyle Modifications:

- Healthy diet rich in whole grains, fiber, and low glycemic index foods.
- Regular physical activity and yoga practice.
- Stress management through meditation and relaxation techniques.
- Adequate hydration and sleep hygiene.

- Define Diabetes Mellitus and describe its major types.
- Explain the pathophysiology of Type 1 and Type 2 diabetes.
- ➤ What are the key clinical characteristics of Type 1 and Type 2 diabetes?
- > Discuss the role of insulin in glucose metabolism and its dysfunction in diabetes.
- Describe the medical management strategies for diabetes.

Defining, classifying, pathophysiological, clinical, medical, and yogic management of obesity

Introduction

Obesity is a complex and multifactorial health condition that has emerged as a global epidemic, affecting millions of people worldwide. It is characterized by excessive body fat accumulation, which may lead to adverse health outcomes. This unit explores obesity in detail, covering its definition, classification, pathophysiological mechanisms, clinical implications, medical management, and the role of yoga therapy in addressing this condition. Special emphasis is placed on the excretory system's role in obesity and how yogic practices can aid in maintaining optimal metabolic health. By the end of this unit, learners will develop a comprehensive understanding of obesity from multiple perspectives and acquire knowledge on evidence-based yoga therapy techniques for its prevention and management.

Definition and Classification of Obesity

Obesity is defined as an abnormal or excessive fat accumulation that poses health risks. It is commonly assessed using the Body Mass Index (BMI), where a BMI of 30 or greater is classified as obese. Based on severity, obesity is categorized into three classes:

- Class I: BMI 30-34.9 (Moderate obesity)
- Class II: BMI 35-39.9 (Severe obesity)
- Class III: BMI ≥40 (Morbid obesity)

Additional classification methods include waist-to-hip ratio and body fat percentage, which help in assessing obesity-related risks beyond BMI alone.

Pathophysiology of Obesity

The development of obesity is influenced by genetic, hormonal, environmental, and lifestyle factors. The underlying pathophysiology involves:

- **Energy Imbalance:** Excess caloric intake surpasses energy expenditure, leading to fat storage.
- **Hormonal Dysregulation:** Leptin resistance and insulin resistance play key roles in weight gain and metabolic disturbances.
- **Inflammatory Processes:** Chronic low-grade inflammation in adipose tissue contributes to metabolic syndrome and organ dysfunction.
- **Gut Microbiota Influence:** Alterations in gut microbiota can affect metabolism, appetite, and fat storage.

• Excretory System Involvement: The kidneys play a crucial role in regulating metabolic waste, and obesity-related dysfunction can impair renal function, leading to conditions like chronic kidney disease (CKD).

Clinical Manifestations of Obesity

Obesity is associated with numerous health complications, including:

- **Metabolic Disorders:** Type 2 diabetes, hypertension, and dyslipidemia.
- Cardiovascular Diseases: Increased risk of atherosclerosis, stroke, and heart failure.
- **Respiratory Issues:** Obstructive sleep apnea and reduced lung function.
- **Renal Complications:** Obesity-related nephropathy due to glomerular hyperfiltration and increased sodium retention.
- **Musculoskeletal Disorders:** Osteoarthritis and joint pain due to excessive weightbearing.
- **Psychosocial Implications:** Anxiety, depression, and low self-esteem often accompany obesity.

Medical Management of Obesity

Medical interventions for obesity include:

- **Dietary Modifications:** Caloric restriction and balanced nutrient intake.
- **Physical Activity:** Regular exercise to enhance energy expenditure.
- **Pharmacotherapy:** Anti-obesity medications such as orlistat and GLP-1 receptor agonists.
- **Surgical Interventions:** Bariatric surgery (e.g., gastric bypass, sleeve gastrectomy) for severe cases.
- **Behavioral Therapy:** Cognitive-behavioral approaches to modify eating patterns and lifestyle choices.

Yogic Management of Obesity

Yoga therapy is an effective, holistic approach to obesity management. It integrates physical postures, breath control, mindfulness, and dietary regulation to promote weight loss and overall well-being.

Yogic Practices for Obesity

- 1. Asanas (Postures):
 - Surya Namaskar (Sun Salutation): Enhances metabolism and cardiovascular endurance.
 - o **Pawanmuktasana (Wind-Relieving Pose):** Aids digestion and gut health.

- Bhujangasana (Cobra Pose): Stimulates abdominal organs and promotes fat metabolism.
- Trikonasana (Triangle Pose): Strengthens core muscles and reduces fat accumulation.
- o **Utkatasana (Chair Pose):** Engages large muscle groups, aiding weight loss.

2. Pranayama (Breathing Techniques):

- Kapalabhati (Skull-Shining Breath): Accelerates fat metabolism and detoxification.
- o **Bhastrika** (**Bellows Breath**): Enhances oxygen supply and energy levels.
- Anuloma Viloma (Alternate Nostril Breathing): Balances metabolism and relieves stress-induced eating.

3. Meditation and Mindfulness:

- o Reduces stress-related overeating and emotional eating patterns.
- o Enhances self-awareness and body consciousness.

4. Dietary Guidelines in Yoga Therapy:

- o Satvik diet with fresh fruits, vegetables, whole grains, and herbal teas.
- o Avoidance of processed foods, excessive sugars, and high-fat meals.

5. Detoxification Practices (Shatkarmas):

- o **Jal Neti (Nasal Cleansing):** Enhances respiratory efficiency and oxygenation.
- Vaman Dhauti (Stomach Cleansing): Helps in metabolic regulation.
- Basti (Colon Cleansing): Supports excretory function and gut health.

- ➤ Define obesity and explain its classification based on BMI.
- ➤ Describe the pathophysiological mechanisms contributing to obesity.
- Discuss the role of the excretory system in obesity and its complications.
- ► Identify common clinical manifestations associated with obesity.

Causes, symptoms, medical treatment, and yogic management of chronic renal failure; Medical and yogic therapy of renal stones.

Introduction

The human excretory system plays a crucial role in eliminating waste products and maintaining homeostasis. The kidneys, as the primary excretory organs, filter blood, remove toxins, and regulate fluid and electrolyte balance. However, various conditions can impair renal function, leading to severe complications. This unit explores **chronic renal failure** (**CRF**) and **renal stones**, their causes, symptoms, medical interventions, and the role of yoga therapy in managing and improving these conditions. Through an integrative approach, students will learn how medical science and yogic practices complement each other in promoting renal health and overall well-being.

Chronic Renal Failure (CRF)

Causes of Chronic Renal Failure

CRF is a progressive loss of kidney function over time. Several factors contribute to its onset, including:

- Diabetes Mellitus: Uncontrolled blood sugar levels damage nephrons, leading to diabetic nephropathy.
- **Hypertension**: High blood pressure exerts excessive strain on renal blood vessels, causing kidney damage.
- **Glomerulonephritis**: Inflammation of the kidney's filtering units leads to impaired filtration and renal failure.
- **Polycystic Kidney Disease (PKD)**: A genetic disorder causing fluid-filled cysts that interfere with kidney function.
- **Obstructive Uropathy**: Blockages in the urinary tract (such as stones or tumors) increase pressure and damage kidneys.
- Chronic Infections and Toxin Exposure: Repeated kidney infections (pyelonephritis) and exposure to nephrotoxic drugs and heavy metals contribute to renal decline.

Symptoms of Chronic Renal Failure

CRF progresses through different stages, with symptoms worsening over time. Common symptoms include:

• Fatigue and weakness due to reduced erythropoietin production, leading to anemia.

- Fluid retention, causing swelling in the legs, ankles, and around the eyes.
- Shortness of breath due to fluid accumulation in the lungs.
- Nausea, vomiting, and loss of appetite resulting from toxin buildup.
- Itchy skin and muscle cramps caused by electrolyte imbalances.
- Difficulty concentrating and confusion due to toxin accumulation in the brain.

Medical Treatment for Chronic Renal Failure

The treatment of CRF focuses on slowing disease progression, managing symptoms, and preventing complications:

- **Medications**: ACE inhibitors and ARBs to control blood pressure, erythropoietinstimulating agents for anemia, and phosphate binders to manage bone disease.
- **Dialysis**: Hemodialysis and peritoneal dialysis help remove waste products when kidney function is significantly impaired.
- **Kidney Transplant**: For end-stage renal disease, transplantation is the definitive treatment.
- **Dietary Modifications**: Reduced sodium, potassium, and protein intake to prevent further damage and complications.

Yogic Management of Chronic Renal Failure

Yoga therapy can aid in the holistic management of CRF by improving blood circulation, reducing stress, and enhancing overall kidney function.

Asanas:

- o Ardha Matsyendrasana (Half Spinal Twist) to enhance kidney function.
- o Paschimottanasana (Seated Forward Bend) to stimulate renal circulation.
- Supta Baddha Konasana (Reclining Bound Angle Pose) for relaxation and stress reduction.

• Pranayama (Breathing Techniques):

- Nadi Shodhana (Alternate Nostril Breathing) for oxygenation and toxin elimination.
- o Bhramari (Humming Bee Breath) to reduce stress and blood pressure.

Meditation and Relaxation Techniques:

 Yoga Nidra to enhance mental well-being and reduce stress-related kidney damage.

Renal Stones

Causes of Renal Stones

Renal stones (kidney stones) form due to the crystallization of minerals and salts in the kidneys. The primary causes include:

- **Dehydration**: Inadequate water intake leads to concentrated urine, increasing the risk of stone formation.
- **High Oxalate or Calcium Intake**: Excessive consumption of oxalate-rich foods (spinach, nuts) or calcium supplements can contribute to stone formation.
- **High Protein and Sodium Diet**: Animal proteins and excess salt increase calcium and uric acid excretion, leading to stone development.
- **Urinary Tract Infections (UTIs)**: Chronic infections alter urine composition and promote stone formation.

Medical Treatment of Renal Stones

Treatment depends on stone size and composition:

- **Hydration and Dietary Changes**: Increased water intake and dietary adjustments to reduce stone formation.
- **Medications**: Pain relievers, alpha-blockers for smooth passage of stones, and citrate supplements to prevent calcium stones.

• Medical Procedures:

- Extracorporeal Shock Wave Lithotripsy (ESWL) to break stones into smaller pieces.
- o Ureteroscopy to remove or break stones using laser techniques.
- o Percutaneous Nephrolithotomy for large stones requiring surgical removal.

Yogic Therapy for Renal Stones

Yoga can aid in preventing and managing kidney stones by improving hydration, reducing stress, and enhancing kidney function.

Asanas:

- o Bhujangasana (Cobra Pose) to stimulate kidney function.
- Pawanmuktasana (Wind-Relieving Pose) to improve digestion and reduce stone formation.
- Uttanpadasana (Raised Leg Pose) to strengthen abdominal and kidney function.

• Pranayama:

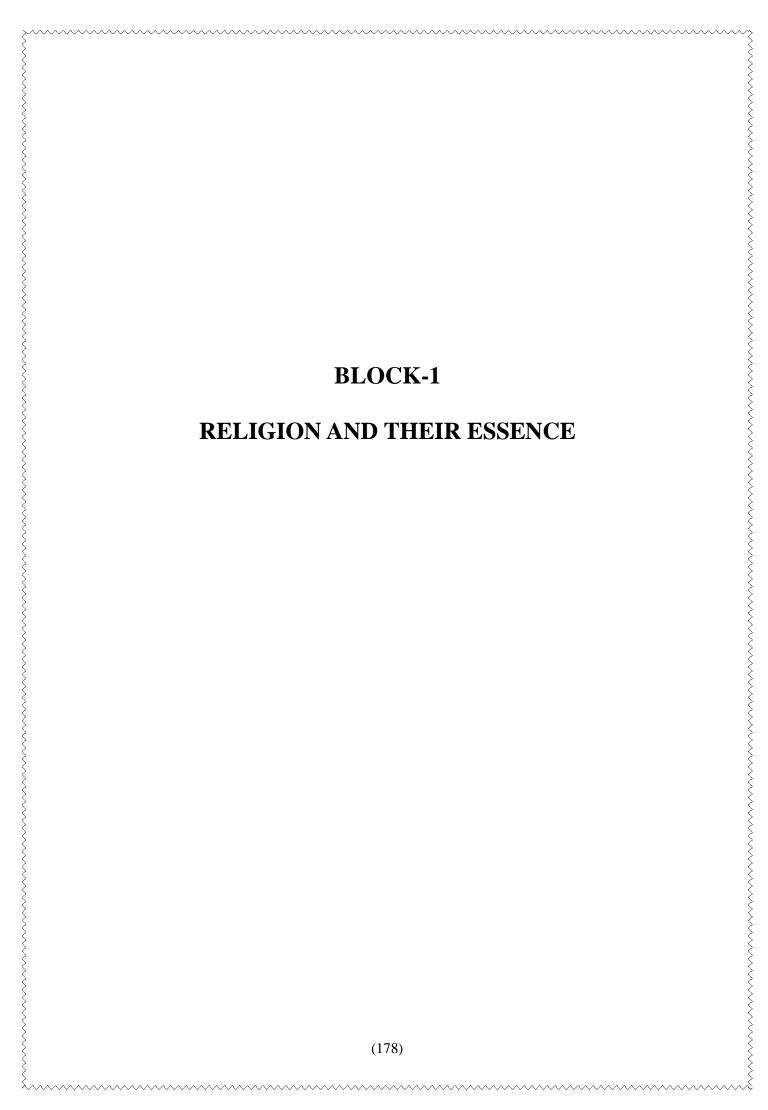
- Kapalabhati (Skull-Shining Breath) to detoxify the kidneys and urinary system.
- o Bhastrika (Bellows Breath) for improved oxygenation and kidney function.

• Hydration Awareness and Ayurvedic Practices:

- Lemon water and herbal teas (like coriander and cumin-infused water) to prevent crystal formation.
- Meditation and stress reduction techniques to maintain overall health.

- ➤ What are the primary causes of chronic renal failure, and how does each contribute to kidney damage?
- > Describe the common symptoms of chronic renal failure and explain why they occur.
- ➤ What are the medical treatment options for chronic renal failure, and how do they help manage the condition?
- ➤ How can yoga therapy benefit individuals with chronic renal failure? List specific asanas and pranayama techniques.
- ➤ What are the common causes of renal stones, and how can dietary modifications prevent their formation?

COURSE DETAILS-5 SUBJECT NAME-YOGA IN WORLD RELIGIOUS COURSE CODE-MSY-CT-305



Learning Objectives:

Here are the learning objectives for this block:

- To understand the meaning and fundamental concept of religion.
- To study the principles and goal of life in Jainism.
- To explore the teachings and life goal in Buddhism.
- To learn about Islamic beliefs and purpose of human life.
- To understand Christian values and life's goal in Christianity.
- To gain insight into the philosophy and essence of Sufism.
- To compare human life goals across different religions.
- To appreciate the spiritual unity underlying religious diversity.

Learning Outcomes:

Here are the learning outcomes for this block:

- Define religion and explain its essential purpose.
- Describe Jain philosophy and its view on human life's goal.
- Explain Buddhist teachings and path to liberation.
- Outline the Islamic understanding of life's purpose.
- Summarize Christian beliefs about salvation and human life.
- Illustrate the essence of Sufism and its spiritual focus.
- Compare goals of life as taught in various religions.
- Develop respect for diverse religious paths and values.

UNIT-1

Religions and Their Essence -Part I: Meaning of Religion; Introduction to Jainism and Goal of human life in Jainism; Introduction to Buddhism and Goal of human life in Buddhism

Meaning of Religion

Religion is a complex and multifaceted concept that plays a significant role in the lives of individuals and societies. At its core, religion is a system of beliefs, practices, rituals, and moral principles that connect human beings with what they perceive as sacred, divine, or ultimate reality.

Religion

There are many ways to define religion, depending on philosophical, theological, sociological, and psychological perspectives. Here are some notable definitions:

Theological

Religion is a system of faith and worship directed toward a higher power or deity (e.g., God, gods, or a spiritual force).

Philosophical

Religion is a way of understanding the ultimate purpose and meaning of life and the universe.

Sociological (Émile Durkheim)

Religion is a unified system of beliefs and practices relative to sacred things, which unites people into a moral community.

Psychological (William James)

Religion is the feelings, acts, and experiences of individuals in their solitude, in relation to whatever they consider divine.

Core Elements of Religion

Belief System or Doctrine

Every religion has a set of beliefs or teachings about life, the universe, and the divine (e.g., creation, life after death, salvation).

Sacred Texts and Traditions

Religions often have holy books or scriptures (e.g., the Bible, Quran, Vedas) that guide followers in beliefs and practices.

Rituals and Worship

Rituals like prayer, fasting, and ceremonies (weddings, funerals, etc.) are central to religious life.

Moral and Ethical Code

Religions usually prescribe guidelines for good conduct and moral behavior (e.g., Ten Commandments, the Five Precepts in Buddhism).

Community of Believers

Religion often involves a community or group that shares common beliefs and worship practices.

Spiritual Experiences

Many people seek a direct or personal connection with the divine through meditation, prayer, or mystical experiences.

Symbols and Sacred Places

Religious practices may include symbols (like the cross or crescent moon) and sacred spaces (churches, temples, mosques).

Functions of Religion

Personal Meaning: Helps individuals find purpose and direction in life.

Social Cohesion: Brings people together and fosters a sense of community.

Moral Guidance: Provides ethical standards and values.

Psychological Comfort: Offers hope, comfort in suffering, and answers to existential

questions.

Cultural Identity: Influences art, music, laws, and customs.

Types of Religion

Monotheistic: Belief in one God (e.g., Christianity, Islam, Judaism).

Polytheistic: Belief in multiple gods (e.g., Hinduism, Ancient Greek religion).

Philosophical: Focus on spiritual practice or ethical living without a personal deity (e.g.,

Buddhism, Jainism).

Introduction to Jainism and Goal of human life in Jainism

Jainism is one of the oldest religions in the world, originating in north eastern India between the 7th and 5th centuries BCE. It emerged as a response to the rituals and sacrifices prevalent in Vedic traditions at the time. While historical accounts often credit Mahavira (599–527 BCE), the 24th Tirthankara, as its founder, Jains believe that their religion has existed eternally and was revealed by a series of 24 Tirthankaras (divine teachers) in each universal cycle. Mahavira is regarded as the last Tirthankara of this cycle.

Key Facts about Jainism:

- **Founder:** Jainism does not have a single founder. It was revitalized by Mahavira, the 24th and last Tirthankara (spiritual teacher), around the 6th century BCE.
- Sacred Texts: Agamas (scriptures composed by Mahavira's disciples).
- Followers: Known as Jains.
- **Symbol:** The hand with a wheel (ahimsa symbol), symbolizing non-violence and the cycle of rebirth.

Core Principles of Jainism

- Ahimsa (Non-violence): Non-injury in thought, word, and deed to all living beings.
- Satya (Truth): Always speak the truth.
- **Asteya (Non-stealing):** Do not take anything that is not freely given.
- **Brahmacharya** (Celibacy/Chastity): Control over desires; complete celibacy for monks and spiritual restraint for householders.
- Aparigraha (Non-possession): Detachment from material things and minimizing desires.

Goal of Human Life in Jainism

The ultimate goal of human life in Jainism is Moksha — liberation of the soul from the cycle of birth, death, and rebirth (known as samsara).

What is Moksha?

Moksha is a state of pure, infinite consciousness and bliss, where the soul is free from all karmic bonds and no longer needs to be reborn.

It is the highest state of existence — a soul that has achieved moksha is called a Siddha (liberated soul).

Follow the Three Jewels (Ratnatraya):

Right Faith (Samyak Darshan): Believing in the truth taught by the Tirthankaras.

Right Knowledge (Samyak Jnana): Understanding the soul, karma, and reality.

Right Conduct (Samyak Charitra): Living a disciplined life according to Jain principles.

Eliminate Karma: All actions generate karma, which binds the soul. Through austerity, meditation, and ethical living, one can burn past karmas and stop creating new ones.

Role of Human Life

In Jainism, human birth is considered very rare and precious it is only in human form that a soul can practice spiritual discipline and achieve moksha. Therefore, life should not be wasted in material pursuits but should be used to:

- Purify the soul
- Practice non-violence and truth
- Renounce attachments
- Seek knowledge and inner peace

Introduction to Buddhism and Goal of human life in Buddhism

Buddhism is a non-theistic religion and philosophical system based on the teachings of Siddhartha Gautama, who is known as the Buddha ("The Enlightened One"). It originated in India around the 6th century BCE and has spread throughout Asia and beyond, influencing millions of people with its focus on spiritual development, ethical conduct, and mental discipline.

Founding and Background

Founder: Siddhartha Gautama (c. 563 BCE – c. 483 BCE), born in present-day Nepal.

Title: The Buddha (meaning "Awakened" or "Enlightened One").

Sacred Texts: The Tripitaka (Pali Canon), Sutras, and other collections depending on the school of Buddhism.

Major Branches

- Theravāda ("The Way of the Elders") prevalent in Sri Lanka, Thailand, Myanmar.
- Mahayāna ("The Great Vehicle") popular in China, Japan, Korea.
- Vajrayāna ("The Diamond Vehicle") mainly in Tibet and Mongolia.

Core Teachings of Buddhism

1. The Four Noble Truths

These form the foundation of all Buddhist thought:

Dukkha – Life is suffering or unsatisfactory.

Samudaya – The cause of suffering is desire and attachment (craving).

Nirodha – The end of suffering is possible by eliminating desire.

Magga – There is a path to end suffering, known as the Eightfold Path.

2. The Noble Eightfold Path

The way to overcome suffering and achieve enlightenment:

- Right View
- Right Intention
- Right Speech
- Right Action
- Right Livelihood
- Right Effort
- Right Mindfulness
- Right Concentration
- These are grouped into three core aspects:
- Wisdom (Prajñā)
- Ethical Conduct (Śīla)
- Mental Discipline (Samādhi)

Goal of Human Life in Buddhism

The ultimate goal of life in Buddhism is to achieve Nirvana (Pali: Nibbāna) — a state of perfect peace, liberation, and freedom from suffering and the cycle of rebirth (samsāra).

What is Nirvana?

- Nirvana is a state beyond all suffering, desire, ego, and karma.
- It is not a place or heaven but a state of being the cessation of all mental defilements and the complete realization of truth.
- It means extinguishing the fire of craving, hatred, and ignorance.

Samsāra and Karma

- Samsāra refers to the endless cycle of birth, death, and rebirth.
- Karma is the law of moral causation good actions lead to good results; bad actions lead to suffering.
- Escaping samsāra requires cleansing the mind, gaining insight into the true nature of reality, and following the Noble Eightfold Path.

Role of Human Life

- Human birth is extremely rare and highly valuable in Buddhism.
- It provides the best opportunity to practice the Dharma (Buddha's teachings) and attain enlightenment.
- Unlike other realms of existence (e.g., hell beings, animals, gods), humans have the right balance of suffering and reason to seek spiritual liberation.

- ➤ Define religion from a sociological perspective and explain its role in fostering social cohesion.
- ➤ Identify and briefly describe the core principles of Jainism. How do these principles guide adherents toward achieve Moksha?
- ➤ Compare and contrast the Four Noble Truths and the Noble Eightfold Path in Buddhism. How do these teachings aim to alleviate human suffering?
- ➤ Discuss the significance of human life in Jainism and Buddhism. Why are human beings considered uniquely positioned to attain liberation in these traditions?
- Explain the concept of Nirvana in Buddhism. How does the understanding of Samsara and Karma relate to the attainment of Nirvana?

UNIT-2

Religions and Their Essence-Part II: Introduction to Islam and Goal of human life in Islam; Introduction to Christianity and Goal of human life in Christianity.

Introduction to Islam and Goal of human life in Islam

Introduction to Islam

Islam is a monotheistic Abrahamic religion that believes in complete submission to the will of Allah (Arabic for God). It is the second-largest religion in the world, with over 1.9 billion followers, known as Muslims.

Key Facts about Islam

Founder: Prophet Muhammad (peace be upon him), regarded as the last and final messenger of God.

Origin: 7th century CE in Mecca, present-day Saudi Arabia.

Sacred Text: The Qur'an – believed to be the direct word of God revealed to Prophet

Muhammad.

Language of Scripture: Classical Arabic.

Followers: Muslims.

Major Branches:

Sunni (majority)

Shia (minority but significant)

Core Beliefs in Islam - The Six Articles of Faith

- **Belief in Allah (God):** The one, indivisible, all-powerful, all-knowing Creator.
- **Belief in Angels:** Created beings who carry out God's commands.
- Belief in the Divine Books: Including the Torah, Psalms, Gospel, and final revelation

 the Qur'an.
- **Belief in the Prophets:** From Adam to Muhammad, sent to guide humanity.
- **Belief in the Day of Judgment:** All humans will be resurrected and judged by God.
- **Belief in Qadar (Divine Decree):** Everything happens according to God's knowledge and will.

The Five Pillars of Islam (Practices)

Shahada (Faith): Declaring belief in the oneness of God and Muhammad as His Messenger.

Salah (Prayer): Performing five daily prayers facing Mecca.

Zakat (Charity): Giving a portion of wealth to the poor and needy.

Sawm (Fasting): Fasting from dawn to sunset during the month of Ramadan.

Hajj (Pilgrimage): A pilgrimage to the Kaaba in Mecca, required once in a lifetime for those

able.

Goal of Human Life in Islam

The ultimate goal of human life in Islam is to worship Allah, live righteously, and attain eternal success in the Hereafter (Akhirah), which means entering Paradise (Jannah).

1. Purpose of Life

According to the Qur'an:

"And I did not create the jinn and mankind except to worship Me."

Worship in Islam is not limited to rituals but includes every good action done with sincerity for God.

Humans are considered vicegerents (representatives) of God on Earth, entrusted with moral responsibility.

2. Attaining Success (Falah)

Success in Islam is not just worldly success, but:

Spiritual success: Closeness to Allah.

Moral success: living a life of honesty, justice, and compassion.

Eternal success: Entering Paradise in the afterlife.

"Whoever obeys Allah and His Messenger has certainly attained a great success."

3. Day of Judgment and the Hereafter

Life is viewed as a test, and every individual will be judged based on their beliefs and actions.

Those who sincerely believe in Allah, follow the teachings of Islam, and do good will be rewarded with Jannah (Paradise).

Those who reject faith or commit evil knowingly and do not repent may face punishment in Jahannam (Hell).

Religions and Their Essence-Part II: Introduction to Christianity and Goal of human life in Christianity.

Introduction to Christianity

Christianity is one of the world's largest religions, with approximately two billion followers worldwide. It is a monotheistic faith centered on the life, teachings, death, and resurrection of Jesus Christ, whom Christians believe to be the Son of God and the savior of humanity.

Historical Origins

Christianity emerged in the 1st century CE in Judea (modern-day Israel and Palestine) as a Jewish sect. It quickly spread throughout the Roman Empire and beyond, eventually becoming the official religion of the Roman Empire in the 4th century under Emperor Constantine.

Core Beliefs

Monotheism: Christians believe in one God who exists in three persons: the Father, the Son (Jesus Christ), and the Holy Spirit. This concept is known as the Trinity.

Divinity of Jesus: Christians believe that Jesus Christ is both fully divine and fully human, a doctrine known as the Incarnation.

Salvation through Christ: The central tenet of Christianity is that Jesus' death on the cross and subsequent resurrection provide the means for humanity's salvation.

The Bible: Christians regard the Bible as the inspired word of God, consisting of the Old and New Testaments.

Sin and Grace: Christianity teaches that all humans are born with original sin but can be saved through God's grace and faith in Jesus Christ.

Goal of Human Life in Christianity

The ultimate goal of human life in Christianity is to attain salvation and eternal life in communion with God. This goal is achieved through faith in Jesus Christ and living according to His teachings.

Key Aspects of the Christian Life Goal

Salvation: Christians believe that the primary purpose of human existence is to be reconciled with God through faith in Jesus Christ. This reconciliation addresses the separation caused by sin and allows for eternal life in God's presence.

Discipleship: Following Jesus' teachings and example is a crucial aspect of Christian life.

This involves striving to live ethically, showing love to others, and growing in one's faith.

Glorifying God: Christians are called to honour and glorify God in all aspects of their lives, recognizing Him as the source of all good things.

Spreading the Gospel: Known as the Great Commission, Christians are instructed to share their faith with others and make disciples throughout the world.

Spiritual Growth: Christians aim to develop a deeper relationship with God through prayer, study of scripture, and participation in church community.

Love and Service: Following Jesus' command to "love your neighbour as yourself," Christians are called to serve others and show compassion to those in need.

Transformation: The goal is not just to believe, but to be transformed by faith, becoming more Christ-like in character and actions.

Eternal Life: Christians believe that faith in Christ leads to eternal life after death, where they will dwell in perfect harmony with God.

The Role of Grace

A fundamental concept in Christianity is that salvation and the ability to live a godly life are not achieved through human effort alone, but through God's grace. This emphasizes the belief that eternal life is a gift from God, received through faith, rather than something earned through good works.

- Explain the significance of the Five Pillars of Islam. How do these pillars guide Muslims in their daily lives and spiritual practice?
- ➤ Discuss the concept of 'Falah' in Islam. What are the key aspects of success according to Islamic teachings?
- ➤ Describe the Islamic perspective on the Day of Judgment. What criteria does Islam emphasize for individuals to attain Paradise (Jannah)?
- ➤ What is the role of worship in Islam, and how is it defined beyond ritual practices? How does this contribute to a Muslim's purpose in life?
- Explain the belief in Qadar (Divine Decree) in Islam. How does this belief shape a Muslim's understanding of life events and their relationship with God?

UNIT-3

Religions and Their Essence-Part III: Introduction and Essence of Sufism and Goal of human life in Sufism.

INTRODUCTION

Sufism is the mystical dimension of Islam that emphasizes the inner, spiritual aspects of the religion. It emerged in the early centuries of Islam as a response to the growing materialism and worldliness within the Muslim community. Sufism, known as Tasawwuf in Arabic, focuses on developing a personal, intimate relationship with the Divine through various spiritual practices and disciplines.

The origins of Sufism can be traced back to the time of Prophet Muhammad, with some of his companions known as ahl-e-suffah (people of the bench) who devoted themselves to spiritual practices and meditation. Over time, Sufism evolved into a distinct spiritual path within Islam, incorporating elements from various philosophical and mystical traditions.

Essence of Sufism

The essence of Sufism lies in its pursuit of a direct, experiential knowledge of God. This mystical path is characterized by several key aspects:

1. Divine Love and Yearning

At the heart of Sufism is an intense love for God and an insatiable yearning to experience the Divine presence. Sufis strive to cultivate a deep, passionate relationship with God that transcends formal religious rituals. This concept of divine love was first articulated by early Sufi mystics like Rabi'ah al-'Adawiyah (d. 801), who emphasized a pure, disinterested love of God.

2. Inner Purification

Sufism emphasizes the purification of the heart and soul from worldly attachments and negative traits. This process, known as tazkiyah (purification), involves rigorous spiritual disciplines and self-reflection. Sufis believe that by cleansing the inner self, one can become a more perfect reflection of divine attributes.

3. Spiritual Enlightenment

Sufis seek spiritual enlightenment through various practices designed to awaken the heart and facilitate a transformative connection with the Divine. This enlightenment is often described

as a state of illumination (ishraq) where the seeker gains profound spiritual insights and experiences a sense of unity with God.

4. Universal Love and Compassion

A hallmark of Sufism is its emphasis on universal love and compassion for all of God's creation. Sufis strive to embody virtues such as patience, humility, and kindness in their interactions with others, seeing the divine presence in all beings.

5. Mystical Interpretation of Islamic Teachings

Sufis often interpret Islamic scriptures and teachings through a mystical lens, seeking deeper, esoteric meanings beyond the literal text. This approach, known as ta'wil, allows for a more nuanced and spiritual understanding of religious doctrines.

Goal of Human Life in Sufism

The ultimate goal of human life in Sufism is to achieve union with the Divine, a state known as fana (annihilation of the self in God). This spiritual journey involves several stages and objectives:

1. Attaining Ma'rifah (Gnosis)

The primary aim of a Sufi is to attain ma'rifah, which is direct, experiential knowledge of God. This goes beyond intellectual understanding and involves a deep, intuitive recognition of divine reality.

2. Becoming Insan-e-Kamil (Perfect Human)

Sufism aspires to transform the seeker into Insan-e-Kamil, or the perfect human being who fully embodies divine attributes. This state represents the highest potential of human spiritual development.

3. Achieving Fana and Baqa

The Sufi path culminates in fana, the annihilation of the ego and individual self in God. This is followed by baqa, or subsistence in God, where the seeker experiences a profound sense of unity with the Divine while maintaining their individual existence.

4. Realizing Wahdat al-Wujud (Unity of Being)

Many Sufis, particularly followers of Ibn Arabi's school of thought, aim to realize the concept of Wahdat al-Wujud, or the unity of all existence. This doctrine posits that all creation is a manifestation of God's attributes, leading to a profound sense of interconnectedness with all beings.


5. Serving Humanity

An essential aspect of the Sufi path is selfless service to humanity. Sufis believe that by serving God's creation with love and compassion, they draw closer to the Divine.

6. Continuous Spiritual Growth

The Sufi journey is seen as a lifelong process of spiritual growth and refinement. Seekers progress through various spiritual stations (maqamat) and states (ahwal), continuously deepening their relationship with God.

- ➤ What is the core essence of Sufism, and how does it differ from conventional Islamic practices? Explain the role of divine love and yearning in this spiritual path.
- ➤ Discuss the concept of tazkiyah (purification) in Sufism. How does this process contribute to the Sufi's journey toward spiritual enlightenment?
- ➤ What is the significance of the concept of 'fana' in Sufism? Explain how this idea ties into the ultimate goal of human life in Sufism.
- ➤ Describe the concept of Ma'rifah in Sufism. How does it differ from intellectual knowledge, and what is its role in the pursuit of union with the Divine?
- ➤ How does the Sufi belief in Wahdat al-Wujud (Unity of Being) shape their understanding of the universe and the interconnectedness of all creation?



Learning Objectives:

Here are the learning objectives for this block:

- To understand the concept of Anekantavada and Syadvada in Jainism.
- To study the Tri-ratnas and their relevance in Jain spiritual practice.
- To explore Kayotsarga and Prekshadhyana as yogic practices in Jainism.
- To gain insight into Buddhist philosophy and Skandha-vada.
- To learn the Four Noble Truths (Arya-satya) in Buddhism.
- To examine the Noble Eightfold Path as Bouddha-Yoga.
- To understand Tai Chi-based, Zen, Qi-gong, and G-Tum-O meditations.
- To analyze the role of yogic elements in Buddhist meditation systems.

Learning Outcomes:

Here are the learning outcomes for this block:

- 1. Explain Anekantavada and Syadvada as foundations of Jain thought.
- 2. Describe the significance of Tri-ratnas in Jain yoga philosophy.
- 3. Demonstrate understanding of Kayotsarga and Prekshadhyana techniques.
- 4. Define Skandha-vada and its implications in Buddhism.
- 5. Interpret the Four Noble Truths and their practical application.
- 6. Discuss the Noble Eightfold Path as a structured yogic path.
- 7. Identify characteristics of different Buddhist meditation forms.
- 8. Apply insights from Jain and Buddhist yoga in spiritual contexts.

UNIT-1

Yoga in Jainism: Anekantavada (Syadvada), Concept of Tri-ratnas, Concept of Kayotsarga (Prekshadhyana).

In Jainism, Yoga does not refer only to physical postures (as in some other traditions), but rather to the spiritual discipline of the mind, body, and speech that leads toward liberation (moksha).

The term "Yoga" in Jainism refers to the activity of the soul (jiva) through:

- Mind (manoyoga)
- Speech (vachanayoga)
- Body (kayayoga)

Purpose of Yoga in Jainism

The main aim of Jain yoga is to free the soul from karmic bondage and attain moksha (liberation), which is the ultimate goal of human life in Jainism.

Three Jewels (Ratnatraya) – Foundation of Jain Yoga:

Right Faith (Samyak Darshan)

Belief in truth, in the teachings of the Tirthankaras.

Right Knowledge (Samyak Jnana)

Understanding the soul, karma, and the nature of reality.

Right Conduct (Samyak Charitra)

Practicing ethical living, self-discipline, and non-violence.

Together, these form the path of liberation through yoga.

Anekantavada – The Doctrine of Non-One-Sidedness

Anekantavada is one of the most profound philosophical contributions of Jainism. It means:

Aneka-anta-vada" = "Doctrine of many-sided reality" or "multiplicity of viewpoints."

It teaches that truth and reality are complex and cannot be fully expressed by one single perspective.

Key Idea

No single human viewpoint can grasp the entire truth. Different people may perceive reality differently based on their perspective, and each of those views may contain partial truth.

The Classic Analogy: Blind Men and the Elephant

• Several blind men touch different parts of an elephant (trunk, leg, ear, tail).

- Each describes the elephant based on what they feel one says it's like a rope (tail), another says it's like a tree trunk (leg), etc.
- Each is right in their own perspective, but none captures the whole truth.
- This reflects Anekantavada: All viewpoints can hold truth, but truth is multidimensional.

Syadvada - The Doctrine of Conditional Predication

- Syadvada is a practical application of Anekantavada. It means "Doctrine of Conditional Statements".
- The word "Syat" means "in a certain respect" or "from a certain point of view".
- Every statement should be qualified by this idea acknowledging that our statement is only partially or conditionally true.

Example

- Syad asti (In some respect, it exists) when it's present.
- Syad nasti (In some respect, it does not exist) when it's broken.
- Syad asti nasti (In some respect it exists and does not exist) depending on time and condition.
- These seven logical possibilities help avoid absolutism and encourage tolerance of different views.

Importance of Anekantavada & Syadvada in Jain Yoga

- Encourages tolerance, humility, and open-mindedness.
- Promotes intellectual non-violence avoiding harsh or rigid thinking.
- Supports ethical living and right knowledge, which are essential in the yogic path to liberation.

Concept of Tri-ratnas, Concept of Kayotsarga (Prekshadhyana)

The Tri-Ratnas or Three Jewels are the foundation of Jain philosophy and spiritual practice. These three principles lead the soul toward liberation (moksha) — the ultimate goal of life in Jainism.

The Three Jewels Are

Samyak Darshan (Right Faith / Right View)

- It means having true faith in the teachings of the Tirthankaras and the reality of the sol.
- This includes belief in karma, the cycle of birth and rebirth (samsara), and the possibility of liberation.
- Without the right view, no spiritual progress is possible.
- It encourages respect, non-violence, and an open mind.

Samyak Jnana (Right Knowledge)

- Knowledge that is free from doubt, delusion, and falsehood.
- It must be clear, complete, and in harmony with right faith.
- Comes from studying Jain scriptures, introspection, and meditation.
- True knowledge reveals the nature of reality the soul, karma, time, space, and substances.

Samyak Charitra (Right Conduct)

The practical application of right faith and right knowledge in daily life.

It includes self-discipline, ethical behavior, non-violence, truthfulness, celibacy, non-possession, and forgiveness.

Monks and nuns follow this strictly, while laypersons follow to the best of their ability.

Together, these three jewels form the path to liberation

- Faith guides the heart,
- Knowledge illuminates the mind,
- Conduct purifies actions.

Concept of Kayotsarga (and Prekshadhyana)

- Kayotsarga (Sanskrit: "abandoning the body")
- Kayotsarga is a spiritual and meditative posture in Jainism which means "detachment from the body".
- It is a key yogic and meditative practice aimed at focusing entirely on the soul and ignoring bodily sensations or movements.

What Happens in Kayotsarga?

- The practitioner stands or sits motionless, with their body erect and mind focused inward.
- They gradually withdraw attention from the physical body and enter a state of inner stillness and self-awareness.
- The aim is to detach the soul from the body and mind, helping destroy karmic particles.

Psychological Benefit

- Kayotsarga enhances patience, self-control, peace of mind, and reduces attachment to physical discomfort.
- It is both a meditative posture and a mental attitude of detachment a preparation for deeper spiritual states.

Prekshadhyana (Perception Meditation)

Prekshadhyana is a more developed Jain meditation system, reintroduced in the 20th century by Acharya Mahapragya.

Meaning:

"Preksha" = to perceive deeply or to witness.

"Dhyana" = meditation.

Aim

To see the self through self-awareness and experience the pure soul directly.

Components of Prekshadhyana

- Perception of Body (Kayotsarga)
- Perception of Breathing (Swasa Preksha)
- Perception of Psychic Centers (Chakra Preksha)
- Color Meditation (Leshya Dhyan)
- Contemplation (Anupreksha) Thinking deeply on spiritual truths.

Benefits of Prekshadhyana

- Increases emotional balance, mental clarity, and spiritual discipline.
- Helps to cleanse karmic impurities and elevate consciousness.
- Promotes non-violence, truth, and inner peace.

- ➤ Define Yoga in Jainism and explain its primary objective.
- List and describe the Three Jewels (Ratnatraya) in Jainism and their significance in the path to liberation.
- ➤ Discuss the doctrines of Anekantavada and Syadvada, providing examples to illustrate their meanings.
- ➤ What is Kayotsarga, and how does it facilitate spiritual advancement in Jain meditation practices?
- Explain the concept of Prekshadhyana and its role in achieving self-realization and liberation in Jainism.

UNIT-2

Yoga in Buddhism-Part I: Introduction to Buddhism, Skandha-vada, Concept of Aryasatya or our Noble Truths.

Origin:

Buddhism is a major world religion and philosophy founded by Siddhartha Gautama, known as the Buddha ("the awakened one"), in the 6th–5th century BCE in India.

It emerged as a reform movement against ritualistic and caste-bound practices in Hinduism, focusing on personal spiritual awakening.

Core Teachings of Buddhism:

1. The Four Noble Truths (Chatur Arya Satya)

Dukkha – Life is full of suffering and dissatisfaction.

Samudaya – The cause of suffering is desire (craving or tanha).

Nirodha – Suffering can be ended.

Magga – The path to end suffering is the Noble Eightfold Path.

2. The Noble Eightfold Path – The practical guide to end suffering:

- Right View
- Right Intention
- Right Speech
- Right Action
- Right Livelihood
- Right Effort
- Right Mindfulness
- Right Concentration

3. Three Universal Truths:

- Anicca (Impermanence)
- Dukkha (Suffering)
- Anatta (No permanent self)

Goal of Life in Buddhism

- The ultimate aim is to attain Nirvana the liberation from the cycle of birth and death (samsara).
- Nirvana is a state of perfect peace, freedom from desires, ego, and suffering.

Skandha-vada (The Doctrine of Five Aggregates)

- Skandha-vada is a central Buddhist philosophical concept that explains the nature of a human being.
- The Buddha taught that what we call "self" is not a permanent soul or substance, but a combination of five constantly changing components, known as Skandhas (Pali: Khandhas).

The Five Skandhas (Aggregates):

Rupa (Form or Matter)

- Physical body and external form includes the five physical senses.
- The material aspect of existence (what you can see, touch, etc.)

Vedana (Sensation or Feeling)

- Our sensory experiences pleasant, unpleasant, or neutral.
- Arises from contact between sense organs and external objects.

Sanna (Perception or Recognition)

- The mental ability to recognize and label things.
- Helps in identifying sounds, images, smells, etc.

Sankhara (Mental Formations or Volitions)

- Thoughts, intentions, habits, and karmic forces.
- The moral and psychological drives that shape our actions and reactions.

Vinnana (Consciousness)

- Awareness or knowing the ongoing stream of experience.
- Consciousness of seeing, hearing, feeling, thinking, etc.

Key Message of Skandha-vada

- These five aggregates make up the "person", but none of them is the permanent self (Atman).
- There is no unchanging, eternal soul what we call "I" is just a temporary collection of these five skandhas, constantly in flux.
- This view leads to the important Buddhist doctrine of Anatta (non-self) there is no fixed, unchanging identity.

Why is Skandha-vada Important?

- It breaks the illusion of a permanent ego or soul.
- Helps us understand why clinging to "self" leads to suffering.
- Encourages us to observe and let go of attachments to body, thoughts, feelings, and identity.
- It's a foundational idea in meditation understanding the self as a process, not a thing.

Application in Buddhist Practice:

- In Vipassana (insight) meditation, practitioners observe the five aggregates in their own experience — to see their impermanence (Anicca) and emptiness of self (Anatta).
- This leads to detachment, wisdom, and inner freedom, moving closer to Nirvana.

Concept of Arya-satya or our Noble Truths.

The Arya-Satya or Four Noble Truths are the cornerstone of Buddhist philosophy, articulated by Siddhartha Gautama, the Buddha, during his first sermon known as the Dhammacakkappavattana Sutta. These truths form the foundation for understanding the nature of existence and the path to liberation from suffering (dukkha). The term "Arya" means "noble" or "exalted," signifying the elevated and transformative nature of these truths.

The Four Noble Truths

Dukkha (Truth of Suffering):

Life is inherently marked by suffering, dissatisfaction, and impermanence. This includes physical pain, mental anguish, and existential dissatisfaction.

Suffering arises from three fundamental aspects: birth, aging, and death. It also includes separation from loved ones, unfulfilled desires, and clinging to impermanent things.

Samudaya (Truth of the Cause of Suffering):

- The root cause of suffering is tanha (craving or desire), which leads to attachment and clinging. This craving can be for sensory pleasures, existence, or non-existence.
- Ignorance (avidya) about the true nature of reality further fuels these desires.

Neruda (Truth of the Cessation of Suffering):

- Liberation from suffering is possible by overcoming craving and attachment. This cessation leads to nirvana, a state of ultimate peace and freedom from the cycle of birth and rebirth (samsara).
- Nirvana is described as the extinguishing of all desires and defilements, resulting in profound spiritual liberation.

Magga (Truth of the Path to the Cessation of Suffering):

The path to end suffering is outlined in the Arya Ashtangika Marga (Noble Eightfold Path), which includes ethical conduct, mental discipline, and wisdom:

- Right View
- Right Intention
- Right Speech
- Right Action
- Right Livelihood
- Right Effort
- Right Mindfulness
- Right Concentration.

Essence and Purpose

- The Four Noble Truths provide a comprehensive framework for understanding human existence:
- They diagnose the problem (suffering), identify its cause (craving), propose a solution (cessation), and prescribe a method (the Eightfold Path).

• The truths are not merely philosophical ideas but practical insights meant to guide individuals toward spiritual awakening.

Significance in Buddhism

Universal Application

The Four Noble Truths apply universally to all beings trapped in samsara. They are considered "noble" because they are perceived by enlightened beings who have transcended ordinary existence.

Path to Enlightenment

Understanding and practicing these truths lead to spiritual progress, culminating in liberation (nirvana).

Transformative Insight

The truths emphasize direct experiential realization rather than intellectual understanding. They encourage self-reflection and mindfulness as tools for spiritual growth.

- ➤ How does the Jain concept of Yoga differ from the common understanding of yoga in other traditions?
- Explain the significance of Anekantavada in Jain philosophy and its impact on ethical living.
- ➤ How do the Three Jewels (Tri-ratnas) guide a Jain practitioner on the path to liberation?
- Describe the practice of Kayotsarga and its role in Jain meditation techniques.
- Discuss how Prekshadhyana integrates the principles of Anekantavada and the Three Jewels in its meditation practices.

UNIT-3

Yoga in Buddhism Part II: Arya-astangika-marga or Noble Eightfold Path (Bouddha-Yoga); Tai Chi-based Meditation, Zen meditation, Qi-gong meditation and G-Tum-O meditation.

Arya-astangika-marga or Noble Eightfold Path (Bouddha-Yoga).

The Arya-Ashtangika-Marga, or Noble Eightfold Path, is one of the fundamental teachings of Buddhism. It represents the practical framework for achieving liberation (nirvana) and ending suffering (dukkha) as outlined in the Four Noble Truths. The path is often referred to as the "Middle Way," emphasizing a balanced approach to life that avoids extremes of indulgence and asceticism.

Components of the Noble Eightfold Path

The path consists of eight interconnected practices, divided into three categories: Wisdom (prajna), Ethical Conduct (sila), and Mental Discipline (samadhi). These practices are not meant to be followed sequentially but cultivated simultaneously.

1. Wisdom (Prajna)

Right View (Samma Ditthi):

Understanding reality as it is, including the truths of suffering, impermanence, and non-self. Recognizing the law of karma (cause and effect) and the importance of the Four Noble Truths.

Right Intention (Samma Sankappa):

- Developing pure motivations such as renunciation, loving-kindness, and compassion.
- Avoiding thoughts driven by greed, hatred, or harmful intent.

2. Ethical Conduct (Sila)

Right Speech (Samma Vaca)

- Abstaining from lying, abusive language, gossip, and idle chatter.
- Speaking truthfully and kindly to promote harmony.

Right Action (Samma Kammanta):

- Avoiding actions that harm others, such as killing, stealing, or sexual misconduct.
- Acting ethically in all aspects of life.

Right Livelihood (Samma Ajiva):

- Choosing professions that do not harm living beings or involve unethical practices (e.g., trading weapons, intoxicants, or exploiting others).
- Living in a way that supports spiritual growth.

3. Mental Discipline (Samadhi)

Right Effort (Samma Vayama):

- Cultivating wholesome mental states while eliminating unwholesome ones.
- Striving for self-improvement without being overly harsh or complacent.

Right Mindfulness (Samma Sati):

• Developing awareness of body, feelings, thoughts, and phenomena through meditation.

- Practicing mindfulness in daily life to remain present and attentive.
- Right Concentration (Samma Samadhi):
- Achieving focused meditation leading to mental clarity and equanimity.
- Progressing through stages of dhyana (meditative absorption).

Significance in Buddhism

Path to Liberation

The Noble Eightfold Path is the practical guide for overcoming ignorance and craving—the root causes of suffering—and attaining nirvana. It provides a holistic approach to spiritual development.

Middle Way Philosophy

It avoids extremes of self-indulgence and self-mortification. This balanced approach ensures sustainable progress toward enlightenment.

Ethical Living

The path emphasizes moral virtues that foster harmony within society and create conditions for inner peace.

Meditative Practices

Mental discipline through mindfulness and concentration helps individuals develop insight into reality and transcend worldly attachments.

Universal Relevance

The path is applicable to all beings regardless of their cultural or religious background, making it universally accessible.

Symbolism

The Noble Eightfold Path is often represented by the Dharmachakra (Dharma Wheel), with its eight spokes symbolizing the eight practices. This wheel signifies movement toward spiritual awakening and liberation.

Tai Chi-based Meditation, Zen meditation, Qi-gong meditation and G-Tum-O meditation

Tai Chi-based Meditation

Tai Chi, often described as "meditation in motion," is an ancient Chinese martial art that combines slow, deliberate movements, deep breathing, and mental focus. It emphasizes the seamless flow of energy (qi) throughout the body, promoting physical and mental well-being.

Techniques

Slow, Fluid Movements: Practitioners perform a series of gentle, choreographed movements that are continuous and graceful.

Deep Breathing: Coordinated with movements to enhance relaxation and energy flow.

Zen Meditation (Zazen)

Zen Meditation, or Zazen, is a core practice of Zen Buddhism that involves seated meditation to cultivate deep insight into the nature of existence. It emphasizes observing thoughts and sensations without attachment, leading to heightened awareness and enlightenment.

Techniques:

Posture: Sit in a stable, upright position, often in the lotus or half-lotus pose.

Breathing: Natural and rhythmic, with attention placed on the inhalation and exhalation.

Mindfulness: Observe thoughts as they arise and let them pass without judgment or engagement.

Benefits:

Enhances concentration and clarity of mind.

Reduces stress and promotes emotional well-being.

Fosters a profound understanding of the self and reality.

Qigong Meditation

Qigong is an ancient Chinese practice that integrates physical postures, breathing techniques,

and focused intention to cultivate and balance vital energy (qi). It serves as a bridge between

meditation and gentle exercise.

Techniques:

Dynamic Movements: Slow, repetitive motions that enhance the flow of energy.

Breath Control: Deep, diaphragmatic breathing synchronized with movements.

Visualization: Imagining the flow of energy within the body to direct and enhance qi.

Benefits:

Improves physical health and flexibility.

Reduces stress and promotes relaxation.

Enhances mental focus and clarity.

Supports overall energy balance and vitality.

G-Tummo Meditation

G-Tummo, also known as Tummo or "inner fire" meditation, is a Tibetan Buddhist practice

that combines specific breathing techniques and visualization to generate body heat and

heightened states of consciousness. Traditionally practiced by monks in cold climates, it is

renowned for its ability to produce significant increases in body temperature.

Techniques

Breath Retention: Deep inhalations followed by holding the breath to build internal heat.

Visualization: Imagining a flame or ball of heat at the navel expanding throughout the body.

Muscle Contractions: Engaging specific muscle groups to intensify the sensation of warmth.

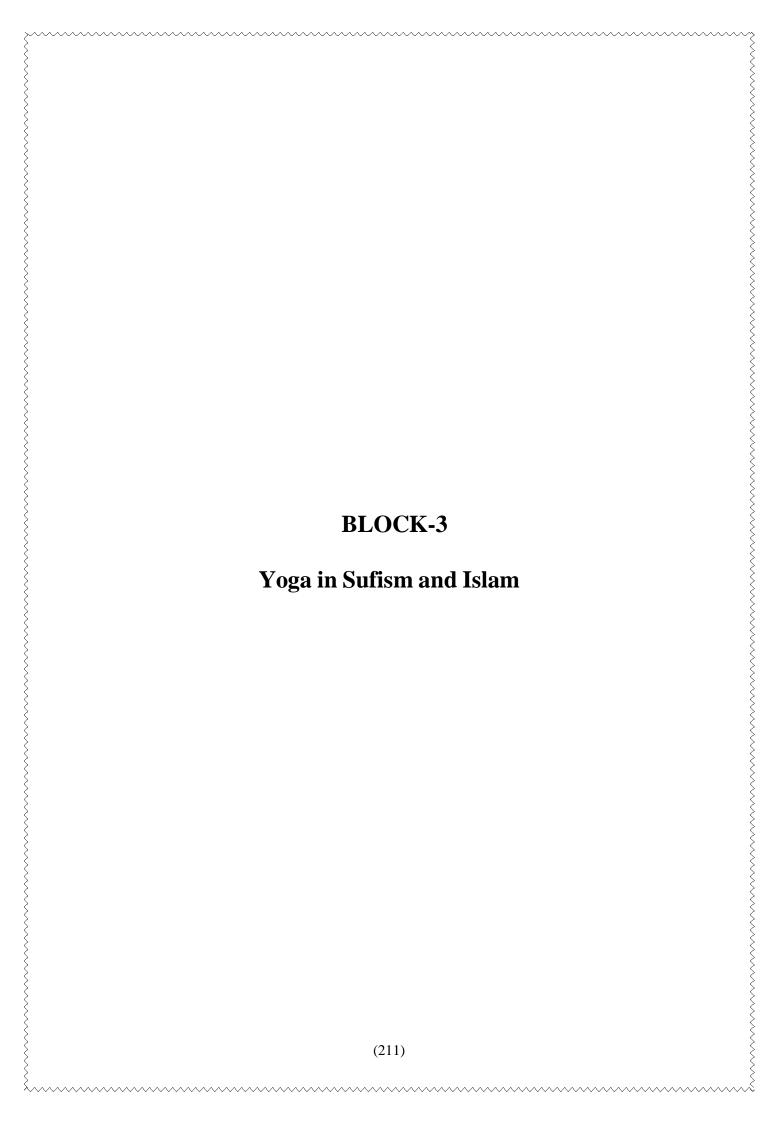
(209)

Benefits:

- Increases resilience to cold temperatures.
- Enhances concentration and mental fortitude.
- Promotes a deep meditative state and spiritual insight.

Each of these meditative practices offers unique approaches to cultivating mindfulness, energy balance, and physical health. Whether through movement, stillness, or breath control, they provide pathways to enhanced well-being and self-awareness.

- ➤ How does the Noble Eightfold Path, known as Arya-astangika-marga, serve as a practical guide to end suffering and achieve enlightenment in Buddhism?
- ➤ What are the key differences between Tai Chi-based meditation and Qigong meditation in terms of movement and purpose?
- ➤ In Zen meditation (Zazen), how does observing thoughts without attachment contribute to mental clarity and insight?
- ➤ What is G-Tummo meditation, and how does it utilize visualization and breathing techniques to generate internal heat and heightened consciousness?
- ➤ How do practices like Tai Chi, Qigong, and G-Tummo meditation exemplify the integration of physical movement with meditative mindfulness in Buddhist traditions?



Learning Objectives:

Here are the learning objectives for this block:

- To understand yogic elements, present in Sufism.
- To explore key Sufi meditation techniques.
- To study the practice and significance of Muragaba meditation.
- To examine the yogic parallels in Islamic prayer (Salat).
- To identify yoga-like postures in Islamic practices.
- To compare Qiyam with Namaste from a yogic view.
- To relate Ruku, Julus, and Sujud to yoga postures.
- To develop a comparative insight into yoga and Islamic spiritual practices.

Learning Outcomes:

Here are the learning outcomes for this block:

- Describe how Sufism incorporates yogic principles.
- Explain the process and purpose of Muraqaba meditation.
- Analyze similarities between Sufi and yogic meditation.
- Recognize the physical postures of Salat and their yogic counterparts.
- Compare Islamic and yogic spiritual expressions.
- Match Qiyam with Namaste and Ruku with Ardha Uttanasana.
- Relate Julus to Vajrasana and Sujud to Balasana.
- Appreciate the unity of spiritual discipline across traditions.

UNIT-1

Yoga in Sufism: Elements of Yoga in Sufism, Sufi Meditation Techniques. Sufi Meditation: Muraqaba.

Sufism, the mystical dimension of Islam, shares profound similarities with the principles of yoga, particularly in its emphasis on spiritual awakening, inner harmony, and union with the Divine. Both traditions focus on transcending the ego, purifying the mind and body, and achieving a state of spiritual enlightenment. Below is a detailed exploration of the elements of yoga in Sufism and its meditation techniques.

Elements of Yoga in Sufism

Historically, Sufi mystics have engaged with yogic teachings, leading to a synthesis of practices aimed at spiritual awakening. This confluence is evident in several areas **Breath Control (Pranayama) and Sufi Breathing Practices:** Both traditions utilize breath regulation to influence the mind and spirit. Sufi breathing exercises focus on achieving altered states of consciousness and spiritual purification, paralleling pranayama techniques in Yoga.

Subtle Energy Centers (Chakras) and Lataif: Yoga's concept of chakras aligns with Sufism's notion of lataif (subtle centers). Both represent focal points for meditation and spiritual energy within the body, facilitating inner transformation.

Meditative Postures and Movements: Certain Sufi orders incorporate physical postures and movements reminiscent of yogic asanas, aiming to harmonize the body and spirit. Practices like Tamarkoz involve deep breathing, relaxation, and meditative movements akin to Yoga.

Sufi Meditation Techniques

Sufi meditation is deeply rooted in spiritual practices aimed at purifying oneself and achieving mystical union with God (Allah).

1. Discipline of Attention

Practitioners detach from external distractions to focus fully on divine presence. A calm environment is essential for this practice.

2. Regular Practice

Consistency is emphasized, with dedicated times for meditation to cultivate depth and continuity in spiritual growth.

3. Breathing Techniques

Rhythmic breathing calms the mind and grounds practitioners in the present moment. This technique mirrors yogic pranayama.

4. Repetition of Divine Names (Dhikr)

Dhikr involves repeating sacred phrases or divine names silently or aloud to resonate deeply within the heart. This practice fosters remembrance of God and immersion in divine love.

5. Rhythmic Movements

Practices like Sufi whirling (associated with Mevlevi order) combine movement with meditation, creating altered states of consciousness that enhance spiritual connection.

6. Sound and Voice

Chanting sacred songs or phrases helps harmonize inner energies and direct emotions toward higher purposes.

7. Contemplation

Reflecting on divine attributes or sacred texts allows practitioners to deepen their understanding of God's nature and their relationship with Him.

Shared Spiritual Essence

Yoga and Sufism share a transformative approach to spirituality:

- Both emphasize mindfulness, self-discovery, emotional balance, and universal love.
- They foster interconnectedness between body, mind, and spirit while cultivating inner peace and resilience.
- The ultimate goal is transcendence—whether through samadhi (absorption) in yoga or fana (self-annihilation) in Sufism.

What Is Muragaba?

Muraqaba involves a meditative state where the practitioner focuses inwardly, cultivating awareness of their thoughts, emotions, and spiritual state, all while maintaining consciousness of God's omnipresence. This practice is rooted in the belief that by observing oneself, one becomes more attuned to the divine.

Stages of Muraqaba

Muraqaba is often practiced in progressive stages, each deepening the practitioner's spiritual awareness

- Muraqaba of the Self (Nafs): Initial stage focusing on self-awareness and recognition of one's inner state
- Muraqaba of the Heart (Qalb): Developing a connection with the heart, considered the seat of spiritual insight.
- Muraqaba of the Spirit (Ruh): Deepening the connection to the soul and its divine origin.
- Muraqaba of the Secret (Sirr): Accessing deeper spiritual truths and mysteries.
- Muraqaba of the Hidden (Khafi): Experiencing the subtle, hidden aspects of the Divine.
- Muraqaba of the Most Hidden (Akhfa): The pinnacle of spiritual realization, where the self dissolves in the awareness of God.

How to Practice Muraqaba

- **Preparation:** Find a quiet space, sit comfortably, and close your eyes.
- Intention (Niyyah): Set a sincere intention to connect with the Divine.
- **Focus:** Concentrate on a specific aspect, such as the heart or breath, and maintain awareness of God's presence.
- **Observation:** Notice thoughts and feelings without attachment, gently bringing focus back when the mind wanders.
- **Duration:** Start with short sessions, gradually increasing as comfort with the practice grows.

Benefits of Muraqaba

- **Spiritual Growth:** Enhances self-awareness and deepens the connection with the divine.
- Emotional Balance: Promotes inner peace and reduces stress.
- Mindfulness: Improves concentration and presence in daily life.
- Moral Development: Encourages ethical behavior through heightened selfawareness.

- ➤ How do Sufi practices integrate elements of yoga, particularly in breath control, subtle energy centers, and meditative movements?
- ➤ What is Muraqaba in Sufism, and how does it facilitate spiritual connection and self-awareness?
- > Describe the stages of Muraqaba and their significance in deepening spiritual insight.
- ➤ In what ways do Sufi breathing techniques and rhythmic movements parallel yogic practices?
- ➤ How does the Sufi concept of fana (self-annihilation) compare to the yogic concept of samadhi in achieving spiritual enlightenment?

Yoga in Islam-Part I: Islam: Salat positions along with their most similar yoga positions.

Yoga in Islam: Salat Positions and Their Similar Yoga Poses

The Islamic prayer ritual (Salat), performed five times daily, involves a sequence of physical positions that are deeply symbolic and spiritually significant. Interestingly, many of these positions resemble yoga poses, reflecting shared principles of mindfulness, physical alignment, and spiritual focus. Below is a detailed comparison of Salat positions and their most similar yoga poses.

Salat Positions and Corresponding Yoga Poses

1. Standing Position (Qiyam)

The worshiper stands upright with hands raised to the sides of the ears or placed on the chest/stomach. The eyes are directed downward as a sign of submission.

This position marks the beginning of Salat and is accompanied by recitation.

Similar Yoga Pose: Tadasana (Mountain Pose)

- In Tadasana, the practitioner stands upright with feet together, arms by the side or raised overhead, focusing on grounding and balance.
- Both positions emphasize stability, alignment, and mindfulness.

2. Bowing Position (Ruku)

The worshiper bends forward at a 90-degree angle, placing hands on the knees while keeping the back straight and head aligned with the spine.

Similar Yoga Pose: Ardha Uttanasana (Half Forward Bend)

- In Ardha Uttanasana, the practitioner bends forward at the hips with a straight back, hands resting on thighs or knees.
- Both positions stretch the spine and promote relaxation while maintaining focus.

3. Prostration (Sujood)

The forehead, nose, palms, knees, and toes touch the ground. The thighs remain vertical while the upper limbs are slightly abducted outward.

Similar Yoga Pose: Balasana (Child's Pose)

- In Balasana, the practitioner kneels with the forehead touching the ground and arms extended forward or resting by the sides.
- Both poses symbolize humility and surrender while promoting deep relaxation.

4. Sitting Position (Jalsa)

The worshiper sits on their left leg with toes of the right foot erect. Hands rest between thighs and knees.

Similar Yoga Pose: Vajrasana (Thunderbolt Pose)

- In Vajrasana, the practitioner sits on their heels with hands resting on thighs.
- Both positions encourage calmness and focus while aiding digestion and posture.

5. Turning Head (Salam)

The worshiper concludes prayer by turning their head to the right and then to the left while seated.

Similar Yoga Pose: Neck Twisting Exercises

- Gentle neck twists in yoga involve turning the head to either side while maintaining an upright seated posture.
- Both movements enhance flexibility in the neck and promote awareness.

Shared Spiritual Essence

Focus on Mindfulness

Both Salat and yoga emphasize being present in each movement, cultivating awareness of body, breath, and mind.

Symbolism of Submission

Positions like Sujood in Salat and Balasana in yoga reflect surrender to a higher power or universal energy.

Physical Benefits

These movements improve posture, flexibility, blood circulation, and muscle relaxation—benefits celebrated both in Islamic prayer and yoga practice.

Spiritual Connection

Both practices aim to transcend worldly distractions by fostering inner peace and connection with the Divine.

- ➤ What are the key similarities between the physical postures in Islamic Salat and traditional yoga asanas?
- ➤ How does the Sufi meditation practice of Muraqaba facilitate self-examination and spiritual connection?
- > In what ways do Sufi breathing techniques correlate with yogic pranayama practices?
- ➤ How does the Sufi concept of 'Adab' align with the ethical principles found in various forms of yoga?
- ➤ What is the significance of the "Bahr al-Hayat" in illustrating the intersection of yoga and Sufism?

Yoga in Islam-Part II: Qiyam and Namaste; Ruku and Ardha Uttanasana; Julus and Vajrasana; Sujud and Blasana.

Yoga in Islam: Qiyam and Namaste

The Islamic prayer (Salat) and yoga share striking similarities in their physical postures, spiritual focus, and benefits for the body and mind. Among these, the Qiyam position in Islamic prayer closely resembles the Namaste gesture or Mountain Pose (Tadasana) in yoga. Below is a detailed explanation of their alignment, significance, and shared benefits.

Qiyam in Islam

Posture: In Qiyam, the worshiper stands upright with feet slightly apart, hands either raised to the ears (during Takbir) or placed on the chest/stomach. The eyes are directed downward, symbolizing humility and submission to God.

Recitation: Verses from the Qur'an are recited during this position, including supplications like "Guide us to the straight path," which some interpret as aligning one's inner spiritual energy.

Spiritual Significance:

- Represents readiness to connect with God and a state of mindfulness.
- Symbolizes vertical alignment with divine energy, reflecting submission and focus.

Physical Benefits:

- Improves posture by straightening the back and aligning the spine.
- Distributes weight evenly across both feet, enhancing balance and stability.
- Normalizes blood pressure and breathing, providing relief to asthma and heart patients.

Namaste in Yoga

Posture: The Namaste gesture involves standing upright with palms pressed together at the chest (Anjali Mudra) or arms raised overhead (Tadasana). It is often performed at the beginning or end of yoga practice.

Spiritual Meaning: "Namaste" signifies reverence and acknowledgment of divine presence within oneself and others. It is a greeting that conveys respect and unity.

Physical Benefits:

- Strengthens the legs, spine, and core muscles.
- Promotes balance, self-awareness, and grounding.
- Enhances mindfulness by focusing on breath control and inner harmony.

Shared Benefits

Mindfulness

Both positions emphasize being present in the moment—whether through Qur'anic recitation in Qiyam or focused breathing in Namaste.

Alignment of Energy Centers (Chakras)

In yoga philosophy, Tadasana aligns all chakras (energy fields), especially the solar plexus. Similarly, Qiyam activates nerve pathways that correspond to spiritual awareness.

Reciting long vowels like "ā," "ī," and "ū" during Qiyam stimulates vital organs such as the heart, lungs, thyroid gland, and adrenal glands.

Physical Relaxation

Both positions normalize blood pressure, improve circulation, and ease tension in the spine.

Spiritual Connection

While Namaste acknowledges divinity within oneself and others, Qiyam establishes direct communion with God (Allah), reflecting shared themes of transcendence.

Comparison of Islamic Prayer Positions with Yoga Poses

Islamic prayer (Salat) and Yoga, though distinct in origin and purpose, share notable similarities in their physical postures. Both practices involve sequences of movements that promote physical well-being, mental clarity, and spiritual awareness. Below is a comparative overview of specific Salat positions and their closest counterparts in Yoga

Ruku and Ardha Uttanasana

Ruku (Islamic Prayer):

- Performed by bending at the waist with the back and head aligned horizontally, hands resting on the knees.
- This position signifies humility and submission to the Divine.

Ardha Uttanasana (Yoga):

Known as the Half Forward Bend, this pose involves bending at the hips with a straight spine, hands resting on the shins or floor.

It stretches the hamstrings and back, promoting flexibility and balance.

Shared Benefits:

- Enhance spinal flexibility and posture.
- Stimulate abdominal organs, aiding digestion.
- Promote mental calmness and focus.

Julus and Vajrasana

Julus (Islamic Prayer):

A seated posture between prostrations, with the body resting on the legs and hands placed on the thighs.

Encourages reflection and composure during prayer.

Vajrasana (Yoga):

- Also known as the Thunderbolt Pose, it involves kneeling with the buttocks resting on the heels and hands on the thighs.
- Commonly used for meditation and breathing exercises.

Shared Benefits

- Aid in digestion by improving blood flow to the abdominal region.
- Strengthen pelvic muscles and improve posture.
- Promote relaxation and mental clarity.

Sujud and Balasana

Sujud (Islamic Prayer):

- A prostration position where the forehead, nose, palms, knees, and toes touch the ground.
- Symbolizes complete submission and humility before God.


Balasana (Yoga):

- Known as the Child's Pose, it involves kneeling and stretching the torso forward with the forehead resting on the mat.
- Used for relaxation and stress relief.

Shared Benefits:

- Gently stretch the back, hips, and thighs.
- Calm the mind and alleviate stress and fatigue.
- Promote introspection and mental clarity.

- ➤ How do the physical postures of Qiyam and Namaste in yoga promote mindfulness and spiritual connection?
- ➤ In what ways do the positions of Ruku and Ardha Uttanasana enhance spinal flexibility and posture?
- ➤ How does the seated posture of Julus in Islamic prayer compare to Vajrasana in yoga in terms of physical and mental benefits?
- ➤ What are the shared benefits of Sujud and Balasana in promoting relaxation and mental clarity?
- ➤ How do the spiritual meanings of the Salat postures, like Qiyam and Sujud, align with the philosophy of yoga poses?



Learning Objectives:

Here are the learning objectives for this block:

- To understand various Christian meditation techniques.
- To explore contemplative practices used by Franciscan nuns.
- To study the structure and focus of Rosary meditation.
- To examine meditation methods endorsed by the Church.
- To analyze Christian meditation in sacred literature.
- To gain knowledge about Hesychasm as a meditative tradition.
- To understand the use and significance of the Maranatha mantra.
- To identify yogic elements within Christian contemplative traditions.

Learning Outcomes:

Here are the learning outcomes for this block:

- Define and describe key Christian meditation practices.
- Explain the role of contemplation in Franciscan spiritual life.
- Describe the purpose and method of Rosary meditation.
- Summarize Church teachings on meditation and inner prayer.
- Analyze references to meditation in Christian texts.
- Explain the practice and spiritual aim of Hesychasm.
- Understand the use of the Maranatha mantra in meditation.
- Recognize common ground between Christian and yogic meditation.

Christian Meditation Practices-Part I: Contemplation, Meditation as practiced by Franciscan nuns, Rosary meditation.

Christian meditation practices focus on deepening one's relationship with God through prayer, reflection, and spiritual exercises. These practices emphasize mindfulness, inner peace, and union with the Divine. Below is a detailed explanation of three key meditation practices in Christianity:

Contemplation, meditation as practiced by Franciscan nuns, and Rosary meditation.

1. Contemplation

Contemplation is considered the highest form of prayer in Christian spirituality. It involves moving beyond words and thoughts to a silent, loving gaze upon God. Unlike vocal or meditative prayer, contemplation is purely experiential and focuses on being present with God.

Practice:

St. Clare of Assisi described contemplation as "gazing upon Christ, considering Him, contemplating Him, and imitating Him." This involves focusing on the life of Jesus, His humility, suffering, and sacrifice.

Contemplation often begins with sacred reading (lectio divina), followed by meditation on Scripture or sacred writings. Gradually, the practitioner moves into silent communion with God.

Franciscan Approach:

The Franciscan tradition emphasizes gazing outward toward ordinary human life rather than upward toward heaven. This approach reflects the Incarnation—God's descent into the world through Jesus Christ.

Contemplative prayer in Franciscanism often leads to acts of charity and service inspired by compassion for humanity.

Spiritual Purpose:

Contemplation transforms the practitioner into the likeness of Christ through divine love. It fosters humility, compassion, and a deeper connection with God.

2. Meditation as Practiced by Franciscan Nuns

Franciscan Meditation: Franciscan nuns practice meditation rooted in simplicity and humility. Inspired by St. Francis and St. Clare of Assisi, their approach focuses on reflecting on the public life of Christ—His poverty, hardships, and redemption for humanity.

Meditation involves both structured prayer (such as reflecting on Scripture) and silent surrender to God's presence.

Key Practices

Reflection on Christ's Life

Nuns meditate on Jesus' humility and suffering to develop gratitude and compassion.

Silent Surrender

They let go of worldly distractions to experience inner peace and union with God.

Integration of Service

Meditation inspires acts of kindness and service to others as part of spiritual growth.

Yoga Integration

Some Franciscan nuns incorporate yoga techniques like breathing exercises (pranayama) and physical postures (asanas) alongside their prayers to enhance mindfulness and physical wellbeing. For example:

Sister Tresa from Kerala integrates yoga with Bible verses to promote holistic spirituality while respecting Christian traditions.

3. Rosary Meditation

Rosary meditation is a structured form of prayer that combines vocal recitation with mental reflection on the mysteries of Christ's life.

Structure

- The Rosary consists of five decades (sets of ten prayers), each focusing on a specific mystery from the life of Jesus or Mary.
- Mysteries are divided into four groups: Joyful, Sorrowful, Glorious, and Luminous.

Meditation Process

While reciting prayers like the Hail Mary or Our Father, practitioners reflect deeply on events such as the Nativity or Crucifixion.

Visualization

Practitioners visualize scenes from Scripture to deepen their understanding and connection with Christ's life.

Spiritual Purpose

Rosary meditation fosters gratitude for God's blessings while encouraging repentance, devotion, and hope in eternal salvation.

Shared Benefits Across Practices

Inner Peace: All three practices—contemplation, Franciscan meditation, and Rosary meditation—help calm the mind and foster spiritual tranquility.

Connection with God: They deepen one's relationship with God through reflection on divine truths.

Transformation: These practices inspire humility, compassion, and moral growth by aligning one's thoughts with Christ's teachings.

- ➤ What is the primary difference between vocal prayer and contemplative prayer in Christian spirituality?
- ➤ How does the Franciscan approach to meditation emphasize simplicity and humility in spiritual practice?
- ➤ In the context of Franciscan meditation, what role does silent surrender play in deepening one's connection with God?
- ➤ What is the structure of Rosary meditation, and how does it facilitate reflection on the mysteries of Christ's life?
- ➤ How do Christian meditation practices, such as contemplation and Rosary meditation, foster inner peace and spiritual transformation?

UNIT-2 Christian Meditation Practices-Part II: Meditation as prescribed by the church, Meditation in Christian literature.

Christian Meditation Practices: Meditation as Prescribed by the Church and Meditation in Christian Literature Christian meditation is a spiritual practice aimed at deepening one's relationship with God through prayer, reflection, and contemplation. It is rooted in Scripture and Church traditions, focusing on engaging the mind and heart with God's Word and presence. Below is a detailed explanation of meditation as prescribed by the Church and its representation in Christian literature.

Meditation as Prescribed by the Church

The Catholic Church identifies meditation as one of the three primary expressions of prayer (alongside vocal prayer and contemplative prayer). It involves actively engaging the mind to reflect on Scripture, divine truths, or aspects of Christian life.

Purpose

The goal of Christian meditation is to grow closer to God, understand His will, and align one's life with His teachings. It is not about emptying the mind but filling it with God's Word and presence.

Key Elements

Biblical Reflection

Meditation often begins with reading Scripture (lectio divina), focusing on passages that reveal God's love, promises, or guidance.

Silent Prayer: Silence is central to contemplative meditation. It allows practitioners to rest in God's presence without distractions or external noise.

Transformation: Meditation leads to spiritual transformation, fostering humility, love, and inner peace. The Catechism of the Catholic Church states that meditation strengthens faith and grounds believers in love (CCC 2714).

Steps for Practice

Create a Sacred Space: Find a quiet environment free from distractions. Symbols like crosses or candles can enhance focus.

Begin with Prayer:

• Invite the Holy Spirit to guide your thoughts and open your heart to God's wisdom.

Focus on Scripture or Themes

• Choose a passage or concept (e.g., forgiveness, grace) for reflection.

Reflect and Contemplate:

• Slowly read the passage, allowing its meaning to permeate your thoughts.

Conclude with Gratitude:

• End by thanking God for His presence and insights gained during meditation.

Meditation in Christian Literature

Biblical Basis

- Numerous verses highlight meditation as an integral part of faith:
- Psalm 19:14: "May the words of my mouth and the meditation of my heart be pleasing in your sight".
- Philippians 4:8 encourages believers to meditate on what is true, noble, right, pure, lovely, admirable, excellent, and praiseworthy.

Themes in Literature:

Meditation on Scripture

- Christian texts emphasize meditating on God's Word as a way to internalize His teachings and apply them to daily life.
- For example, lectio divina involves reading Scripture slowly, meditating on its meaning, praying for understanding, and contemplating its application.

Meditation as Spiritual Formation

- Writers like St. Teresa of Avila describe meditation as a journey toward union with God through disciplined prayer.
- Tim Mackie explains that ancient Jewish meditation involved "muttering" Scripture aloud daily to internalize its truths.

Meditation vs Mysticism

Christian literature distinguishes biblical meditation from Eastern mysticism. It focuses on active engagement with God's Word rather than seeking mystical experiences apart from Scripture.

Impact on Faith

Christian meditation strengthens faith by fostering spiritual growth, deepening understanding of divine truths, and encouraging moral transformation.

Differences Between Church-Prescribed Meditation and Secular Practices

Aspect	Christian Meditation	Secular/Eastern Meditation
Focus	Reflecting on God's Word	Emptying the mind or achieving inner peace
Goal	Deepening relationship with God	Self-actualization or stress reduction
Method	Silent prayer, Scripture reflection	Mindfulness techniques
Spiritual Foundation	Rooted in biblical teachings	Often detached from religious context

- ➤ What is the primary goal of Christian meditation as prescribed by the Church?
- ➤ How does Christian meditation differ from secular or Eastern meditation practices?
- ➤ What role does Scripture play in Christian meditation, and how is it typically incorporated into the practice?
- ➤ Can you explain the concept of 'Lectio Divina' and how it relates to Christian meditation?
- ➤ What are some potential benefits of incorporating Christian meditation into one's spiritual life?

Christian Meditation Practices-Part III: Hesychasm, Maranatha-a Christian meditation mantra.

Christian Meditation Practices: Hesychasm and Maranatha Meditation Mantra

Christian meditation practices emphasize deepening one's relationship with God through prayer, silence, and contemplation. Among these practices, Hesychasm and the use of the mantra "Maranatha" are significant methods that focus on achieving inner stillness and spiritual communion with God. Below is a detailed explanation of both practices.

1. Hesychasm

Hesychasm is a mystical and contemplative tradition within Eastern Orthodox Christianity that focuses on achieving hesychia (inner stillness or silence) through prayer, meditation, and ascetic practices. The term originates from the Greek word hesychia, meaning tranquility or quietness.

Key Elements

The Jesus Prayer: Central to Hesychasm is the repetition of the Jesus Prayer: "Lord Jesus Christ, Son of God, have mercy on me, a sinner."

This prayer is repeated continuously—silently or aloud—to focus the mind and heart on God.

Inner Stillness: Practitioners aim to detach from external distractions and achieve a state of inner quietness where they can experience God's presence deeply.

Breath Coordination: Hesychasts often synchronize the Jesus Prayer with their breathing, creating a rhythm that unites mind, body, and spirit in focused contemplation.

Ascetic Practices: Hesychasm involves fasting, solitude, vigils, and other disciplines to purify the heart and mind and draw closer to God.

Stages of Prayer

Hesychasm categorizes prayer into four ascending levels:

Verbal Prayer: Reciting prayers aloud.

Mental Prayer: Internalizing prayer in the mind.

Heart Prayer: Deep emotional connection with God.

Contemplation: Experiencing union with God beyond words and thoughts.

Spiritual Goal: The ultimate goal of Hesychasm is theosis (union with God), where practitioners experience divine presence in their hearts and live according to it.

(232)

Symbolism: Hesychasts believe that through prayer and asceticism, they can perceive the "uncreated light" associated with Christ's Transfiguration on Mount Tabor.

2. Maranatha Meditation Mantra

The word Maranatha is an Aramaic term meaning "Come, Lord" or "Our Lord comes." It is used as a Christian meditation mantra to focus the mind on God's presence.

Repetition of Maranatha: The mantra is repeated silently during meditation to center one's thoughts on Christ.

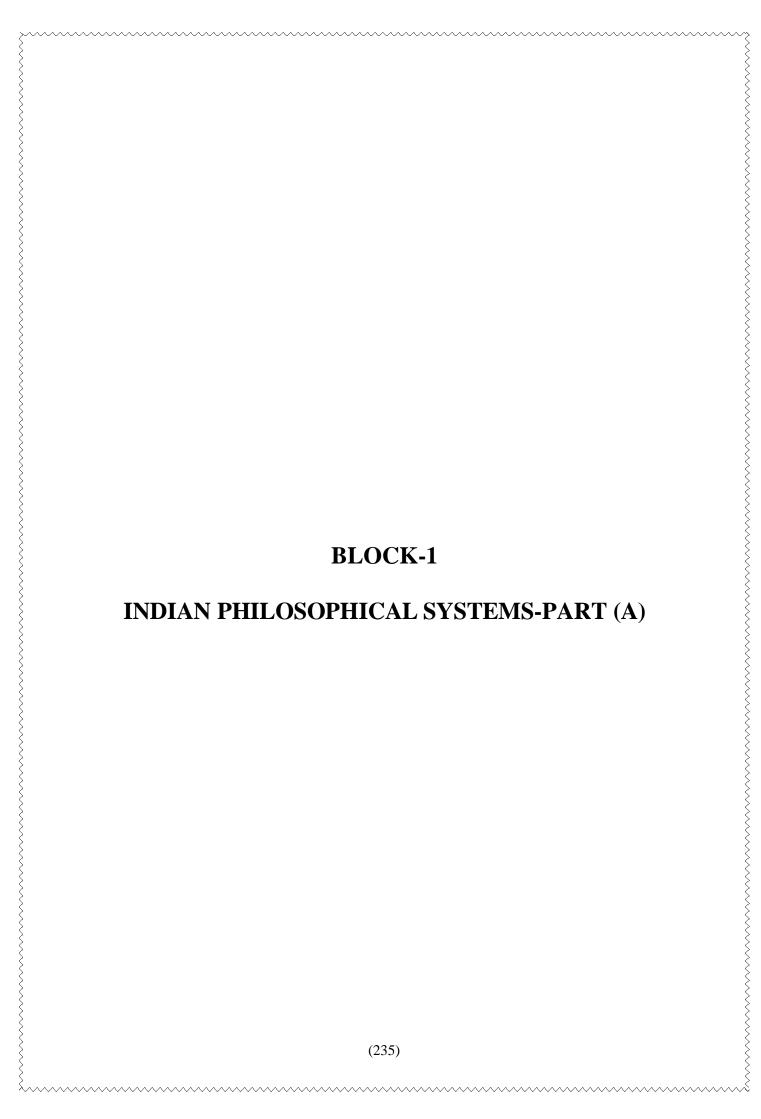
It serves as a way to invite God's presence into one's life.

Breath Awareness: Practitioners often coordinate the repetition of Maranatha with their breathing, similar to Hesychastic techniques.

Silent Focus: The mantra helps eliminate distractions by anchoring the mind in God's name. **Spiritual Purpose:** The repetition of Maranatha fosters mindfulness of Christ's presence and prepares believers for His second coming. It encourages humility, surrender, and trust in God.

- ➤ What is the primary aim of Hesychasm in Eastern Orthodox Christianity?
- ➤ How does the repetition of the Jesus Prayer facilitate spiritual practice in Hesychasm?
- ➤ In what ways does the use of the "Maranatha" mantra align with traditional Christian meditation practices?
- ➤ What are the potential benefits of incorporating the "Maranatha" mantra into daily prayer routines?
- ➤ How do Hesychasm and "Maranatha" meditation compare to other forms of Christian contemplative prayer?

COURSE DETAILS-6 SUBJECT NAME-INDIAN KNOWLEDGE SYSTEM COURSE CODE-MSY-CT-306



Learning Objectives

- Understand the classification and characteristics of major Indian philosophical systems, including both Āstika (orthodox) and Nāstika (heterodox) traditions.
- Gain insights into fundamental concepts such as Dharma (duty), Moksha (liberation), Karma (action), and Atman (self).
- Study the means of knowledge (Pramāṇas) recognized by different schools, such as perception, inference, and testimony.
- Investigate various metaphysical views on reality, self, and the universe as proposed by different philosophical systems.
- Compare and contrast the ethical doctrines and moral philosophies across various Indian traditions.
- Engage with primary texts like the Upanishads, Bhagavad Gita, and foundational sutras of different schools.
- Understand the historical evolution and interrelations of different philosophical schools over time.

Learning Outcomes

- Clearly identify and describe the major Indian philosophical systems and their key proponents.
- Articulate the central concepts and theories of Indian philosophy, demonstrating a nuanced understanding.
- Critically analyze primary philosophical texts, interpreting their meanings and implications.
- Compare and contrast the doctrines of different schools, highlighting similarities and differences.
- Apply philosophical concepts to contemporary issues, demonstrating their relevance and practicality.
- Assess the strengths and weaknesses of various philosophical arguments, forming reasoned conclusions.

Caturdasa Vidyasthana-s: 14 branches of learning in ancient India-Purana, Nyaya, Mimamsa, Dharmasastra, six Vedanga-s (Siksa, Vyakarana, Nirukta, Chanda, Jyotisa, Kalpa), and four Vedas-Rgveda, Yajurveda, Samaveda, Atharvaveda

Introduction

The term "Caturdaśa Vidyāsthāna-s" means "14 abodes (sources) of knowledge." They were divided into three broad categories:

- 1. Four Vedas (Śruti) Core spiritual and ritual texts
- 2. Six Vedāngas Auxiliary sciences to understand and practice the Vedas
- 3. Four Additional Disciplines (Smṛti and Darśanas) Philosophy, logic, law, and history

III. The Four Vedas (1–4)

These are the oldest and most revered scriptures of the Hindu tradition, forming the foundation of Vedic knowledge.

1. Rgveda (ऋग्वेद)

- o Oldest of the Vedas (c. 1500 BCE)
- o Contains hymns (sūkta-s) praising various deities like Agni, Indra, Varuņa
- o Focus: Devotion, cosmology, and prayers

2. Yajurveda (यजुवेद)

- o Contains sacrificial formulas (yajus) used during rituals
- o Two main branches: Śukla (White) Yajurveda and Kṛṣṇa (Black) Yajurveda
- o Focus: Ritual performance and procedure

3. Sāmaveda (सामवेद)

- Musical rendition of many Rgvedic hymns
- Basis of Indian classical music
- o Focus: Chanting and melody in rituals

4. Atharvaveda (अथवववेद)

- o Later addition; includes spells, charms, and practical wisdom
- o Focus: Medicine, healing, social life, and magic

II. The Six Vedāngas (5–10)

These "limbs of the Veda" are auxiliary disciplines that support the understanding and correct practice of the Vedas.

5. Śikṣā (शिक्षा) – Phonetics and Pronunciation

- Teaches correct pronunciation of Vedic sounds
- o Covers intonation, accent (svara), and articulation

6. Vyākaraņa (व्याकरण) - Grammar

- Structure of Sanskrit language
- Most notable work: Pāṇini's Aṣṭādhyāyī
- Ensures precision in meaning through syntax and morphology

7. Nirukta (शिरुक्त) – Etymology

- Explains meanings and origins of difficult Vedic words
- o Important text: Yāska's Nirukta
- Basis of Vedic hermeneutics (interpretation)

8. Chandas (ভ-ব:) – Prosody

- Study of Vedic meters and poetic forms
- o Important for correct recitation
- Key text: Pingala's Chandaḥśāstra

9. Jyotişa (ज्योशिष) – Astronomy and Astrology

- Calculates auspicious timings for rituals
- Contains basic mathematics and celestial tracking
- o Threefold division: Gāṇita (math), Sāmudrika (astrology), Hora (horoscope)

10. Kalpa (क्ट्प) – Ritual Instructions

- Practical manuals for Vedic rites
- Subdivisions:
 - o **Śrauta Sūtras** large public rituals
 - o **Gṛhya Sūtras** domestic rites (marriage, naming, etc.)
 - o **Dharma Sūtras** beginnings of legal and ethical codes

III. Four Additional Disciplines (11–14)

- 11. **Purāṇa (पुराण)** Mythology and History
- Narratives of cosmology, genealogies, ethics, dharma, and legends
- 18 Mahāpurāṇas and several Upapurāṇas
- Serve as the popular expression of Vedic wisdom
- 12. Nyāya (न्याय) Logic and Epistemology
- Deals with valid knowledge (pramāna), reasoning, debate
- Foundational to Indian philosophical method

- Text: Nyāya Sūtras by Gautama
- 13. **Mīmāṃsā** (मीमांसा) Ritual Philosophy and Interpretation
- Focuses on correct interpretation of Vedic texts and duties (karma)
- Concerned with Dharma through rituals
- Major school: Pūrva-Mīmāmsā by Jaimini
- 14. **Dharmaśāstra** (धमविस्ति) Law and Ethics
- Texts governing ethics, duties, law, social order
- Includes famous works like Manusmṛti, Yājñavalkya Smṛti
- Forms basis of ancient Indian civil and criminal codes

Purpose and Significance: The 14 Vidyāsthāna-s shaped a comprehensive education system aiming to:

- Preserve sacred knowledge (śruti and smṛti)
- Ensure ritual accuracy and ethical living
- Promote philosophical thinking and logic
- Encourage cultural memory and historical continuity

Self-Assessment Questions:

Explain the structure and categorization of the Caturdaśa Vidyāsthāna-s. How do the four Vedas, six Vedāṅgas, and the four additional disciplines collectively form a holistic system of education in ancient India?

- Discuss the role and significance of the Six Vedāngas in preserving and interpreting the Vedas. Provide examples of how disciplines like Śikṣā (phonetics), Vyākaraṇa (grammar), and Nirukta (etymology) were crucial for maintaining the oral and textual integrity of the Vedic tradition.
- Analyze the contributions of Nyāya and Mīmāṃsā in shaping ancient Indian philosophical thought. How did these systems support critical reasoning, debate, and ritual understanding in Vedic society?
- ➤ Describe the purpose and content of the Purāṇas and Dharmaśāstra within the Caturdaśa Vidyāsthāna-s framework. How did these texts serve as sources of mythology, ethics, social norms, and historical memory?
- ➤ Compare and contrast the four Vedas—Rgveda, Yajurveda, Sāmaveda, and Atharvaveda—in terms of their themes, structure, and religious functions. How did each contribute uniquely to the spiritual and ritual life of ancient India.

Eighteen Purana-s: Names of 18 Purana-s and their five general characteristics-Sarga, Pratisarga, Vamsa, Manvantara, Vamsanucarita.

Introduction

The Purāṇa-s (literally meaning "ancient" or "old narratives") are a genre of important Hindu scriptures that contain vast knowledge about cosmology, mythology, history, religion, rituals, and philosophy. They are considered Smṛti texts, meaning "remembered tradition" (as opposed to Śruti like the Vedas). Traditionally, 18 Mahāpurāṇa-s are accepted as major canonical works.

The Five Characteristics of Purāṇa-s (Pañcalakṣaṇa – पञ्चलक्षण)

According to ancient tradition, a true Purāna is defined by five topics or pañcalaksana:

- 1. Sarga (सर्व) Primary creation
 - o Describes the creation of the universe from the primordial elements.

- o Deals with the evolution of matter and life by Brahmā.
- 2. Pratisarga (प्रशिसर्व) Secondary creation or recreation
 - o Cyclical re-creation after each cosmic dissolution (pralaya).
 - o Involves stories of how the world is reformed again.
- 3. Vaṃśa (वांि) Genealogy of gods and sages
 - o Lineages of gods (Deva-vamśa), sages (Rsi-vamśa), and divine beings.
- 4. Manvantara (मन्वन्िर) Reigns of Manus
 - o The time periods governed by various Manus.
 - Each Manvantara is an epoch (~306 million human years).
 - o 14 Manus rule in one day of Brahmā.
- 5. Vaṃśānucarita (वांिािुचररि) Dynastic history
 - o Detailed genealogies of royal families (e.g., Sūrya-vaṃśa, Candra-vaṃśa).

o Includes stories of famous kings like Harishchandra, Rāma, Yudhiṣṭhira, etc.

Names of the 18 Mahāpurāṇa-s: Here are the traditionally accepted 18 major Purāṇa-s and a brief on each:

No. Purāņa		Focus / Deity / Notes	
1.	Brahma Purāṇa	Creation myths, geography, temples of Purī	
2.	Padma Purāņa	Devotion, cosmology, festivals, especially to Viṣṇu	
3.	Vișņu Purāņa	One of the oldest, very philosophical, Vaishnava theology	
4.	Śiva Purāņa	Explains Śiva's forms, Linga worship	
5.	Bhāgavata Purāṇa	Glorifies Viṣṇu/Kṛṣṇa, very devotional, includes Bhakti-yoga	
6.	Nārada Purāņa	Devotional practices, music, fasting, rituals	
7.	Mārkaṇḍeya Purāṇa	Includes Devī Māhātmya – glorification of Goddess	
8.	Agni Purāņa	Wide-ranging: politics, arts, rituals, iconography	
9.	Bhavişya Purāṇa	Prophecies, future kings, rituals, legends	
10.	Brahmavaivarta	Kṛṣṇa-centered, especially Radha-Kṛṣṇa, includes cosmology	
11.	Liṅga Purāṇa	Emphasizes Śiva in linga form, rituals, mythology	
12.	Varāha Purāņa	Viṣṇu's boar incarnation, creation myths	
13.	Skanda Purāņa	Largest Purāṇa; stories of Skanda (Kārttikeya), tirthas	
14.	Vāmana Purāņa	Worship of Viṣṇu's dwarf form, mythology	
15.	Kūrma Purāņa	Taught by Viṣṇu in his tortoise form, includes cosmology	
16.	Matsya Purāṇa	Stories of Matsya (fish) avatar, cosmology, legends	
17.	Garuḍa Purāṇa	Afterlife, death rites, Yama-loka, Vaishnava doctrines	

No. Purāṇa Focus / Deity / Notes

18. Brahmāṇḍa Purāṇa Describes the Brahmāṇḍa (cosmic egg); includes Lalitopākhyāna

Categorization by Mode of Worship

Sometimes the 18 are grouped by the deity they emphasize:

- Sāttvika (Viṣṇu-centric): Viṣṇu, Bhāgavata, Nārada, Padma, Garuḍa, Varāha
- Rājasa (Brahmā-centric): Brahma, Brahmānda, Brahmavaivarta, Mārkandeya, Bhaviṣya, Vāmana
- Tāmasika (Śiva-centric): Śiva, Linga, Skanda, Kūrma, Matsya, Agni

Significance of Purāṇa-s

- They popularized complex Vedic knowledge for the masses through stories.
- Provided moral, ethical, and spiritual instruction through narrative.
- Offered encyclopedic knowledge: geography, astrology, medicine, yoga, etc.
- Served as vehicles of devotion (bhakti) for various deities.

Pañcalakṣaṇa: The Five Characteristics of a Purāṇa

The word *pañca-lakṣaṇa* means "five characteristics." These elements are found either fully or partially in the various Mahāpurāṇa-s, and together, they narrate a complete cosmic cycle — from creation to dynastic histories.

- 1. Sarga (**सर्व**) Primary Creation. The original creation of the universe by the Supreme Being or through Brahmā.
 - Meaning: "Emanation" or "Genesis"
 - o The creation of the elements: earth, water, fire, air, space
 - The emergence of cosmic principles: time (kāla), ego (ahaṅkāra), intellect (buddhi)
 - Birth of various beings: gods (devas), demons (asuras), humans (manuṣya), animals, etc.

- Usually Brahmā, the creator god, following the will of the Supreme Being (e.g., Nārāyaṇa)
- To explain how the world and life began from a metaphysical standpoint.
- 2. Pratisarga (प्रशिसर्व) Secondary Creation or Recreation: The re-creation or restoration of the universe after it has been destroyed.
 - **Meaning**: "Re-creation" or "Repeated creation"
 - o The cycle of destruction (pralaya) at the end of a kalpa (day of Brahmā)
 - The subsequent rebirth or re-manifestation of the universe
 - Describes multiple cycles of creation-destruction (a key concept in Hindu cosmology)
 - Often again through Brahmā, at the beginning of a new kalpa
 - To show that creation is cyclical, not linear reinforcing the idea of time as eternal recurrence.
- 3. Vamsa (**qil**) Genealogy of Devas, Sages, and Demigods: The lineage or genealogies of important divine and semi-divine beings.
 - **Meaning**: "Family or lineage"
 - Lineages of gods (like Sūrya-vaṃśa solar dynasty and Candra-vaṃśa lunar dynasty)
 - o Rsis (sages), Gandharvas (celestial musicians), and Pitrs (ancestral spirits)
 - o Various gotras (clans) and their significance
 - o To connect the divine with the earthly realm
 - o To establish the origin of great seers, kings, and even ordinary people
- 4. Manvantara (**मन्वन्िर**) Cosmic Time Periods of Manus

The description of epochs called *Manvantaras*, each ruled by a Manu.

- **Meaning**: "The age of a Manu"
 - o One Manvantara = the reign of one Manu (cosmic progenitor and lawgiver)

- o Each Kalpa (day of Brahmā) contains 14 Manvantaras
- Each Manyantara features:
 - A Manu (ruler of humanity)
 - A set of deities (Devas)
 - A group of sages (Rsis)
 - An Indra (king of gods)
 - A scriptural tradition
- The 7th Manu is Vaivasvata Manu, said to rule our current age.
- Establishes a time framework for cosmic and historical events.
- 5. Vaṃśānucarita (वांिाुचररि)— Dynastic Histories: Detailed narratives of royal dynasties and their notable rulers.
 - Meaning: "Chronicles of dynasties"
 - o Historical and semi-mythological stories of royal families
 - Key dynasties include:
 - Sūrya-vaṃśa (Solar dynasty) includes Ikṣvāku, Daśaratha, Rāma
 - Candra-vamśa (Lunar dynasty) includes Yayāti, Pururavas, Kṛṣṇa
 - o Sometimes also thefuture kings are predicted
 - o To preserve historical memory
 - o Todemonstrate dharma through the actions of great (and failed) kings
 - o Reinforce moral, social, and political values

Together, These Five Teach:

- Cosmology (Sarga & Pratisarga)
- Genealogy & Theology (Vaṃśa)
- Cosmic Time & Order (Manvantara)
- History & Moral Narratives (Vaméanucarita)

They form a comprehensive world view that blends:

- Science (cosmology, time)
- Religion (rituals, deities)
- Ethics (dharma through stories)
- History (dynastic tales)

- ➤ What are the names of the 18 Mahāpurāṇa-s in Hindu tradition?
- ➤ What does the term "Purāṇa" mean, and what is its primary purpose?
- What are the five general characteristics (pañcalakṣaṇa) of a Mahāpurāṇa?
- ➤ How are the 18 Purāṇa-s classified based on the deity they primarily glorify?
- ➤ Why are Purāṇa-s considered important in the preservation of Indian culture and dharma?

Ancient Indian Philosophical Systems: Introductory information on Caturdasa Vidyasthana-s and Purana-s.

Introduction

Indian philosophical thought (called **Darśana**) developed over thousands of years and includes diverse streams — metaphysical, ethical, ritualistic, and devotional. These systems are broadly categorized under two umbrellas:

- Āstika (orthodox): Accept the authority of the Vedas (e.g., Nyāya, Vaiśeṣika, Sāṅkhya,
 Yoga, Mīmāṃsā, Vedānta)
- Nāstika (heterodox): Reject the authority of the Vedas (e.g., Buddhism, Jainism, Cārvāka)

To support the transmission and understanding of these systems, a traditional body of knowledge called the Caturdaśa Vidyāsthāna-s (the 14 branches of learning) was established.

Caturdaśa Vidyāsthāna-s (चिद्रविशवद्यास्थािाशि): "The Fourteen Abodes of Knowledge" in ancient India

These 14 disciplines formed the core curriculum of classical education in ancient India, especially for Brahmins, scholars, and priests.

The 14 Vidyāsthāna-s are:

- I. Four Veda-s (Veda Catustaya)
 - 1. **Rgveda** Hymns and praises to gods (Devas), oldest and foundational Veda
 - 2. **Yajurveda** Ritual formulas for performing yajña (sacrifices)
 - 3. **Sāmaveda** Melodic chants for rituals, often sung by priests
 - 4. **Atharvaveda** Contains spells, healing charms, and early philosophies

These are Sruti texts (revealed knowledge), forming the foundation of all Indian spiritual and philosophical systems.

II. Six Vedānga-s (Limbs of the Vedas)

These are auxiliary sciences required to study and understand the Vedas.

- 5. Śikṣā (Phonetics) Correct pronunciation, accent, and articulation of Vedic sounds
- Vyākaraņa (Grammar) Grammatical analysis; Pāṇini's Aṣṭādhyāyī is the main text
- 7. **Nirukta** (**Etymology**) Interpretation of difficult Vedic words
- 8. **Chandas (Prosody)** Study of poetic meters used in Vedic hymns

- 9. **Jyotişa (Astronomy & Astrology)** Calculations of time, planetary movements, for ritual timings
- 10. **Kalpa** (**Rituals**) Ritual manuals (like Gṛḥya Sūtra, Śrauta Sūtra), duties, sacrifices
- III. Four Additional Disciplines (Upānga-s / Philosophical Texts)

These are later compositions but essential for understanding Dharma, logic, and spiritual philosophy.

- 11. **Purāņa** Mythology, cosmology, genealogy, dharma narratives
- 12. Nyāya Logic and epistemology; system of reasoning and debate
- 13. Mīmāṃsā Interpretation of Vedic rituals; focus on Dharma (ritual action)
- 14. **Dharmaśāstra** Codes of law and conduct (e.g., Manusmṛti); moral-ethical guidelines

Purpose and Scope of the Caturdaśa Vidyāsthāna-s

Purpose	Description	
Spiritual Practice	Guides correct understanding and application of Vedic rituals and	
	ethics	
Linguistic Proficiency	Equips scholars to read and interpret the complex Vedic language	
Philosophical	Encourages logic, reasoning, metaphysics, and inquiry into truth	
Thinking	(satya)	
Cultural Preservation	Maintains and transmits traditions, stories, and national identity	

Introduction to Purāṇa-s (12th of the 14 Vidyāsthāna-s)

The Purāṇa-s are one of the richest literary and religious heritages of India. Their goal is to explain and popularize Vedic knowledge through stories, allegories, and symbolism.

Meaning of "Purāṇa": Derived from "purā api nava" – "Though ancient, still new"

- Cosmology: Creation, dissolution, cycles of time
- Mythology: Stories of gods like Viṣṇu, Śiva, Devī
- **Genealogy**: Dynasties of sages and kings
- Moral Teachings: Lessons through legends and parables
- **Devotional Paths**: Bhakti to different deities
- **Rituals and Practices**: Fasts, pilgrimages, festivals

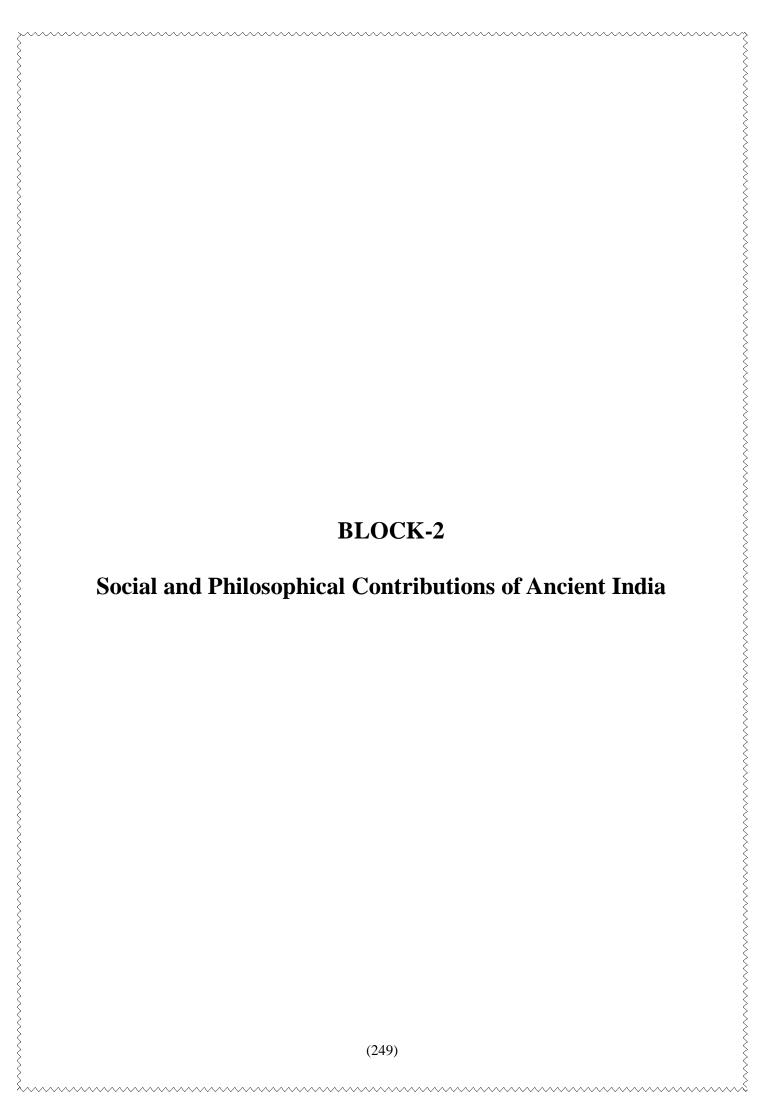
Types of Purāṇa-s:

- Mahāpurāṇa-s (18 major) e.g., Bhāgavata, Viṣṇu, Śiva, Skanda, Mārkaṇḍeya
- Upapurāṇa-s (minor texts) Additional texts with regional importance

Structure – Pañcalakṣaṇa (Five Characteristics of a Purāṇa):

- 1. **Sarga** Primary creation
- 2. **Pratisarga** Secondary creation
- 3. Vamśa Genealogies of gods and sages
- 4. **Manvantara** Cosmic time cycles
- 5. Vamśānucarita Dynastic histories

- ➤ What is the relationship between the Caturdaśa Vidyāsthāna-s and the Purāṇa-s? How do Purāṇa-s contribute to the transmission of Vedic and cultural knowledge to the common people?
- ➤ How do the Purāṇa-s present philosophical ideas in a narrative form? Can you identify any ethical or metaphysical themes commonly seen across them?
- ➤ The 18 Mahāpurāṇa-s cover a wide range of topics—from cosmology and dharma to genealogies and avatars. What does this diversity tell us about the purpose and scope of the Purānic tradition?
- ➤ Compare the way philosophy is expressed in Nyāya or Mīmāṃsā (from the Caturdaśa Vidyāsthāna-s) with the storytelling approach of the Purāṇa-s. How does each method shape the understanding of truth and dharma?
- Have you read or heard any stories from the Purāṇa-s (such as the Bhagavata Purāṇa or the Śiva Purāṇa)? What values or lessons did you take from them, and how might they apply to life today?



Learning Objectives:

Here are the learning objectives for this block:

- To understand the origin, structure, and contributions of the ancient Indian Gurukula system and significant centers of learning such as Nalanda, Takshashila, and others.
- To explore the concept of Purusarthas (Dharma, Artha, Kama, Moksha) and their role in guiding individual and societal life.
- To analyze the philosophical and etymological meanings of 'Dharma' through classical texts like the Mahabharata, Manusmriti, and Vaisesika Sutra.
- To examine the sacred and ritual practices such as Kamya, Nitya, Nisiddha, Naimittika, Prayascita, and Upasana in the context of social and spiritual life.
- To comprehend Artha as a Purusartha and its implications in both material and ethical dimensions.
- To explore the cultural unity of India through sacred geography like Tirthayatra,
 Saptapuri, Jyotirlingas, and festivals.
- To foster appreciation for the social, educational, and philosophical frameworks that contributed to the development of ancient Indian civilization.

Learning Outcomes:

- Learners will be able to identify and describe the key features and contributions of ancient Indian Gurukulas and educational centers.
- Learners will demonstrate a clear understanding of the four Purusarthas and their interrelated roles in personal and social ethics.
- Learners will be able to interpret classical references to Dharma and its applications in various Indian philosophical schools.
- Learners will gain insights into ritual classifications and their relevance in sustaining social order and spiritual discipline.
- Learners will be able to evaluate the philosophical depth of Artha beyond material acquisition.

- Learners will understand how sacred geography and pilgrimage traditions fostered national unity and cultural integration.
- Learners will develop a holistic view of ancient Indian society, appreciating its blend of education, philosophy, ethics, and spirituality.

Gurukula System: Introduction and contribution of ancient Indian gurukulas: Nalanda, Takshashila, Vikramashila, Valabhi, Odantapuri, Mithila, Kanchi, Nadiya, Pushpagiri, Nagarjunakonda, Sharadapitha (Kashmir), Ujjain, Jagaddala, Somapura.

Introduction

The Gurukula System was the traditional Indian education model in which students (**śiṣyas**) lived with their teacher (guru) in his residence (or ashrama) and learned through personal instruction.

Key Features of the Gurukula System

Feature	Description	
Holistic learning	Included Vedas, Vedāṅga-s, grammar, philosophy, medicine, mathematics, astronomy, arts, warfare, and ethics	
Residential system	Students lived at the guru's home, fostering discipline and close mentorship	
Guru–Śiṣya paramparā	Emphasis on oral tradition, memorization, and character development	
Free education	Often funded by the community or kings; no fees were charged	
Spiritual focus	Dharma, truth, and self-realization were considered ultimate goals	

Major Ancient Universities & Gurukulas

These mahāvihāras or śāstra centers attracted students from across the world — including China, Tibet, Sri Lanka, Korea, and Central Asia.

1. Nālandā (Bihar)

- Time Period: 5th century CE 12th century CE
- Famous for: Mahāyāna Buddhism, logic, grammar, medicine, mathematics
- Notable Scholars: Nāgārjuna, Dharmapāla, Xuanzang (Chinese pilgrim)

• Features:

- o 9 million manuscripts in its library (Dharma Gunj)
- o 10,000 students and 1,500 teachers
- Supported by Gupta emperors and later Pāla kings

2. Takṣaśilā (Pakistan)

- Time Period: ~6th century BCE onward
- Famous for: Medicine, politics (Arthaśāstra), military science, Vedas
- Notable Alumni: Cāṇakya (Kauṭilya), Jīvaka (Buddha's physician), Pāṇini (grammarian)
- Multidisciplinary: Philosophy, ayurveda, archery, astronomy

3. Vikramaśilā (Bihar)

- Time Period: 8th century CE 12th century CE
- Founded by: King Dharmapāla (Pāla dynasty)
- Specialty: Vajrayāna Buddhism, logic, metaphysics
- Notable Scholar: Atiśa Dīpańkara (Buddhist master who traveled to Tibet)

4. Valabhi (Gujarat)

- Time Period: 6th 12th centuries CE
- Known for: Jainism, secular education, polity, economics
- Highly respected alongside Nālandā by Chinese travelers like Xuanzang

5. Odantapurī (Bihar)

- Time Period: 8th century CE
- Founded by: King Gopāla (Pāla dynasty)
- Focus: Buddhist tantra, philosophy, meditation
- Considered a precursor to Vikramaśilā

6. Mithilā (Bihar)

- Ancient seat of: Nyāya philosophy and Tarka (logic)
- Later became famous for Nyāya-Vaiśeṣika studies and law (Dharmaśāstra)
- Famous figures: Udayanacharya, Gangesha Upādhyāya

7. Kanchipuram (Tamil Nadu)

- Known as: "The city of a thousand temples" and a major education center
- Focus: Advaita Vedānta, logic, grammar, Shaiva and Vaishnava texts
- Adi Śańkara studied and taught here
- Also famous for astronomy and mathematics

8. Nādiya / Navadvīpa (Bengal)

- Famous for: Nyāya school, Bhakti movement (Chaitanya Mahāprabhu)
- Renowned center for Sanskrit grammar and logic in medieval period
- Called the Oxford of Bengal during the 15th century

9. Puspagiri (Odisha)

- Less-known Mahāvihāra, rivaled Nālandā and Vikramaśilā
- Likely located near Lalitgiri, Ratnagiri, and Udayagiri (archaeological triad)
- Focus: Buddhism, medicine, and philosophy

10. Nāgārjunakoṇḍa (Andhra Pradesh)

- Buddhist center developed during the Ikṣvāku dynasty (~3rd century CE)
- Named after Nāgārjuna (philosopher of Madhyamaka school)
- Known for Buddhist art, stupas, and scholarly exchanges

11. Śāradāpītha (Kashmir)

- Ancient Sanskrit and Shaiva-Vedanta center in Kashmir
- Associated with: Goddess Śāradā (Sarasvatī)

- Said to be one of the four seats (Pīṭhas) established by Ādi Śaṅkara
- Attracted Buddhist and Hindu scholars alike

12. Ujjain (Madhya Pradesh)

- Famous for: Astronomy, astrology, and mathematics
- Home of Varāhamihira, one of the Navaratnas of Vikramāditya
- Leading center of JyotisaandSanskrit studies

13. Jagaddala (Bengal)

- Pāla dynasty institution known for Buddhist Tantric texts
- May have been connected with Tibetan Buddhism's emergence
- Destroyed during Turkish invasions in the 12th century

14. Somapura Mahāvihāra (Bangladesh)

- UNESCO World Heritage Site
- Massive campus: 21 acres, with a central shrine and monastic cells
- Center for Mahāyāna Buddhism, art, and international exchange

Global Influence and Legacy

- These centers attracted scholars from Tibet, China, Korea, Sri Lanka, Central Asia
- They preserved and transmitted knowledge inBuddhism, Hinduism, medicine, logic, arts
- Their libraries and manuscripts became sources for later universities and translations
- Many were destroyed during Islamic invasions (12th century CE), especially in Bihar and Bengal

Self-Assessment Questions:

What were the key features that distinguished the Gurukula system from modern education systems? How did the guru-śiṣya relationship influence the learning process?

- ➤ Compare the academic strengths and specializations of any two ancient Indian universities (e.g., Nālandā and Takṣaśilā). How did geography and patronage shape their focus areas?
- Many Gurukulas like Nālandā, Vikramaśilā, and Jagaddala were centers of Buddhist learning, while others like Mithilā and Kanchipuram were rooted in Hindu traditions. How did these institutions reflect the pluralism of Indian knowledge traditions?
- Why were ancient Indian universities considered global centers of learning? What does the presence of international scholars (like Xuanzang and students from Tibet or Sri Lanka) indicate about India's role in ancient intellectual exchange?
- ➤ What lessons can contemporary education systems learn from the Gurukula tradition, especially in terms of holistic development, moral education, and student—teacher interaction?

Purusartha and Dharma: Four Purusarthas: Dharma, Artha, Kama, Moksha -definitions and meaning; Etymology and interpretation of Dharma; References from Mahabharata, Manusmriti, Vaisesika Sutra.

Introduction

In Hindu philosophy, the **Purusharthas** represent the four fundamental aims of human life, guiding individuals toward a balanced and purposeful existence:

The term **Puruṣārtha** is derived from:

- **Puruşa** = person (spiritual being or soul)
- **Artha** = purpose, goal, meaning

These are four guiding principles that help a human live a balanced, ethical, and fulfilling life.

1. Dharma (धमव) – Righteousness, duty, moral law): Dharma is the ethical foundation of life, denoting duty, righteousness, andmoral conduct that sustains the order of the universe and society.

Etymology:

- From Sanskrit root "dhr" (4) to hold, to sustain, to uphold
- Dharma = that which sustains or upholds the world and cosmic order

Interpretations:

- Dharma is contextual: what is dharma for a student is different from that of a warrior or king.
- It includes individual duties, social responsibilities, and spiritual laws.

Scriptural References:

Mahābhārata (Shānti Parva):

"Dharma is that which sustains society. That which ensures the welfare of living beings is surely Dharma." (Mahābhārata 12.109.11)

Manusmrti:

"Vedaḥ akhilo dharmamūlam" – "The Veda is the root source of Dharma." (Manu Smṛti 2.6) Vaiśeṣika Sūtra (by Kaṇāda): "Yato abhyudaya-niḥśreyasa-siddhiḥ sa dharmaḥ" Meaning: "That which leads to both material prosperity (abhyudaya) and spiritual liberation (niḥśreyasa) is Dharma." (Vaiśeṣika Sūtra 1.1.2)

- 2. Artha (अथव) Wealth, prosperity, material success): Artha is the pursuit of livelihood, resources, and security necessary for a stable life. It includes wealth, career, political power, and economic progress.
 - Artha is not greed, but righteous earning to sustain oneself and serve others.
 - It must be pursued in alignment with Dharma.

Scripture:

- Arthaśāstra by Cāṇakya is the classic text on statecraft, economy, and Artha.
- Manusmrti emphasizes righteous means of earning and condemns unethical trade.
- 3. Kāma (**专刊**) Desire, pleasure, love): Kāma refers to the enjoyment of sensual and emotional pleasures, includingart, music, love, beauty, relationships, and aesthetic experiences.
 - It is a legitimate aim when guided by Dharma.
 - Includes emotional fulfillmentandhuman affection, not just physical desire.
 - Kāmasūtra by Vātsyāyana explores Kāma as a refined pursuit involving ethics and aesthetics.
- 4. Mokṣa (मोक्क) Liberation, self-realization): Mokṣa is the ultimate goal—freedom from the cycle of birth and death (saṃsāra) and realization of the true Self (ātman) as one with Brahman (Supreme Reality).
 - Liberation from ignorance (avidyā)
 - Release from attachment and suffering
 - Union with the divine or realization of truth

Scriptures:

- Upaniṣads: Core focus on Mokṣa through knowledge (jñāna) and meditation (dhyāna)
- Bhagavad Gītā: Karma Yoga and Bhakti Yoga as paths to liberation

Interdependence of the Four Puruṣārtha-s

Purușārtha	Meaning	Function
Dharma	Ethics & duty	Regulates Artha and Kāma
Artha	Wealth & resources	Supports Dharma and enables societal living
Kāma	Desires & joy	Gives emotional and creative satisfaction
Mokṣa	Liberation	Ultimate purpose; other three lead toward it

They are not isolated goals, but stages or aspects of a complete life.

Examples from Mahābhārata

- YudhisthirarepresentsDharma (always prioritizing righteousness)
- Arjuna wrestles with Dharma and Mokṣa in the Bhagavad Gītā
- Duryodhana seeks Artha and Kāma without Dharma → downfall
- Bhīşma, in his final teachings, explains Puruṣārtha balance in the Śānti Parva

Self-Assessment Questions:

- ➤ How would you define Dharma in your own words? Can you think of a situation in your life where Dharma (duty or ethics) guided your decision-making?
- ➤ Why is it important that Artha (wealth) and Kāma (pleasure) be pursued in alignment with Dharma? What are the potential consequences of seeking them without ethical considerations, as seen in characters like Duryodhana?
- ➤ Compare the definitions of Dharma from the Mahābhārata, Manusmṛti, and Vaiśeṣika Sūtra. How do these texts complement or differ in their interpretations of Dharma's role in human life?
- ➤ How do the four Puruṣārtha-s together create a holistic vision of human life? Why is Mokṣa considered the ultimate aim, and how do the other three contribute to its attainment?
- ➤ In the modern world, how can individuals balance all four Puruṣārtha-s—especially with the fast-paced pursuit of Artha and Kāma? What lessons from ancient Indian philosophy can help achieve this balance?

Society and Sacred Geography: Kamya, Nitya, Nisiddha, Naimittika, Prayascita, Upasana; Artha as Purushartha-meaning and derivation; Social outlook-Tirthayatra, festivals, Saptapuri, 12 Jyotirlingas, unity of India.

Introduction

In Hindu philosophy, rituals and sacred geography play a pivotal role in shaping spiritual practices and fostering cultural unity across India. In the Vedic tradition, actions (especially religious rituals) are classified into different types based on purpose and obligation.

- 1. Nitya (शित्य) Daily obligatory duties
 - These are compulsory rituals that must be performed regularly (usually daily).
 - Example: Sandhyāvandanam, Agnihotra, chanting the Gāyatrī mantra.
 - Not performing them may not incur *sin*, but results in *pratyavāya* (loss of merit).
- 2. Naimittika (**ैशमशिक**) Occasional duties
 - Performed on specific occasions or causes (*nimitta* = cause).
 - Example: Śrāddha rituals for ancestors, eclipses, or rites during Samskāras (like naming ceremonies, weddings).

- These help maintain dharma based on time-sensitive circumstances.
- 3. Kāmya (काम्प) Desire-driven rituals
 - Performed voluntarily to gain specific worldly or spiritual results ($k\bar{a}ma = desire$).
 - Examples: Performing *Putrakāmeṣṭi* yajña for begetting a son; *Lakṣmī Pūjā* for wealth.
 - Not obligatory; their absence does not result in demerit.
- 4. Nisiddha (शिशषद्ध) Forbidden actions
 - Actions prohibited by śāstra (scriptures).
 - Examples: Violence against innocents, theft, adultery.
 - Engaging in them leads to $p\bar{a}pa$ (sin), requiring purification.
- 5. Prāyaścitta (प्रायशि) Atonement or expiation
 - Rituals or acts performed to undo the effects of sinful karma.
 - Examples: Fastings, pilgrimages, specific mantras, and rituals as per *Dharmaśāstra*.
 - They restore *dharmic balance* in life.

- 6. Upāsanā (उपासा) Meditative worship
 - Spiritual practices focused on mental discipline, devotional worship, and concentration.
 - Associated with Bhakti Yoga, *Dhyāna*, *Japa*.
 - Example: Worship of personal deity (Iṣṭa-devatā), meditation on *Om*.

Artha as a Puruṣārtha: Meaning and Derivation

Artha is the pursuit of wealth, economic security, andmaterial prosperity, necessary for life's stability and support of dharmic living.

Etymology:

- Sanskrit root "arth" meaning "to seek", "to strive for", or "goal/object"
- Artha = That which is soughtoracquired, especially resources and success

Broader Interpretation:

- Includes earning wealth righteously, governance, politics, security, and diplomacy.
- Emphasized in texts like Arthaśāstra (by Kauṭilya), Manusmṛti, andDharmaśāstra-s.
- → Balance is key: Artha should be pursued within the framework of Dharma and not at the cost of others' wellbeing.

Sacred Geography and Social Outlook

Ancient India integrated geography, pilgrimage, and festivals into daily spiritual life, creating a pan-Indian sacred map.

Tīrthayātrā (**िीथवयात्रा**) — Pilgrimage

- A *Tīrtha* is a "ford" or "crossing place" between the material and divine worlds.
- Pilgrimages served to:
 - Attain punya (merit)
 - o Wash away sins
 - Unite people across regions
- Famous *Tīrthas*: Prayāga (Allahabad), Kāśī, Rāmeśvaram, Badrināth, Kedārnāth *Mahābhārata* and *Purāṇas* emphasize the power of tīrthas to purify and transform.

Festivals – Celebrations of cosmic and mythic events

- Encourage community participation, cultural continuity, and spiritual upliftment.
- Examples:
 - o Diwali: Return of Rāma to Ayodhyā
 - o Holi: Divine play of Krishna

- Kumbha Melā: Pilgrimage to sacred river confluences
- Festivals foster social bonding and transmission of values.

Sapta Puri (सप्तपुरी) – Seven sacred cities of liberation): These cities are considered mokṣa-dāyikāḥ — capable of granting liberation.

City Associated Figure

Ayodhyā Rāma

Mathurā Kṛṣṇa

Haridvāra Visnu, Šiva

Kāśī (Varanasi) Śiva

Kāñcī Śiva & Visnu

Avantikā (Ujjain) Śiva

Dvārakā Krsna

→ Pilgrimages to these cities were a spiritual journey and a national cultural connector. Dvādaśa Jyotirlinga-s (12 Jyotirlingas)

Sacred shrines of Śiva where he is worshipped as a *pillar of light (jyoti)*. These span across India, creating a spiritual network:

Jyotirlinga Location

Somnāth Gujarat

Mallikārjuna Andhra Pradesh

Mahākāleśvara Ujjain, MP

Omkāreśvara MP

Kedārnāth Uttarakhand

Bhīmāśankara Maharashtra

Viśvanāth (Kāśī) Varanasi, UP

Trimbakeśvara Nashik, MH

Vaidyanātha Jharkhand

Nageshvara Gujarat

Rāmeśvara Tamil Nadu

Ghuśmeśvara Maharashtra

→ These shrines spiritually link diverse regions, from the Himalayas to Rameswaram.

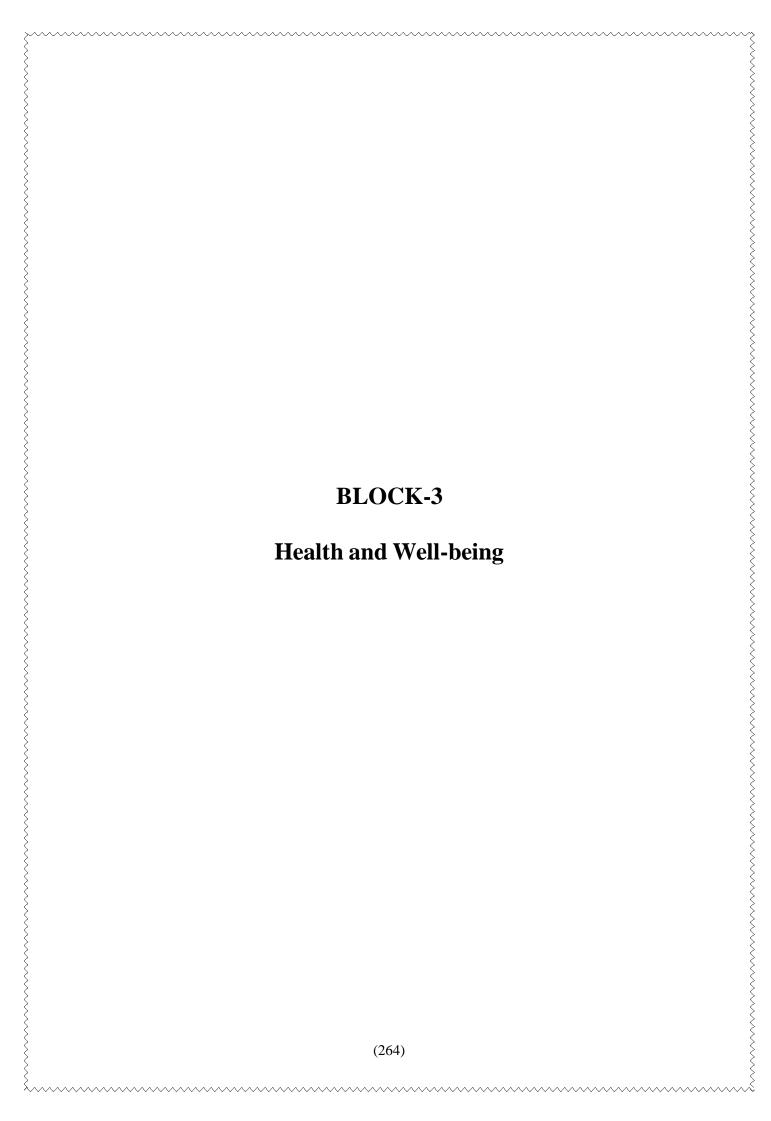
Unity of India through Sacred Geography

Integration of spiritual and cultural life:

- Shared ritual practices, scriptures, deities, and festivals
- Pilgrimages and pan-India tīrthas connected people from different regions
- Sanskrit as a unifying sacred language
- Reinforced the concept of Bhāratavarṣa as a single dhārmic civilization

Self-Assessment Questions:

- What are the classifications of Hindu rituals, and how do they differ in terms of obligation and purpose?
- > Define 'Artha' as one of the Purusharthas. How does it relate to the pursuit of wealth and material prosperity within Hindu philosophy?
- > Explain the concept of 'Tirthayatra' in Hinduism. How do pilgrimages to sacred sites like Prayag, Kashi, and Rameswaram contribute to spiritual and social unity?
- Identify the Sapta Puri (Seven Sacred Cities) in Hindu tradition. What significance do these cities hold in the context of liberation (moksha)?
- ➤ Discuss the importance of the Dvādaśa Jyotirlinga (12 Jyotirlingas) in Hinduism. How do these shrines create a spiritual network across India, enhancing the concept of national unity?



Learning Objectives

- Understand the scope and significance of folk and tribal medicine in health care.
- Identify the role of medicinal plants (approx. 8000 species) used in traditional healing.
- Explore home remedies, primary care, and practices like bone setting, traditional birth assistance, and poison healing in tribal health systems.
- Recognize the holistic approach of Ayurveda including Dosha, Dhatu, and Mala Siddhanta.
- Understand the concept of Svastha (health) and principles of Dinacarya (daily routine) and Ritucarya (seasonal routine) in maintaining well-being.
- Gain foundational knowledge of the Siddha system: historical evolution, key personalities, classical texts.
- Understand Siddha's core theories like *Tridosha*, *pulse diagnosis*, *Varma therapy*, and herbo-mineral preparations.

Learning Outcomes

- Describe the contributions of folk and tribal medicine in providing low-cost, accessible primary care.
- List common traditional practices and remedies used in tribal communities (e.g., herbal bone setting, poison treatment).
- Explain key Ayurvedic concepts like *Dosa*, *Dhatu*, *Mala*, and their role in maintaining balance and health.
- Demonstrate an understanding of Ayurvedic routines like *Dinacarya* and *Ritucarya* in supporting daily wellness.
- Identify major Siddha concepts including *Tridosha*, *Varna*, and herbo-mineral drugs and their usage in treatment.
- Discuss the historical development and philosophical foundations of the Siddha system.

Folk and Tribal Medicine: Scope and significance of folk and tribal medicine -8000 plants, home remedies, primary care, bone setting, traditional birth attendants, poison healers.

Introduction

Folk and tribal medicine refers to a diverse range of healing practices rooted in the cultural traditions, beliefs, and ecological knowledge of indigenous and rural communities. These systems have evolved over centuries through observation, experience, and transmission of knowledge from one generation to the next. Even today, they continue to play a vital role in the health and well-being of millions of people, particularly in remote and underserved regions.

Scope of Folk and Tribal Medicine

The scope of folk and tribal medicine is broad and multifaceted, encompassing a wide array of health practices, treatments, and knowledge systems:

1. Use of Medicinal Plants: One of the most significant features of tribal medicine is its deep reliance on medicinal plants. Indigenous communities are known to use over 8,000 different plant species for therapeutic purposes. These plants are selected based on their proven effectiveness in treating ailments ranging from minor cuts and fevers to chronic diseases. The knowledge of plant properties, methods of preparation (like decoctions, pastes, or infusions), and correct dosages is passed on orally within the community.

- 2. Home Remedies and Everyday Health Practices: Folk medicine includes a vast collection of home-based remedies that use readily available natural ingredients like herbs, spices, oils, and animal products. These remedies are typically used to address common health issues such as digestive problems, skin infections, wounds, respiratory disorders, and fever. Because they are easy to prepare and culturally familiar, these remedies are widely trusted and practiced.
- 3. Primary Health Care in Remote Areas: In many tribal regions, traditional healers serve as the primary healthcare providers. They act as physicians, pharmacists, and counselors combined. Without access to modern clinics or hospitals, communities rely heavily on these healers for medical advice, treatment, and preventive care. Their holistic approach often includes spiritual elements, as illness is sometimes viewed as a disruption of harmony between the body, mind, spirit, and environment.

- 4. Bone Setting: Traditional bone setters specialize in treating fractures, sprains, and dislocations. Using splints crafted from bamboo, herbs to reduce inflammation, and skilled manual techniques, they provide relief and promote healing without the use of modern imaging or surgical tools. In places with limited orthopedic facilities, these practitioners play an indispensable role.
- 5. Traditional Birth Attendants: Known as *dais* in many regions, traditional birth attendants help women during childbirth using skills gained through years of experience. They offer prenatal care, assist during labor, and provide postnatal support. These attendants often use herbal remedies to ease labor, reduce pain, and support recovery. In areas without hospitals or trained nurses, their presence ensures that women still receive care during delivery.
- 6. Treatment of Poisoning and Animal Bites: Certain healers within the community specialize in poison treatment, particularly for snakebites, scorpion stings, and insect bites—common hazards in forested and rural environments. These poison healers use antidotes derived from specific herbs, oils, and rituals believed to neutralize toxins. Their quick response is often the difference between life and death in remote areas.
- 7. Spiritual and Ritual Healing: Many folk healing systems incorporate rituals, chants, and spiritual practices. Illness is sometimes believed to be caused by supernatural forces, curses, or imbalances in nature. Shamans or spiritual healers perform ceremonies to restore harmony, often alongside physical treatments. This integrated approach is important in communities where health is seen as a balance of physical, mental, social, and spiritual well-being.

Significance of Folk and Tribal Medicine

- Accessibility and Affordability: Tribal medicine is easily accessible to people living
 in rural or economically challenged areas. The materials used are often locally
 sourced and inexpensive, making it a crucial part of primary health care for
 populations that may not afford or reach modern healthcare services.
- 2. **Cultural Relevance and Trust**: These practices are deeply embedded in local culture and traditions. Because they reflect community values and knowledge systems, people often feel more comfortable seeking help from a traditional healer than from unfamiliar or institutional healthcare providers.
- 3. **Ecological and Biodiversity Knowledge**: Tribal medicine is based on intimate knowledge of the local environment. It contributes to the preservation of biodiversity, as communities actively protect forests and ecosystems that supply medicinal plants.

This knowledge also supports conservation efforts and sustainable use of natural resources.

- 4. Complementary Role to Modern Medicine: Increasingly, there is a recognition of the value of traditional knowledge in complementing modern healthcare. Many pharmaceutical drugs have been developed from plants first used in folk remedies. Integrating the two systems can provide holistic, culturally sensitive, and effective care.
- 5. **Preservation of Indigenous Knowledge**: Documenting and protecting the oral traditions and medical knowledge of indigenous communities is important not only for health care but also for cultural preservation. In many regions, traditional healers are aging, and their knowledge is at risk of being lost unless it is passed on or recorded.
- 6. **Empowerment of Local Communities**: Supporting and validating traditional medicine systems can empower communities to take control of their health, promote self-reliance, and maintain their cultural identity in the face of modernization and globalization.

Self-Assessment Questions:

➤ What are some key features of folk and tribal medicine that distinguish it from modern healthcare systems?

- ➤ How do indigenous communities use medicinal plants, and why is this practice significant for both health care and biodiversity?
- ➤ In what ways do traditional healers serve as primary healthcare providers in remote areas? Discuss with examples like bone setting and poison healing.
- ➤ What are the main reasons for the continued significance of folk and tribal medicine in modern times?
- ➤ Why is it important to preserve and document the knowledge systems of traditional healers?

Ayurveda: Foundational concepts-Dosha-Dhatu-Mala Siddhanta; Health (Svastha), daily routine (Dinacharya), seasonal routine (Ritucharya).

Introduction

Ayurveda, often translated as the "Science of Life," is a traditional Indian system of medicine that emphasizes balance in body, mind, and spirit. Originating more than 3,000 years ago, it is one of the oldest holistic healing systems in the world. Ayurveda is based on the idea that health and well-being depend on a delicate balance between the individual's internal constitution and external environment.

1. Dosha -Dhatu-Mala Siddhanta (Theory of Body Elements)

At the core of Ayurvedic theory is the Dosha -Dhatu-Mala Siddhanta, which explains how the body functions and maintains health.

A. Dosha (Biological Energies)

Dosha (also spelled *Dosha*) refers to the three fundamental energies or forces that govern all physiological and psychological functions in the body. These are:

- **Vata** Composed of air and space (ether). It governs movement, including breathing, nerve impulses, and circulation.
- **Pitta** Composed of fire and water. It controls metabolism, digestion, and body temperature.
- **Kapha** Composed of earth and water. It provides structure, lubrication, and stability. Each person has a unique combination of these dosas, known as their Prakriti (constitutional type). When the dosas are balanced, the person is healthy. Imbalance leads to disease.

B. Dhatu (Body Tissues)

Dhatus are the seven basic tissues that support the body's structure and function:

- 1. **Rasa** (plasma/lymph) nourishes cells and tissues
- 2. **Rakta** (blood) carries life force and oxygen
- 3. **Mamsa** (muscle) provides physical strength and movement
- 4. **Meda** (fat) insulates and protects organs
- 5. **Asthi** (bone) gives shape and support
- 6. **Majja** (marrow and nervous tissue) fills bones and transmits signals
- 7. **Shukra/Artava** (reproductive tissue) responsible for reproduction

Proper formation and nourishment of these dhatus ensure bodily strength and vitality.

C. Mala (Waste Products)

Mala refers to the waste products that are eliminated from the body. These include:

- Mutra(urine)
- Purisha(feces)
- Sveda(sweat)

The proper elimination of mala is essential for maintaining internal cleanliness and health. Any blockage or disturbance in their removal can cause disease.

2. Svastha (Concept of Health)

In Ayurveda, Svastha does not simply mean the absence of disease. It represents a state of complete balance in all aspects of life. According to ancient Ayurvedic texts, a person is considered healthy when:

- The three doshas are in equilibrium
- The seven dhatus are functioning properly
- The malas are being expelled effectively
- The digestive fire (Agni) is working efficiently
- The mind, senses, and spirit are in a state of contentment and harmony

Thus, health in Ayurveda is holistic, integrating physical, mental, emotional, and spiritual well-being.

3. Dinacarya (Daily Routine)

Dinacarya is the Ayurvedic concept of maintaining daily routines to promote balance and prevent disease. It emphasizes syncing daily habits with the natural cycles of the day. A typical Dinacarya includes:

- Waking up before sunrise (Brahma Muhurta)
- Oral hygiene (tongue scraping, oil pulling)
- Elimination (clearing bowels and bladder)
- Exercise and yoga to stimulate circulation
- Abhyanga(self-oil massage) to nourish skin and nerves
- Bathing to cleanse the body
- Meditation and prayer to calm the mind
- Eatingmeals at regulartimes with proper food combinations
- Sleeping early, around 10 p.m., to align with natural rest cycles

Following Dinacarya helps maintain the rhythm of the body and prevent the accumulation of toxins.

4. Rtucarya (Seasonal Routine)

Rtucarya refers to adjusting lifestyle and habits according to seasonal changes to preserve health and prevent disease. Ayurveda divides the year into six seasons (Ritus), each influencing the dosas in specific ways:

- 1. **Vasanta** (**Spring**) Kapha increases; detoxification is recommended.
- 2. **Grishma** (Summer) Pitta aggravates; cooling foods and rest are encouraged.
- 3. **Varsha** (Monsoon) Vata rises; warm, light, and easily digestible food is preferred.
- 4. **Sharad** (Autumn) Pitta is dominant; detox and bitter foods are beneficial.
- 5. **Hemanta (Early Winter)** Vata decreases; heavy, nourishing food is needed.
- 6. **Shishira** (Late Winter) Kapha starts accumulating; immunity-boosting foods are ideal.

Rtucarya includes guidance on diet, clothing, activity levels, and sleep patterns appropriate to each season. By aligning with nature's rhythms, one can maintain internalbalance and avoid seasonal illnesses.

Self-Assessment Questions:

- Explain the Dosa-Dhatu-Mala Siddhanta in Ayurveda. How do these elements contribute to maintaining health?
- ➤ What is meant by Svastha in Ayurveda? How does it differ from the modern definition of health?
- ➤ Describe the components of Dinacarya and explain how following a daily routine contributes to overall health and disease prevention.
- ➤ What is Rtucarya and why is seasonal adjustment of lifestyle considered important in Ayurvedic practice?
- Match each dosa (Vata, Pitta, Kapha) with its dominant elements and primary functions in the body. How does their imbalance affect health?

Siddha System: History, personalities, texts; Concepts-Tridosa, pulse diagnosis, Varma treatment, herbo-mineral formulations; Concepts of health and disease; Preventive medicine, current status in India and globally.

Introduction

The Siddha system is one of the oldest medical traditions known to humanity. It is deeply rooted in South Indian culture, especially in Tamil Nadu, and is closely associated with Tamil language, literature, and spiritual philosophy. Siddha means "one who is accomplished," and the system is believed to have been developed by ancient sages, known as Siddhars, who attained spiritual and medicinal wisdom through deep meditation and practice.

History of the Siddha System

The origins of Siddha medicine date back over 5,000 years, making it one of the earliest traditional medicine systems. The system is said to have been taught by Lord Shiva to his consort Parvati, who then passed it to Nandi (the sacred bull), and finally to the Siddhars—a group of 18 enlightened sages. These Siddhars documented their knowledge in palm-leaf manuscripts written in classical Tamil.

Siddha medicine was practiced widely in ancient Tamilakam (Tamil Nadu and parts of Kerala, Andhra Pradesh, and Sri Lanka) and was well integrated into local healthcare traditions.

Important Personalities

- Agasthiyar (Agastya Muni) Considered the father of Siddha medicine. He
 authored several foundational texts and is believed to have compiled and systematized
 the knowledge of medicine, alchemy, yoga, and spirituality.
- 2. **Thirumoolar** Known for his contributions to yoga, medicine, and philosophy. He emphasized the integration of physical and spiritual health.
- 3. **Boghar**, **Karuvurar**, **Konganar**, and other Siddhars Each contributed unique insights into medicine, alchemy, and martial arts.

Classical Texts of Siddha Medicine

The Siddha literature is vast, consisting mainly of palm-leaf manuscripts written in Tamil. Some key texts include:

- **Agasthiyar Vaidhya Valladhi** A comprehensive treatise on diagnosis and treatment
- Theraiyar Yemaga Venba Focuses on diagnosis and pulse reading
- **Bogar 7000** Includes details on alchemy, yoga, and complex medical preparations
- Siddha Maruthuvanga Churukkam Covers basic principles and treatments

Core Concepts in Siddha Medicine

1. Tridosha Theory

Like Ayurveda, Siddha also emphasizes the **three dosas** that govern bodily functions:

- Vata (Vatham) Air and space; responsible for movement and nerve impulses
- Pitta (Pittam) Fire and water; governs digestion, metabolism, and heat
- **Kapha** (**Kabam**) Water and earth; provides structure, strength, and immunity

Health is a result of the balance of these three dosas. Disease occurs when this balance is disturbed due to lifestyle, diet, seasonal factors, or emotions.

2. Pulse Diagnosis (Naadi Sodhikkai)

Pulse diagnosis is a sophisticated technique used in Siddha to detect imbalances in dosas and understand the functioning of internal organs. A skilled practitioner uses three fingers on the radial artery to feel three types of pulses—each corresponding to a dosa. It is considered a non-invasive and highly personalized diagnostic tool.

3. Varma Therapy

Varma (or Varmam) refers to vital energy points in the body, similar to acupressure or marma points in Ayurveda. There are said to be 108 key varma points, and injury or blockages in these areas can cause pain or disease. Varma treatment involves gentle manipulation, massage, or pressure on these points to restore energy flow and treat conditions like paralysis, sprains, and nervous disorders. It's also integral to martial arts like Silambam.

4. Herbo-Mineral Formulations

Siddha medicine uses a combination of:

- **Herbal products** leaves, roots, barks, and resins
- Minerals and metals such as mercury, sulphur, gold, and iron
- **Animal products** like milk, bones, and honey

These ingredients undergo complex purification and calcination processes to reduce toxicity and enhance therapeutic value. Examples include:

- Parpam (ash-based preparations)
- Chendooram (reddish powders)
- Kattu and Mezhugu (pills and waxes)

These formulations are used for chronic and difficult-to-treat conditions such as arthritis, skin diseases, and respiratory disorders.

Concepts of Health and Disease in Siddha

Health in Siddha is defined as a balanced state of dosas, tissues (Udal Thathukkal), waste elimination (Malangal), mental calmness, and spiritual clarity.

Disease occurs when there is:

- Imbalance in dosas
- Disturbed Agni (digestive fire)
- Blocked nadis (energy channels)
- Poor elimination of waste products
- Weakness in the saaram (essence of nutrition and vitality)

Diagnosis is holistic, involving physical examination, questioning, pulse reading, and observing urine, tongue, and eyes.

Preventive Medicine in Siddha

Siddha emphasizes prevention over cure, using daily routines, seasonal practices, diet regulations, and lifestyle modifications. Some key practices include:

- **Kayakalpa** A rejuvenation therapy aimed at delaying aging and promotinglongevity
- Moderation in eating, sleeping, and sexual activity
- **Seasonal detoxification** and immunity-boosting herbs
- Yoga and meditation to purify the mind and enhance spiritual growth

Current Status in India and Globally

In India

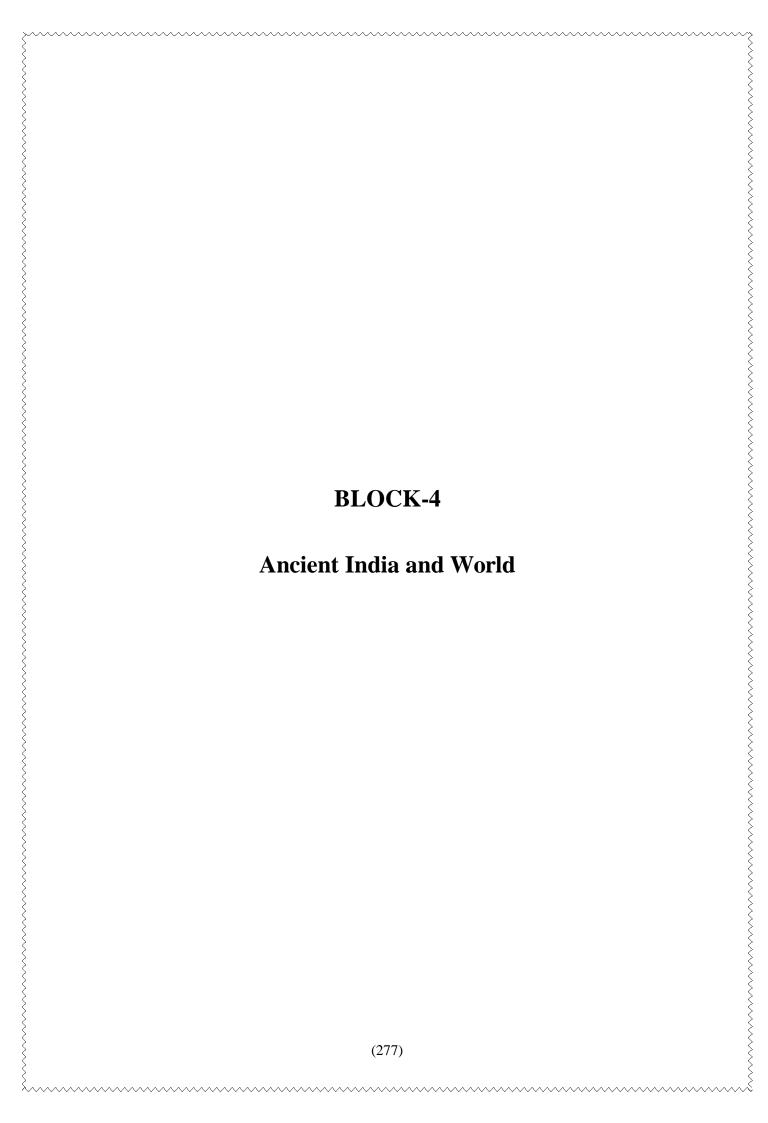
- Siddha is officially recognized by the Ministry of AYUSH (Ayurveda, Yoga & Naturopathy, Unani, Siddha, and Homeopathy)
- It is taught in medical colleges, with degrees like BSMS (Bachelor of Siddha Medicine and Surgery)
- Government and private Siddha hospitals operate in Tamil Nadu and other southern states
- Research institutions like Central Council for Research in Siddha (CCRS) promote evidence-based studies

Globally

- Siddha is gaining interest among researchers and practitioners of integrative and alternative medicine
- There is ongoing research in herbo-mineral pharmacology, cancer care, and chronic disease management
- Tamil diaspora communities in countries like Sri Lanka, Malaysia, Singapore, and the UK practice and preserve Siddha traditions
- The use of Siddha-based products is growing in wellness markets (herbal tonics, skincare, and detox solutions).

Self-Assessment Questions:

- ➤ Describe the historical origin of the Siddha system. Who were the Siddhars, and what was their contribution to medicine and spiritual practices?
- ➤ What is the Tridosa theory in Siddha medicine, and how is it used to understand health and disease?
- Explain the role of pulse diagnosis (Naadi Sodhikkai) and Varma therapy in Sidha. How do these diagnostic and treatment methods reflect the system's holistic approach?
- ➤ What are herbo-mineral formulations in Siddha medicine, and what precautions are taken in their preparation and use?
- ➤ Discuss the current status of the Siddha system in India and internationally. How is Siddha being integrated into modern healthcare and wellness?



Learning Objectives:

Here are the learning objectives for this block:

- To explore contributions of major Indian yogic thinkers.
- To understand how they influenced Western spirituality.
- To examine yoga's impact on Western art and film.
- To study the effect of yoga on Western literature.
- To analyze East-West cultural and spiritual exchange.
- To identify adaptations of yoga in the West.
- To encourage critical thinking on cultural integration.
- To assess yoga's global role in cultural development.

Learning Outcomes:

Here are the learning outcomes for this block:

- Identify key Indian yogic philosophers and their impact.
- Summarize teachings of Vivekananda, Yogananda, and others.
- Discuss yoga's influence on Western artistic forms.
- Analyze yogic themes in Western literary works.
- Compare Eastern and Western spiritual ideas.
- Recognize how yoga evolved in Western contexts.
- Apply yogic insights to cultural and literary studies.

Influential Yogic Thinkers:Impact of Indian yoga philosophers on the West-Swami Vivekananda, Paramahansa Yogananda, Sri Aurobindo, Maharishi Mahesh Yogi, Acharya Rajneesh, J. Krishnamurti, Swami Sivananda, BKS Iyengar, Sri Krishnamachari.

Introduction

The philosophical and spiritual traditions of India have deeply influenced the global understanding of yoga, especially in the West. A number of visionary yogis and philosophers from India played a vital role in interpreting and sharing ancient yogic wisdom with the world, particularly during the 19th and 20th centuries. These thinkers not only promoted the physical aspects of yoga but also emphasized its ethical, spiritual, and psychological dimensions.

Let's explore some of the most prominent figures who contributed significantly to the global recognition of Indian yoga:

Swami Vivekananda (1863–1902)

Swami Vivekananda was a pioneering figure who introduced Indian philosophy and yoga to the West during his famous speech at the Parliament of the World's Religions in Chicago in 1893. A disciple of Ramakrishna Paramahamsa, he emphasized Raja Yoga (the path of meditation) and Vedanta philosophy. His teachings focused on the unity of all religions, self-realization, and service to humanity. Through his speeches and writings, he ignited global interest in spiritual India and laid the foundation for cross-cultural dialogue between East and West.

Paramahansa Yogananda (1893–1952)

Author of the spiritual classic "Autobiography of a Yogi", Paramahansa Yogananda was one of the earliest Indian spiritual leaders to settle in the United States. He established the Self-Realization Fellowship (SRF) to spread the practice of Kriya Yoga, a powerful method of spiritual awakening through breath control and meditation. His life and teachings emphasized harmony between science and spirituality, and he played a key role in popularizing meditation and inner transformation among Western audiences.

Sri Aurobindo (1872–1950)

Sri Aurobindo was a freedom fighter turned yogi and philosopher who developed the concept of Integral Yoga—a synthesis of physical, mental, and spiritual disciplines aimed at transforming human consciousness. His vision went beyond personal liberation, aiming for the evolution of a divine life on Earth. His ideas found a following in the West through his

extensive writings and the work of his spiritual collaborator, The Mother (Mirra Alfassa), who helped establish the experimental township of Auroville.

Maharishi Mahesh Yogi (1918–2008)

Known for introducing Transcendental Meditation (TM) to the Western world, Maharishi Mahesh Yogi attracted global attention, especially in the 1960s, when celebrities like The Beatles and Mia Farrow became his followers. TM became widely popular for its stress-reducing and mental clarity benefits, especially in Western scientific and corporate circles. Maharishi's approach made meditation more accessible and secular, leading to its widespread adoption across schools, businesses, and health centers worldwide.

Acharya Rajneesh / Osho (1931–1990)

Osho, originally known as Rajneesh, was a charismatic spiritual teacher who emphasized individual freedom, meditation, and living life with awareness. He challenged traditional religious structures and introduced dynamic meditation techniques that involved active physical movement, catharsis, and silence. Though controversial, his teachings on love, consciousness, and inner transformation gained a massive global following. His ashram in Pune and the international Osho communes attracted seekers from around the world.

Jiddu Krishnamurti (1895–1986)

Krishnamurti was a profound philosopher and spiritual teacher who rejected all organized religion and claimed that truth is a pathless land. Although initially groomed by the Theosophical Society as a world teacher, he later renounced that role. He encouraged self-inquiry, observation without judgment, and psychological freedom, influencing intellectuals, educators, and psychologists in the West. While he did not teach traditional yoga postures, his insights into the human mind deeply influenced modern spiritual discourse.

Swami Sivananda (1887–1963)

A medical doctor turned monk, Swami Sivananda founded the Divine Life Society and inspired countless disciples to carry his message around the world. He advocated the path of Synthesis Yoga, which combines Karma (action), Bhakti (devotion), Jnana (knowledge), and Raja (meditation). His practical guidance on health, morality, and meditation made him one of the most respected figures in spiritual education. His writings, such as "Bliss Divine" and "Practice of Yoga", have been widely translated and studied globally.

B.K.S. Iyengar (1918–2014)

B.K.S. Iyengar revolutionized the physical aspect of yoga in the West through his method of Iyengar Yoga, which emphasizes precision, alignment, and use of props to make yoga accessible to everyone. His book "Light on Yoga" became a seminal text for yoga

practitioners around the world. Iyengar's method helped bridge the gap between physical health and spiritual discipline, and he trained thousands of yoga teachers across continents.

T. Krishnamacharya (1888–1989)

Often referred to as the father of modern yoga, Krishnamacharya revived interest in Hatha Yoga and trained some of the most influential teachers of the 20th century, including B.K.S. Iyengar, Pattabhi Jois (Ashtanga Yoga), and his own son T.K.V. Desikachar. He believed in adapting yoga to the needs of the individual, a concept now known as Viniyoga. His legacy lives on in various modern yoga traditions practiced worldwide.

Global Significance

These Indian thinkers and yogis played distinct but complementary roles in shaping how the world understands and practices yoga today. Whether through meditation, physical postures, or philosophy, they:

- Broke cultural and geographic barriers
- Reinterpreted ancient wisdom in ways that resonated with modern seekers
- Established institutions and schools to ensure yoga's global continuity
- Inspired millions toward inner peace, health, and self-awareness

Self-Assessment Questions:

- ➤ In what ways did Swami Vivekananda introduce Indian philosophy and yoga to Western audiences, and what was the significance of his 1893 speech at the Parliament of the World's Religions?
- ➤ How did Paramahansa Yogananda's teachings and his book "Autobiography of a Yogi" influence the perception and practice of yoga in the West?
- ➤ What is Integral Yoga as conceptualized by Sri Aurobindo, and how did it differ from traditional yoga practices in its approach to human consciousness?
- > Describe the global impact of Maharishi Mahesh Yogi's introduction of Transcendental Meditation (TM) and its reception among Western audiences.
- > How did B.K.S. Iyengar's approach to yoga, particularly through his emphasis on alignment and use of props, transform the practice and accessibility of yoga internationally?

Influence on Western Culture and Arts: Influence of yoga on Western art, culture, and film from the 18th century.

Introduction

The philosophy and practice of yoga, rooted in ancient Indian tradition, began to influence Western culture, art, and media as early as the 18th century, growing gradually into a global movement by the 20th and 21st centuries. Yoga's journey to the West wasn't just limited to physical exercises—it carried with it deep spiritual, artistic, and philosophical elements that reshaped creative expressions and cultural attitudes across Europe and America.

Initial Encounters in the 18th and 19th Centuries

During the Enlightenment and Romantic periods, Western intellectuals and artists began engaging with Indian spiritual texts, such as the Bhagavad Gita and Upanishads, many of which introduced concepts like meditation, self-realization, detachment, and the unity of all beings. These ideas resonated with writers and thinkers seeking alternatives to rigid religious structures and industrial materialism.

• German philosopherslikeSchopenhauerandHegel expressed admiration for Indian metaphysical ideas.

- Poets and transcendentalists such as Ralph Waldo Emerson and Henry David Thoreau incorporated yoga philosophy and Vedantic thought into their literary works.
- Thoreau even practiced meditative solitude, inspired by Indian yogic ideals.

Yoga's Artistic Influence in the 20th Century

In the early 1900s, as yoga was increasingly introduced in the West through spiritual teachers like Swami Vivekananda, Paramahansa Yogananda, and Krishnamacharya's disciples, it began to influence not only thought but also visual and performance arts.

Visual Arts

Artists started exploring spiritual symbolism, subtle body energy systems (chakras, nadis), and yogic postures (asanas) in their work. This was especially visible in:

- Abstract and surrealist movements, where inner experience and altered states (influenced by yogic meditation) were depicted.
- Spiritual abstractionists like Hilma af Klint and Wassily Kandinsky, whose art was informed by theosophy and Eastern spiritual ideas.
- Contemporary artists began using yoga as a metaphor for balance, transformation, and mind-body unity.

Theatre and Dance

- Western modern dance pioneers like Ruth St. Denis and Isadora Duncan drew inspiration from Indian dance and yoga-like movement to explore spiritual storytelling and inner expression through the body.
- Yoga-inspired movement became foundational in modern somatic practices, which emphasize mind-body awareness and were integrated into theater and dance training.

Influence on Film and Media

From the mid-20th century onwards, especially in the 1960s and 70s, yoga began to feature in Hollywood films, documentaries, and music videos, reflecting the countercultural movement's embrace of Eastern spirituality.

- Films such as "The Razor's Edge" (1946 and 1984) showcased Western characters journeying to India to seek spiritual awakening.
- Documentaries on yoga, gurus, and Indian philosophy—like those featuring Yogananda or Maharishi Mahesh Yogi—became widely watched, especially during the rise of Transcendental Meditation in the West.
- Popular musicians like The Beatles, who studied under Maharishi Mahesh Yogi,
 helped mainstream yoga and meditation in Western pop culture.

In recent decades, yoga has featured more prominently in:

- Wellness documentaries
- Hollywood celebrity culture (e.g., actors promoting yoga for mental and physical well-being)
- Animated and sci-fi films that explore consciousness, inner power, and mind-body integration, often inspired by Eastern thought

Impact on Music

Yoga philosophy and meditation practices have significantly influenced Western music, especially in the New Age, ambient, and psychedelic genres.

- Artists like George Harrison infused their music with Indian instruments (sitar, tabla) and themes like karma, rebirth, and enlightenment.
- Chanting and mantra music, traditionally part of yogic practice, have become popular in the West through artists like Deva Premal, Krishna Das, and others.

Cultural and Lifestyle Shifts

Beyond formal art, yoga transformed everyday culture in the West:

- Fashion: The rise of yoga pants and athletic wear ("athleisure") as a global trend.
- Interior design: Use of minimalist, meditative spaces inspired by yogic aesthetics.

 Self-help and wellness literature: Infused with yogic principles such as mindfulness, breathwork, and emotional balance.

Yoga also reshaped Western ideas around:

- Health and fitness, emphasizing holistic wellness
- Spirituality, promoting inner experience over dogma
- Work-life balance, popularizing mindfulness in the workplace

Self-Assessment Questions:

- ➤ What role did 19th-century Transcendentalist writers like Ralph Waldo Emerson and Henry David Thoreau play in introducing Indian philosophical concepts, such as yoga and Vedanta, to Western audiences?
- ➤ How did early 20th-century Western artists and performers, such as Hilma af Klint, Wassily Kandinsky, Ruth St. Denis, and Isadora Duncan, incorporate elements of yoga and Indian spirituality into their creative works?
- In what ways did Hollywood films like "The Razor's Edge" (1946 and 1984) reflect Western characters' quests for spiritual enlightenment through the practice of yoga?
- ➤ How did the 1960s and 1970s countercultural movement contribute to the popularization of yoga in Western music, and which prominent musicians were instrumental in this trend?
- ➤ Discuss the impact of yoga on Western lifestyle and culture, particularly in areas such as fashion, interior design, and wellness literature, and how these adaptations differ from traditional yogic practices.

Influence on Western Literature: Impact of Indian philosophy and yoga on Western literature.

Introduction

The ideas of Indian philosophy and yoga have had a significant and lasting impact on Western literature, especially from the 19th century onward. Writers, poets, and philosophers from Europe and America were deeply influenced by concepts such as karma, dharma, reincarnation, non-attachment, meditation, self-realization, and unity of existence, which form the core of Indian thought. These ideas helped Western authors explore inner consciousness, the nature of the self, and spiritual liberation in ways that were previously uncommon in Western traditions.

Early Interest and Introduction to Indian Thought

The early introduction of Indian philosophy to the West occurred during the Enlightenment and Romantic eras, when translations of Indian scriptures such as the Bhagavad Gita, Upanishads, and Yoga Sutras became available in European languages. These texts provided new spiritual perspectives that were deeply appealing to Western thinkers who were becoming disillusioned with materialism and institutional religion.

• The Bhagavad Gita, in particular, became a source of inspiration for understanding moral duty, selflessness, and devotion.

• The Upanishads intrigued Western writers with their profound questions about the soul, the cosmos, and the nature of reality.

Transcendentalist Movement in America

One of the most profound examples of yoga's impact on Western literature can be seen in the Transcendentalist movement of the 19th century, led by Ralph Waldo Emerson and Henry David Thoreau.

- Emerson often referenced the Vedanta philosophy, praising the unity of all things, divine presence in nature, and self-reliant spirituality.
- Thoreau, during his time at Walden Pond, practiced solitude and reflection—principles very similar to yogic meditation. He read the Bhagavad Gita regularly and called it "stupendous and cosmogonal," showing its deep influence on his worldview.

Their works helped introduce Indian philosophical ideas to the American literary imagination, blending Eastern wisdom with Western individualism.

Modernist Writers and Indian Influence

In the 20th century, the spread of yoga and Indian spirituality continued to shape the themes and structure of modern Western literature.

T.S. Eliot

- In his famous poem "The Waste Land", Eliot draws from the Brihadaranyaka Upanishad and uses the Sanskrit words "Datta, Dayadhvam, Damyata" to convey themes of giving, compassion, and self-control.
- These elements reflect the search for spiritual renewal in a world troubled by war and disillusionment.

Aldous Huxley

- Known for "Brave New World", Huxley was also a serious student of Indian philosophy.
- In "The Perennial Philosophy", he explored the universal truths shared across spiritual traditions, especially those found in Vedanta and mystic yoga.
- His literary works combined Western rationalism with Eastern mystical insight,
 offering a balanced view of science and spirituality.

Christopher Isherwood

• A close disciple of Swami Prabhavananda, Isherwood helped translate and interpret key Indian texts like the Bhagavad Gita for Western readers.

• In novels like "My Guru and His Disciple", he reflects on his own spiritual journey through yogic practice and Indian philosophy, blending memoir with literary expression.

Key Themes Introduced into Western Literature by Indian Philosophy

- The Self as Divine The idea that the individual soul (Atman) is one with the Universal Spirit (Brahman) transformed how characters were portrayed in Western literature.
- 2. Detachment and Non-Attachment The yogic value of performing action without craving results became a literary motif for noble, introspective characters.
- 3. Karma and Rebirth These concepts gave new narrative possibilities around fate, justice, and character transformation.
- 4. Mindfulness and Stillness Yogic meditative ideals influenced stream-of-consciousness techniques and inner monologues.
- 5. Spiritual Journey Many Western novels began to explore self-discovery and enlightenment, reflecting yogic paths like Jnana Yoga (knowledge) or Bhakti Yoga (devotion).

Contemporary Literature and Yoga's Continuing Influence

In recent decades, especially with the rise of the global yoga movement, Western authors continue to write novels, memoirs, and poetry exploring:

- Yoga as a path to healing and wholeness
- India as a spiritual destination (e.g., Elizabeth Gilbert's *Eat, Pray, Love*)
- Blending Eastern and Western spiritual practices
- Personal transformation through meditation and awareness

Self-Assessment Questions:

- ➤ How did the translation of Indian texts like the Bhagavad Gita and the Upanishads in the 19th century impact Western literary thought?
- ➤ In what ways did the Transcendentalist movement, particularly through figures like Ralph Waldo Emerson and Henry David Thoreau, incorporate elements of Indian philosophy and yoga into their literary works?
- Can you identify specific themes introduced by Indian philosophy, such as karma, dharma, and non-attachment, and discuss their representation in Western literature?
- ➤ How did 20th-century writers like T.S. Eliot and Aldous Huxley integrate concepts from Indian philosophy and yoga into their literary works?
- Discuss the role of Swami Vivekananda in introducing Indian philosophical concepts to Western audiences and the subsequent influence on Western literature.

SEMESTER-III SUBJECT NAME-PRACTICAL-I (DISEASE SPECIFIC PATHOLOGY) COURSE CODE- (MSY-CT-307)

Course Objectives:

The objectives of this course are

- 1. Demonstrate various laboratory experiments with accuracy.
- 2. Recognize normal and abnormal values of laboratory parameters.
- 3. Develop skills in interpreting laboratory results effectively.

Course Outcomes:

By the end of the course, learners will be able to:

- Perform blood group detection, hemoglobin estimation, and enumeration of RBC and WBC.
- 2. Demonstrate pathological tests related to anemia and other tests as mentioned above.

UNIT 1: Hematology –I

Blood groups (ABO system); Estimation of hemoglobin; Enumeration of RBCs (RBC count);

Total leucocyte count (Total count);

UNIT 2: Hematology-II

Differential leucocyte count (DC); Peripheral smear staining and reporting; Absolute eosinophil count

UNIT 3: Anemia-I

Anemia: Hemogramsin anemia, Iron deficiency anemia, Macrocytic anemia, Microcytic anemia, Hemolytic anemia

UNIT 4: Demonstration

All candidates are expected to demonstrate the Unit-I experiments and explain the same in the practical records.

REFERENCE:

Practical Manual by Harsh Mohan

Medical Laboratory Technology-Ramnik Sood

SEMESTER-III SUBJECT NAME-PRACTICAL-I (EVIDENCE BASED YOGA THERAPY) COURSE CODE- (MSY-CT-308)

Course Objectives:

Upon successful completion of these practical, students will be able to:

- 1. Demonstrate yoga practices specific to particular ailments.
- 2. Explain the principles and procedures of each yogic practice.

Course Outcomes:

This course aims to empower learners with the ability to:

- 1. Prescribe and implement an integral yoga therapy protocol for the prevention and management of anaemia, musculoskeletal disorders, and gastrointestinal (GIT) diseases.
- 2. Prepare detailed case studies of five different patients with diseases related to the musculoskeletal and GIT systems.